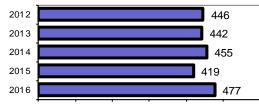
Agency 2016 Crime Report

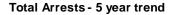
Rexburg Police Department

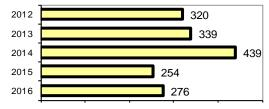
Population: 28,112 County: Madison

Offenses Arrests Group "A" Offenses # Reported # Cleared Adult Juvenile Murder **Offense Overview** Negligent Manslaughter Rape Offense total • % change from 2015 13.8 Robbery Aggravated Assault • # of cleared offenses Percent cleared 54.5 Burglary Larceny • Group "A" Crime Rate Motor Vehicle Theft per 100,000 population 1696.8 Arson Simple Assault Summary based reporting Intimidation crime rate per 100,000 Bribery Counterfeiting/Forgery population is calculated for other state crime Vandalism comparisons only. 697.2 Drug/Narcotics Drug Equipment Embezzlement Extortion/Blackmail **Arrest Overview** Fraud · Arrest total Gambling • % change from 2015 8.7 Kidnapping Adult arrest total Pornography • Juvenile arrest total Prostitution Sodomy · Arrest Rate per Sexual Assault w/Object 100,000 population 981.8 Fondling Incest Statutory Rape Stolen Property Weapon Law Violation Total Group "A"

Total Offenses - 5 year trend







Agency/County Information

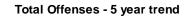
	Arrests		
Group "B" Arrests	Adult Juvenile		
Bad Checks	0	0	
Curfew/Vagrancy	0	0	
Disorderly Conduct	0	0	
DUI	22	0	
Drunkenness	0	0	
Family Offense-nonviolent	0	0	
Liquor Law Violation	6	0	
Peeping Tom	0	0	
Runaways	0	1	
Trespass	11	0	
All Other Offenses	21	3	
Total Group "B"	60	4	

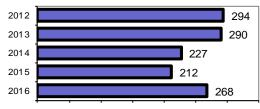
Agency 2016 Crime Report

Madison County Sheriff

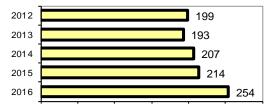
Population: 10,539 County: Madison

			Offenses		Arrests	
		Group "A" Offenses	# Reported	# Cleared	Adult	Juvenile
		Murder	0	0	0	0
Offense Overview		Negligent Manslaughter	0	0	0	0
 Offense total 	268	Rape	7	6	1	0
 % change from 2015 	26.4	Robbery	0	0	0	0
 # of cleared offenses 	182	Aggravated Assault	6	5	4	0
 Percent cleared 	67.9	Burglary	22	12	3	1
		Larceny	43	18	5	1
 Group "A" Crime Rate 		Motor Vehicle Theft	6	4	2	1
per 100,000 population	2542.9	Arson	1	1	0	0
		Simple Assault	16	13	10	0
 Summary based reporting 	g	Intimidation	9	6	1	0
crime rate per 100,000		Bribery	0	0	0	0
population is calculated		Counterfeiting/Forgery	0	0	0	0
for other state crime		Vandalism	24	9	0	0
comparisons only.	806.5	Drug/Narcotics	57	50	45	5
		Drug Equipment	48	42	6	2
		Embezzlement	0	0	0	0
		Extortion/Blackmail	0	0	0	0
Arrest Overview		Fraud	11	0	0	0
 Arrest total 	254	Gambling	0	0	0	0
 % change from 2015 	18.7	Kidnapping	0	0	0	0
 Adult arrest total 	241	Pornography	2	2	1	0
 Juvenile arrest total 	13	Prostitution	0	0	0	0
		Sodomy	2	2	1	0
 Arrest Rate per 		Sexual Assault w/Object	1	1	1	0
100,000 population	2410.1	Fondling	6	6	2	0
		Incest	0	0	0	0
		Statutory Rape	0	0	0	0
		Stolen Property	3	2	1	0
		Weapon Law Violation	4	3	0	0
		Total Group "A"	268	182	83	10





Total Arrests - 5 year trend



Agency/County Information

	Arrests		
Group "B" Arrests	Adult Juvenile		
Bad Checks	0	0	
Curfew/Vagrancy	0	0	
Disorderly Conduct	2	0	
DUI	33	2	
Drunkenness	0	0	
Family Offense-nonviolent	2	0	
Liquor Law Violation	8	1	
Peeping Tom	0	0	
Runaways	0	0	
Trespass	3	0	
All Other Offenses	110	0	
Total Group "B"	158	3	

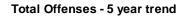
Agency 2016 Crime Report

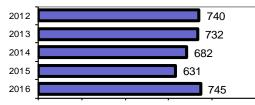
Madison County Total

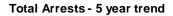
Population:	3
Countr	N /-

	Popul	ation:	38,651
	County:		Madison
ancoc			Arrocte

			Offe	nses	Arre	ests
		Group "A" Offenses	# Reported	# Cleared	Adult	Juvenile
		Murder	0	0	0	0
Offense Overview		Negligent Manslaughter	0	0	0	0
 Offense total 	745	Rape	10	9	1	0
 % change from 2015 	18.1	Robbery	0	0	0	0
 # of cleared offenses 	442	Aggravated Assault	12	10	9	0
 Percent cleared 	59.3	Burglary	47	27	22	2
		Larceny	199	76	52	16
 Group "A" Crime Rate 		Motor Vehicle Theft	12	8	2	1
per 100,000 population	1927.5	Arson	1	1	0	0
		Simple Assault	52	38	29	1
 Summary based reporting 	g	Intimidation	9	6	1	0
crime rate per 100,000		Bribery	0	0	0	0
population is calculated		Counterfeiting/Forgery	0	0	0	0
for other state crime		Vandalism	76	17	5	0
comparisons only.	727.0	Drug/Narcotics	118	109	106	11
		Drug Equipment	109	102	24	3
		Embezzlement	5	4	0	0
		Extortion/Blackmail	0	0	0	0
Arrest Overview		Fraud	62	6	2	0
 Arrest total 	530	Gambling	0	0	0	0
 % change from 2015 	13.2	Kidnapping	0	0	0	0
 Adult arrest total 	488	Pornography	2	2	1	0
 Juvenile arrest total 	42	Prostitution	1	1	1	0
		Sodomy	2	2	1	0
 Arrest Rate per 		Sexual Assault w/Object	1	1	1	0
100,000 population	1371.2	Fondling	7	7	2	1
		Incest	0	0	0	0
		Statutory Rape	0	0	0	0
		Stolen Property	14	12	11	0
		Weapon Law Violation	6	4	0	0
		Total Group "A"	745	442	270	35









Agency/County Information

	Arrests		
Group "B" Arrests	Adult Juvenile		
Bad Checks	0	0	
Curfew/Vagrancy	0	0	
Disorderly Conduct	2	0	
DUI	55	2	
Drunkenness	0	0	
Family Offense-nonviolent	2	0	
Liquor Law Violation	14	1	
Peeping Tom	0	0	
Runaways	0	1	
Trespass	14	0	
All Other Offenses	131	3	
Total Group "B"	218	7	