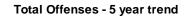
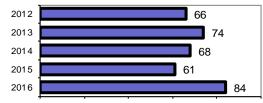
Heyburn Police Department

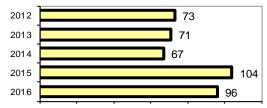
Population: 3,250 County: Minidoka

			Offe	nses	Arre	ests
		Group "A" Offenses	# Reported	# Cleared	Adult	Juvenile
		Murder	0	0	0	0
Offense Overview		Negligent Manslaughter	0	0	0	0
 Offense total 	84	Rape	0	0	0	0
 % change from 2015 	37.7	Robbery	0	0	0	0
 # of cleared offenses 	32	Aggravated Assault	4	3	3	0
 Percent cleared 	38.1	Burglary	15	0	0	0
		Larceny	32	2	2	0
 Group "A" Crime Rate 		Motor Vehicle Theft	5	0	0	0
per 100,000 population	2584.6	Arson	0	0	0	0
		Simple Assault	13	13	11	1
 Summary based reportir 	ig	Intimidation	0	0	0	0
crime rate per 100,000		Bribery	0	0	0	0
population is calculated		Counterfeiting/Forgery	0	0	0	0
for other state crime		Vandalism	0	0	0	0
comparisons only.	1723.1	Drug/Narcotics	11	11	10	1
		Drug Equipment	3	3	3	0
		Embezzlement	0	0	0	0
		Extortion/Blackmail	0	0	0	0
Arrest Overview		Fraud	0	0	0	0
 Arrest total 	96	Gambling	0	0	0	0
 % change from 2015 	-7.7	Kidnapping	0	0	0	0
 Adult arrest total 	89	Pornography	0	0	0	0
 Juvenile arrest total 	7	Prostitution	0	0	0	0
		Sodomy	1	0	0	0
 Arrest Rate per 		Sexual Assault w/Object	0	0	0	0
100,000 population	2953.8	Fondling	0	0	0	0
		Incest	0	0	0	0
		Statutory Rape	0	0	0	0
		Stolen Property	0	0	0	0
		Weapon Law Violation	0	0	0	0
		Total Group "A"	84	32	29	2





Total Arrests - 5 year trend



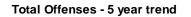
Agency/County Information

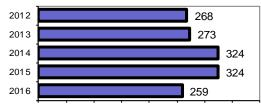
	Arrests		
Group "B" Arrests	Adult	Juvenile	
Bad Checks	0	0	
Curfew/Vagrancy	0	0	
Disorderly Conduct	2	1	
DUI	13	0	
Drunkenness	1	0	
Family Offense-nonviolent	1	0	
Liquor Law Violation	5	0	
Peeping Tom	0	0	
Runaways	0	0	
Trespass	1	0	
All Other Offenses	37	4	
Total Group "B"	60	5	

Rupert Police Department

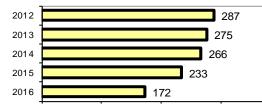
Population: 5,736 County: Minidoka

			Offe	nses	Arre	ests
		Group "A" Offenses	# Reported	# Cleared	Adult	Juvenile
		Murder	1	0	0	0
Offense Overview		Negligent Manslaughter	0	0	0	0
 Offense total 	259	Rape	2	1	1	0
 % change from 2015 	-20.1	Robbery	1	1	1	0
 # of cleared offenses 	136	Aggravated Assault	10	5	3	0
 Percent cleared 	52.5	Burglary	10	2	1	0
		Larceny	50	14	4	2
 Group "A" Crime Rate 		Motor Vehicle Theft	2	1	1	0
per 100,000 population	4515.3	Arson	1	1	1	0
		Simple Assault	47	38	14	4
 Summary based reportir 	ng	Intimidation	2	2	0	0
crime rate per 100,000		Bribery	0	0	0	0
population is calculated		Counterfeiting/Forgery	0	0	0	0
for other state crime		Vandalism	34	4	2	1
comparisons only.	1342.4	Drug/Narcotics	38	34	29	8
		Drug Equipment	24	21	3	1
		Embezzlement	0	0	0	0
		Extortion/Blackmail	0	0	0	0
Arrest Overview		Fraud	10	0	0	0
 Arrest total 	172	Gambling	0	0	0	0
 % change from 2015 	-26.2	Kidnapping	0	0	0	0
 Adult arrest total 	150	Pornography	13	2	1	0
 Juvenile arrest total 	22	Prostitution	0	0	0	0
		Sodomy	0	0	0	0
 Arrest Rate per 		Sexual Assault w/Object	0	0	0	0
100,000 population	2998.6	Fondling	3	2	0	0
		Incest	1	1	0	0
		Statutory Rape	0	0	0	0
		Stolen Property	3	1	0	0
		Weapon Law Violation	7	6	2	0
		Total Group "A"	259	136	63	16





Total Arrests - 5 year trend



Agency/County Information

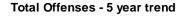
	Arrests		
Group "B" Arrests	Adult	Juvenile	
Bad Checks	0	0	
Curfew/Vagrancy	0	0	
Disorderly Conduct	0	0	
DUI	38	0	
Drunkenness	1	1	
Family Offense-nonviolent	0	0	
Liquor Law Violation	1	0	
Peeping Tom	0	0	
Runaways	0	0	
Trespass	1	0	
All Other Offenses	46	5	
Total Group "B"	87	6	

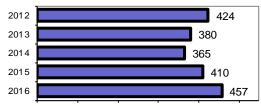
Minidoka County Sheriff

Population: County: Minidoka

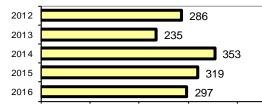
11.681

Offenses Arrests # Reported # Cleared Adult Juvenile Group "A" Offenses Murder **Offense Overview** Negligent Manslaughter Rape Offense total • % change from 2015 11.5 Robbery Aggravated Assault • # of cleared offenses Percent cleared 52.1 Burglary Larceny • Group "A" Crime Rate Motor Vehicle Theft per 100,000 population 3912.3 Arson Simple Assault Summary based reporting Intimidation crime rate per 100,000 Bribery population is calculated Counterfeiting/Forgery for other state crime Vandalism comparisons only. 1369.7 Drug/Narcotics Drug Equipment Embezzlement Extortion/Blackmail **Arrest Overview** Fraud · Arrest total Gambling • % change from 2015 -6.9 Kidnapping Adult arrest total Pornography • Juvenile arrest total Prostitution Sodomy · Arrest Rate per Sexual Assault w/Object 100,000 population 2542.6 Fondling Incest Statutory Rape Stolen Property Weapon Law Violation Total Group "A"





Total Arrests - 5 year trend



Agency/County Information

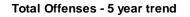
	Arrests		
Group "B" Arrests	Adult	Juvenile	
Bad Checks	0	0	
Curfew/Vagrancy	0	0	
Disorderly Conduct	0	0	
DUI	39	1	
Drunkenness	2	3	
Family Offense-nonviolent	0	0	
Liquor Law Violation	2	4	
Peeping Tom	0	0	
Runaways	0	3	
Trespass	3	0	
All Other Offenses	83	19	
Total Group "B"	129	30	

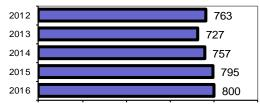
Minidoka County Total

Population:	
County:	Μ

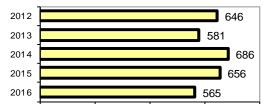
20,667 Minidoka

			Offe	enses	Arre	ests
		Group "A" Offenses	# Reported	# Cleared	Adult	Juvenile
		Murder	1	0	0	0
Offense Overview		Negligent Manslaughter	0	0	0	0
 Offense total 	800	Rape	5	3	1	0
 % change from 2015 	0.6	Robbery	1	1	1	0
 # of cleared offenses 	406	Aggravated Assault	29	21	8	1
 Percent cleared 	50.8	Burglary	59	8	4	2
		Larceny	176	40	12	11
 Group "A" Crime Rate 		Motor Vehicle Theft	21	5	2	0
per 100,000 population	3870.9	Arson	1	1	1	0
		Simple Assault	126	100	38	20
 Summary based reporting 	g	Intimidation	3	3	1	0
crime rate per 100,000		Bribery	0	0	0	0
population is calculated		Counterfeiting/Forgery	4	1	1	0
for other state crime		Vandalism	73	13	2	3
comparisons only.	1417.7	Drug/Narcotics	130	103	94	21
		Drug Equipment	100	82	13	4
		Embezzlement	1	0	0	0
		Extortion/Blackmail	0	0	0	0
Arrest Overview		Fraud	24	4	1	2
 Arrest total 	565	Gambling	0	0	0	0
 % change from 2015 	-13.9	Kidnapping	1	1	1	0
 Adult arrest total 	460	Pornography	15	3	1	0
 Juvenile arrest total 	105	Prostitution	0	0	0	0
		Sodomy	1	0	0	0
 Arrest Rate per 		Sexual Assault w/Object	0	0	0	0
100,000 population	2733.8	Fondling	10	4	0	0
		Incest	3	2	0	0
		Statutory Rape	0	0	0	0
		Stolen Property	5	2	0	0
		Weapon Law Violation	11	9	3	0
		Total Group "A"	800	406	184	64





Total Arrests - 5 year trend



Agency/County Information

	Arrests		
Group "B" Arrests	Adult	Juvenile	
Bad Checks	0	0	
Curfew/Vagrancy	0	0	
Disorderly Conduct	2	1	
DUI	90	1	
Drunkenness	4	4	
Family Offense-nonviolent	1	0	
Liquor Law Violation	8	4	
Peeping Tom	0	0	
Runaways	0	3	
Trespass	5	0	
All Other Offenses	166	28	
Total Group "B"	276	41	