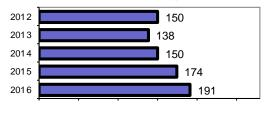
Agency 2016 Crime Report

Homedale Police Department

Population: 2,554 County: Owyhee

			Offenses		Arre	ests
		Group "A" Offenses	# Reported	# Cleared	Adult	Juvenile
		Murder	0	0	0	0
Offense Overview		Negligent Manslaughter	0	0	0	0
 Offense total 	191	Rape	1	1	1	0
% change from 2015	9.8	Robbery	0	0	0	0
# of cleared offenses	98	Aggravated Assault	7	3	2	0
 Percent cleared 	51.3	Burglary	12	3	3	0
		Larceny	35	3	1	1
 Group "A" Crime Rate 		Motor Vehicle Theft	6	0	0	0
per 100,000 population	7478.5	Arson	0	0	0	0
		Simple Assault	25	13	5	1
 Summary based reporting 	ng	Intimidation	2	2	2	0
crime rate per 100,000		Bribery	0	0	0	0
population is calculated		Counterfeiting/Forgery	1	0	0	0
for other state crime		Vandalism	18	2	1	0
comparisons only.	2388.4	Drug/Narcotics	35	32	30	3
		Drug Equipment	41	37	17	1
		Embezzlement	0	0	0	0
		Extortion/Blackmail	0	0	0	0
Arrest Overview		Fraud	2	0	0	0
 Arrest total 	108	Gambling	0	0	0	0
% change from 2015	151.2	Kidnapping	0	0	0	0
 Adult arrest total 	102	Pornography	0	0	0	0
 Juvenile arrest total 	6	Prostitution	0	0	0	0
		Sodomy	0	0	0	0
 Arrest Rate per 		Sexual Assault w/Object	0	0	0	0
100,000 population	4228.7	Fondling	2	1	1	0
		Incest	0	0	0	0
		Statutory Rape	0	0	0	0
		Stolen Property	4	1	1	0
		Weapon Law Violation	0	0	0	0
		Total Group "A"	191	98	64	6

Total Offenses - 5 year trend



	Total Arrests - 5 year trend
2012	104
2013	75
2014	91
2015	43
2016	108

	Arrests		
Group "B" Arrests	Adult	Juvenile	
Bad Checks	0	0	
Curfew/Vagrancy	0	0	
Disorderly Conduct	0	0	
DUI	15	0	
Drunkenness	0	0	
Family Offense-nonviolent	0	0	
Liquor Law Violation	3	0	
Peeping Tom	0	0	
Runaways	0	0	
Trespass	2	0	
All Other Offenses	18	0	
Total Group "B"	38	0	

Agency/County Information

page 202

2016 Crime In Idaho

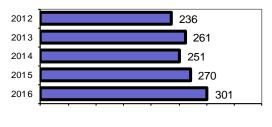
Agency 2016 Crime Report

Owyhee County Sheriff

8,795 Population: County: Owyhee

			Offenses		Arre	ests
		Group "A" Offenses	# Reported	# Cleared	Adult	Juvenile
		Murder	1	0	0	0
Offense Overview		Negligent Manslaughter	0	0	0	0
 Offense total 	301	Rape	1	1	0	0
% change from 2015	11.5	Robbery	0	0	0	0
# of cleared offenses	172	Aggravated Assault	16	14	9	1
 Percent cleared 	57.1	Burglary	15	5	5	1
		Larceny	43	6	2	0
 Group "A" Crime Rate 		Motor Vehicle Theft	7	3	1	2
per 100,000 population	3422.4	Arson	1	0	0	0
		Simple Assault	45	32	11	0
 Summary based reportir 	ng	Intimidation	3	2	0	0
crime rate per 100,000		Bribery	0	0	0	0
population is calculated		Counterfeiting/Forgery	3	2	1	0
for other state crime		Vandalism	33	4	0	0
comparisons only.	955.1	Drug/Narcotics	52	46	46	3
		Drug Equipment	50	42	9	2
		Embezzlement	0	0	0	0
		Extortion/Blackmail	0	0	0	0
Arrest Overview		Fraud	16	6	0	0
 Arrest total 	157	Gambling	0	0	0	0
% change from 2015	26.6	Kidnapping	0	0	0	0
 Adult arrest total 	147	Pornography	0	0	0	0
 Juvenile arrest total 	10	Prostitution	0	0	0	0
		Sodomy	0	0	0	0
 Arrest Rate per 		Sexual Assault w/Object	0	0	0	0
100,000 population	1785.1	Fondling	6	6	5	0
		Incest	0	0	0	0
		Statutory Rape	0	0	0	0
		Stolen Property	6	2	0	1
		Weapon Law Violation	3	1	1	0
		Total Group "A"	301	172	90	10

Total Offenses - 5 year trend



	Total Arrests - 5 year trend
2012	90
2013	75
2014	89
2015	124
2016	157
	' ' '

	Arrests	
Group "B" Arrests	Adult	Juvenile
Bad Checks	1	0
Curfew/Vagrancy	0	0
Disorderly Conduct	0	0
DUI	33	0
Drunkenness	0	0
Family Offense-nonviolent	0	0
Liquor Law Violation	6	0
Peeping Tom	0	0
Runaways	0	0
Trespass	5	0
All Other Offenses	12	0
Total Group "B"	57	0

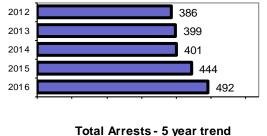
Agency 2016 Crime Report

Owyhee County Total

11,349 Population: County: Owyhee

			Offe	nses	Arre	ests
		Group "A" Offenses	# Reported	# Cleared	Adult	Juvenile
		Murder	1	0	0	0
Offense Overview		Negligent Manslaughter	0	0	0	0
 Offense total 	492	Rape	2	2	1	0
% change from 2015	10.8	Robbery	0	0	0	0
# of cleared offenses	270	Aggravated Assault	23	17	11	1
 Percent cleared 	54.9	Burglary	27	8	8	1
		Larceny	78	9	3	1
 Group "A" Crime Rate 		Motor Vehicle Theft	13	3	1	2
per 100,000 population	4335.2	Arson	1	0	0	0
		Simple Assault	70	45	16	1
 Summary based reportir 	ng	Intimidation	5	4	2	0
crime rate per 100,000		Bribery	0	0	0	0
population is calculated		Counterfeiting/Forgery	4	2	1	0
for other state crime		Vandalism	51	6	1	0
comparisons only.	1277.6	Drug/Narcotics	87	78	76	6
		Drug Equipment	91	79	26	
		Embezzlement	0	0	0	0
		Extortion/Blackmail	0	0	0	0
Arrest Overview		Fraud	18	6	0	0
 Arrest total 	265	Gambling	0	0	0	
% change from 2015	58.7	Kidnapping	0	0	0	0
 Adult arrest total 	249	Pornography	0	0	0	0
 Juvenile arrest total 	16	Prostitution	0	0	0	0
		Sodomy	0	0	0	0
 Arrest Rate per 		Sexual Assault w/Object	0	0	0	0
100,000 population	2335.0	Fondling	8	7	6	0
		Incest	0	0	0	0
		Statutory Rape	0	0	0	0
		Stolen Property	10	3	1	1
		Weapon Law Violation	3	1	1	0
		Total Group "A"	492	270	154	16

Total Offenses - 5 year trend



2012	194
2013	150
2014	180
2015	167
2016	265
_	

	Arrests	
Group "B" Arrests	Adult	Juvenile
Bad Checks	1	0
Curfew/Vagrancy	0	0
Disorderly Conduct	0	0
DUI	48	0
Drunkenness	0	0
Family Offense-nonviolent	0	0
Liquor Law Violation	9	0
Peeping Tom	0	0
Runaways	0	0
Trespass	7	0
All Other Offenses	30	0
Total Group "B"	95	0