Fruitland Police Department

Population: 5,170 County: Payette

	Offenses		Arrests		
Group "A" Offenses	# Reported	# Cleared	Adult	Juvenile	
Murder	0	0	0	0	
Negligent Manslaughter	0	0	0	0	
Rape	3	0	0	0	
Robbery	1	1	0	0	
Aggravated Assault	6	5	5	0	
Burglary	13	2	2	0	
Larceny	36	3	1	0	
Motor Vehicle Theft	3	0	0	0	
Arson	0	0	0	0	
Simple Assault	3	2	1	0	
Intimidation	0	0	0	0	
Bribery	0	0	0	0	
Counterfeiting/Forgery	3	0	0	0	
Vandalism	14	1	0	0	
Drug/Narcotics	31	28	9	1	
Drug Equipment	26	21	0	1	
Embezzlement	0	0	0	0	
Extortion/Blackmail	0	0	0	0	
Fraud	7	0	0	0	
Gambling	0	0	0	0	
Kidnapping	0	0	0	0	
Pornography	0	0	0	0	
Prostitution	0	0	0	0	
Sodomy	0	0	0	0	
Sexual Assault w/Object	0	0	0	0	
Fondling	0	0	0	0	
Incest	0	0	0	0	
Statutory Rape	1	1	0	0	
Stolen Property	7	2	0	0	
Weapon Law Violation	3	1	0	0	
Total Group "A"	157	67	18	2	

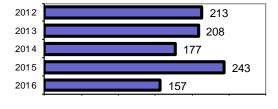
Offense Overview

- Offense total 157
 % change from 2015
 # of cleared offenses 67
 Percent cleared 42.7
- Group "A" Crime Rate per 100,000 population 3036.8
- Summary based reporting crime rate per 100,000 population is calculated for other state crime comparisons only.

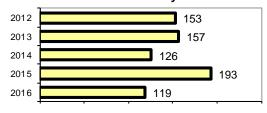
Arrest Overview

- Arrest total
 % change from 2015
 Adult arrest total
 Juvenile arrest total
- Arrest Rate per 100,000 population 2301.7

Total Offenses - 5 year trend



Total Arrests - 5 year trend



	Arrests		
Group "B" Arrests	Adult	Juvenile	
Bad Checks	0	0	
Curfew/Vagrancy	0	0	
Disorderly Conduct	0	0	
DUI	26	1	
Drunkenness	0	0	
Family Offense-nonviolent	56	0	
Liquor Law Violation	2	1	
Peeping Tom	0	0	
Runaways	0	0	
Trespass	3	0	
All Other Offenses	10	0	
Total Group "B"	97	2	

Agency/County Information

page 205

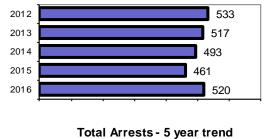
2016 Crime In Idaho

Payette Police Department

Population: 7,360 County: Payette

			Offe	nses	Arre	ests
		Group "A" Offenses	# Reported	# Cleared	Adult	Juvenile
		Murder	0	0	0	0
Offense Overview		Negligent Manslaughter	0	0	0	0
 Offense total 	520	Rape	0	0	0	0
% change from 2015	12.8	Robbery	0	0	0	0
# of cleared offenses	343	Aggravated Assault	27	26	21	1
 Percent cleared 	66.0	Burglary	24	5	3	0
		Larceny	88	15	12	0
 Group "A" Crime Rate 		Motor Vehicle Theft	9	4	1	0
per 100,000 population	7065.2	Arson	2	1	0	4
		Simple Assault	58	53	23	4
 Summary based reporting 	g	Intimidation	2	1	0	0
crime rate per 100,000		Bribery	0	0	0	0
population is calculated		Counterfeiting/Forgery	3	1	1	0
for other state crime		Vandalism	51	10	3	3
comparisons only.	2038.0	Drug/Narcotics	117	110	97	21
		Drug Equipment	113	108	33	3
		Embezzlement	0	0	0	0
		Extortion/Blackmail	0	0	0	0
Arrest Overview		Fraud	16	2	1	0
 Arrest total 	490	Gambling	0	0	0	0
% change from 2015	82.2	Kidnapping	1	1	1	0
 Adult arrest total 	427	Pornography	0	0	0	0
 Juvenile arrest total 	63	Prostitution	0	0	0	0
		Sodomy	0	0	0	0
 Arrest Rate per 		Sexual Assault w/Object	0	0	0	0
100,000 population	6657.6	Fondling	2	0	0	0
		Incest	0	0	0	0
		Statutory Rape	3	2	0	0
		Stolen Property	1	1	0	0
		Weapon Law Violation	3	3	0	1
		Total Group "A"	520	343	196	37

Total Offenses - 5 year trend



	•
2012	430
2013	360
2014	484
2015	269
2016	490
-	

	Arrests		
Group "B" Arrests	Adult	Juvenile	
Bad Checks	0	0	
Curfew/Vagrancy	0	0	
Disorderly Conduct	4	5	
DUI	30	0	
Drunkenness	0	0	
Family Offense-nonviolent	3	0	
Liquor Law Violation	11	6	
Peeping Tom	0	0	
Runaways	0	3	
Trespass	2	0	
All Other Offenses	181	12	
Total Group "B"	231	26	

Agency/County Information

page 206

Payette County Sheriff

Population: 10,563 County: Payette

Offense Overview	
 Offense total 	315
% change from 2015	10.5
# of cleared offenses	226
 Percent cleared 	71.7
Group "A" Crime Rate per 100,000 population	2982.1
por roo,coo population	2002.1

• Summary based	d reporting
crime rate per 10	00,000
population is ca	lculated
for other state cr	ime
comparisons on	ly. 880.4

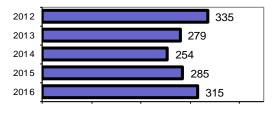
Arrest Overview

 Arrest total 	638
% change from 2015	20.2
 Adult arrest total 	619
 Juvenile arrest total 	19

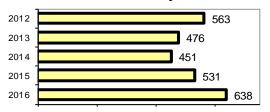
 Arrest Rate per 	
100.000 population	6040.0

	Offe	nses	Arre	ests
Group "A" Offenses	# Reported	# Cleared	Adult	Juvenile
Murder	0	0	0	0
Negligent Manslaughter	0	0	0	0
Forcible Rape	1	1	0	0
Robbery	0	0	0	0
Aggravated Assault	10	9	2	0
Burglary	21	4	3	4
Larceny	53	12	2	1
Motor Vehicle Theft	7	1	0	0
Arson	1	1	1	0
Simple Assault	45	42	28	2
Intimidation	1	1	0	0
Bribery	0	0	0	0
Counterfeiting/Forgery	3	1	1	0
Vandalism	5	1	1	0
Drug/Narcotics	79	78	90	4
Drug Equipment	62	62	16	1
Embezzlement	0	0	0	0
Extortion/Blackmail	0	0	0	0
Fraud	16	3	0	0
Gambling	0	0	0	0
Kidnapping	0	0	0	0
Pornography	0	0	0	0
Prostitution	0	0	0	0
Forcible Sodomy	2	1	0	0
Sexual Assault w/Object	0	0	0	0
Forcible Fondling	1	1	2	0
Incest	0	0	0	0
Statutory Rape	0	0	0	0
Stolen Property	2	2	0	0
Weapon Law Violation	6	6	1	0
Total Group "A"	315	226	147	12

Total Offenses - 5 year trend



Total Arrests - 5 year trend



	Arrests		
Group "B" Arrests	Adult Juven		
Bad Checks	0	0	
Curfew/Vagrancy	0	0	
Disorderly Conduct	2	0	
DUI	28	0	
Drunkenness	0	0	
Family Offense-nonviolent	0	0	
Liquor Law Violation	5	3	
Peeping Tom	0	0	
Runaways	0	0	
Trespass	2	0	
All Other Offenses	435	4	
Total Group "B"	472	7	

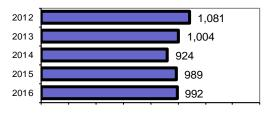
Payette County Total

Population: 23,093 County: Payette

			Offe	nses	Arre	ests
		Group "A" Offenses	# Reported	# Cleared	Adult	Juvenile
		Murder	0	0	0	0
Offense Overview		Negligent Manslaughter	0	0	0	0
 Offense total 	992	Rape	4	1	0	0
% change from 2015	0.3	Robbery	1	1	0	0
# of cleared offenses	636	Aggravated Assault	43	40	28	1
 Percent cleared 	64.1	Burglary	58	11	8	4
		Larceny	177	30	15	1
 Group "A" Crime Rate 		Motor Vehicle Theft	19	5	1	0
per 100,000 population	4295.7	Arson	3	2	1	4
		Simple Assault	106	97	52	6
 Summary based reporting 	ng	Intimidation	3	2	0	0
crime rate per 100,000		Bribery	0	0	0	0
population is calculated		Counterfeiting/Forgery	9	2	2	0
for other state crime		Vandalism	70	12	4	3
comparisons only.	1320.7	Drug/Narcotics	227	216	196	26
		Drug Equipment	201	191	49	5
		Embezzlement	0	0	0	0
		Extortion/Blackmail	0	0	0	0
Arrest Overview		Fraud	39	5	1	0
 Arrest total 	1,247	Gambling	0	0	0	0
% change from 2015	25.6	Kidnapping	1	1	1	0
 Adult arrest total 	1,161	Pornography	0	0	0	0
 Juvenile arrest total 	86	Prostitution	0	0	0	0
		Sodomy	2	1	0	0
 Arrest Rate per 		Sexual Assault w/Object	0	0	0	0
100,000 population	5399.9	Fondling	3	1	2	0
		Incest	0	0	0	0
		Statutory Rape	4	3	0	0
		Stolen Property	10	5	0	0
		Weapon Law Violation	12	10	1	1

Total Group "A"

Total Offenses - 5 year trend



	Arrests	
Group "B" Arrests	Adult	Juvenile
Bad Checks	0	0
Curfew/Vagrancy	0	0
Disorderly Conduct	6	5
DUI	84	1
Drunkenness	0	0
Family Offense-nonviolent	59	0
Liquor Law Violation	18	10
Peeping Tom	0	0
Runaways	0	3
Trespass	7	0
All Other Offenses	626	16
Total Group "B"	800	35

636

361

51

992