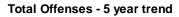
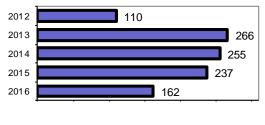
## Kellogg Police Department

Population: 2,061 County: Shoshone

			Offe	enses	Arre	ests
		Group "A" Offenses	# Reported	# Cleared	Adult	Juvenile
		Murder	0	0	0	0
Offense Overview		Negligent Manslaughter	0	0	0	0
<ul> <li>Offense total</li> </ul>	162	Rape	1	0	0	0
<ul> <li>% change from 2015</li> </ul>	-31.6	Robbery	0	0	0	0
<ul> <li># of cleared offenses</li> </ul>	65	Aggravated Assault	4	1	0	0
<ul> <li>Percent cleared</li> </ul>	40.1	Burglary	13	2	1	2
		Larceny	33	8	8	0
<ul> <li>Group "A" Crime Rate</li> </ul>		Motor Vehicle Theft	3	1	0	0
per 100,000 population	7860.3	Arson	1	0	0	0
		Simple Assault	33	18	18	0
<ul> <li>Summary based reportir</li> </ul>	ng	Intimidation	9	4	1	0
crime rate per 100,000		Bribery	0	0	0	0
population is calculated		Counterfeiting/Forgery	0	0	0	0
for other state crime		Vandalism	25	6	3	0
comparisons only.	2668.6	Drug/Narcotics	20	16	11	0
		Drug Equipment	9	7	1	0
		Embezzlement	0	0	0	0
		Extortion/Blackmail	0	0	0	0
Arrest Overview		Fraud	6	1	0	0
<ul> <li>Arrest total</li> </ul>	100	Gambling	0	0	0	0
<ul> <li>% change from 2015</li> </ul>	-28.1	Kidnapping	1	0	0	0
<ul> <li>Adult arrest total</li> </ul>	94	Pornography	0	0	0	0
<ul> <li>Juvenile arrest total</li> </ul>	6	Prostitution	0	0	0	0
		Sodomy	0	0	0	0
<ul> <li>Arrest Rate per</li> </ul>		Sexual Assault w/Object	0	0	0	0
100,000 population	4852.0	Fondling	2	0	0	0
		Incest	0	0	0	0
		Statutory Rape	0	0	0	0
		Stolen Property	2	1	1	0
		Weapon Law Violation	0	0	0	0
		Total Group "A"	162	65	44	2





Total Arrests - 5 year trend



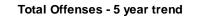
Agency/County Information

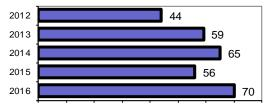
	Arrests		
Group "B" Arrests	Adult	Juvenile	
Bad Checks	0	0	
Curfew/Vagrancy	0	0	
Disorderly Conduct	2	1	
DUI	12	0	
Drunkenness	1	0	
Family Offense-nonviolent	0	2	
Liquor Law Violation	0	0	
Peeping Tom	0	0	
Runaways	0	0	
Trespass	1	0	
All Other Offenses	34	1	
Total Group "B"	50	4	

# Osburn Police Department

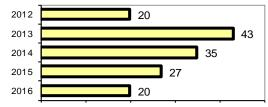
Population: 1,503 County: Shoshone

			Offenses		Arrests	
		Group "A" Offenses	# Reported	# Cleared	Adult	Juvenile
		Murder	0	0	0	0
Offense Overview		Negligent Manslaughter	0	0	0	0
<ul> <li>Offense total</li> </ul>	70	Rape	0	0	0	0
<ul> <li>% change from 2015</li> </ul>	25.0	Robbery	2	1	1	0
<ul> <li># of cleared offenses</li> </ul>	22	Aggravated Assault	1	1	1	0
<ul> <li>Percent cleared</li> </ul>	31.4	Burglary	10	3	1	0
		Larceny	20	2	2	0
<ul> <li>Group "A" Crime Rate</li> </ul>		Motor Vehicle Theft	1	0	0	0
per 100,000 population	4657.4	Arson	0	0	0	0
		Simple Assault	11	3	4	0
<ul> <li>Summary based reportir</li> </ul>	ng	Intimidation	5	3	1	1
crime rate per 100,000		Bribery	0	0	0	0
population is calculated		Counterfeiting/Forgery	1	0	0	0
for other state crime		Vandalism	3	1	0	0
comparisons only.	2262.1	Drug/Narcotics	2	2	2	0
		Drug Equipment	2	2	0	0
		Embezzlement	0	0	0	0
		Extortion/Blackmail	0	0	0	0
Arrest Overview		Fraud	6	0	0	0
<ul> <li>Arrest total</li> </ul>	20	Gambling	0	0	0	0
<ul> <li>% change from 2015</li> </ul>	-25.9	Kidnapping	0	0	0	0
<ul> <li>Adult arrest total</li> </ul>	19	Pornography	0	0	0	0
<ul> <li>Juvenile arrest total</li> </ul>	1	Prostitution	0	0	0	0
		Sodomy	0	0	0	0
<ul> <li>Arrest Rate per</li> </ul>		Sexual Assault w/Object	0	0	0	0
100,000 population	1330.7	Fondling	3	1	0	0
		Incest	0	0	0	0
		Statutory Rape	0	0	0	0
		Stolen Property	1	1	1	0
		Weapon Law Violation	2	2	1	0
		Total Group "A"	70	22	14	1





Total Arrests - 5 year trend



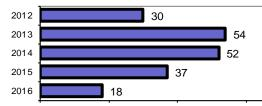
	Arrests		
Group "B" Arrests	Adult	Juvenile	
Bad Checks	0	0	
Curfew/Vagrancy	0	0	
Disorderly Conduct	0	0	
DUI	1	0	
Drunkenness	0	0	
Family Offense-nonviolent	0	0	
Liquor Law Violation	0	0	
Peeping Tom	0	0	
Runaways	0	0	
Trespass	2	0	
All Other Offenses	2	0	
Total Group "B"	5	0	

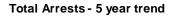
## Pinehurst Police Department

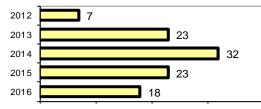
Population: 1,573 County: Shoshone

			Offenses		Arrests	
		Group "A" Offenses	# Reported	# Cleared	Adult	Juvenile
		Murder	0	0	0	0
Offense Overview		Negligent Manslaughter	0	0	0	0
<ul> <li>Offense total</li> </ul>	18	Rape	0	0	0	0
<ul> <li>% change from 2015</li> </ul>	-51.4	Robbery	0	0	0	0
<ul> <li># of cleared offenses</li> </ul>	6	Aggravated Assault	1	1	1	0
<ul> <li>Percent cleared</li> </ul>	33.3	Burglary	2	0	0	0
		Larceny	3	1	1	0
<ul> <li>Group "A" Crime Rate</li> </ul>		Motor Vehicle Theft	1	0	0	0
per 100,000 population	1144.3	Arson	0	0	0	0
		Simple Assault	3	1	1	0
<ul> <li>Summary based reportin</li> </ul>	g	Intimidation	1	0	0	0
crime rate per 100,000		Bribery	0	0	0	0
population is calculated		Counterfeiting/Forgery	0	0	0	0
for other state crime		Vandalism	3	0	0	0
comparisons only.	445.0	Drug/Narcotics	1	1	1	0
		Drug Equipment	3	2	0	0
		Embezzlement	0	0	0	0
		Extortion/Blackmail	0	0	0	0
Arrest Overview		Fraud	0	0	0	0
<ul> <li>Arrest total</li> </ul>	18	Gambling	0	0	0	0
<ul> <li>% change from 2015</li> </ul>	-21.7	Kidnapping	0	0	0	0
<ul> <li>Adult arrest total</li> </ul>	18	Pornography	0	0	0	0
<ul> <li>Juvenile arrest total</li> </ul>	0	Prostitution	0	0	0	0
		Sodomy	0	0	0	0
<ul> <li>Arrest Rate per</li> </ul>		Sexual Assault w/Object	0	0	0	0
100,000 population	1144.3	Fondling	0	0	0	0
		Incest	0	0	0	0
		Statutory Rape	0	0	0	0
		Stolen Property	0	0	0	0
		Weapon Law Violation	0	0	0	0
		Total Group "A"	18	6	4	0







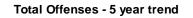


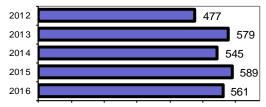
	Arrests		
Group "B" Arrests	Adult	Juvenile	
Bad Checks	1	0	
Curfew/Vagrancy	0	0	
Disorderly Conduct	0	0	
DUI	1	0	
Drunkenness	0	0	
Family Offense-nonviolent	0	0	
Liquor Law Violation	0	0	
Peeping Tom	0	0	
Runaways	0	0	
Trespass	1	0	
All Other Offenses	11	0	
Total Group "B"	14	0	

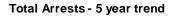
### Shoshone County Sheriff

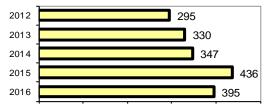
Population: 7,316 County: Shoshone

			Offenses		Arrests	
		Group "A" Offenses	# Reported	# Cleared	Adult	Juvenile
		Murder	0	0	0	0
Offense Overview		Negligent Manslaughter	0	0	0	0
<ul> <li>Offense total</li> </ul>	561	Rape	4	1	1	0
<ul> <li>% change from 2015</li> </ul>	-4.8	Robbery	2	1	0	2
<ul> <li># of cleared offenses</li> </ul>	278	Aggravated Assault	41	35	12	2
<ul> <li>Percent cleared</li> </ul>	49.6	Burglary	50	5	3	0
		Larceny	98	11	9	0
<ul> <li>Group "A" Crime Rate</li> </ul>		Motor Vehicle Theft	19	3	0	1
per 100,000 population	7668.1	Arson	0	0	0	0
		Simple Assault	93	61	48	0
<ul> <li>Summary based reportin</li> </ul>	g	Intimidation	13	8	4	2
crime rate per 100,000		Bribery	0	0	0	0
population is calculated		Counterfeiting/Forgery	5	1	1	0
for other state crime		Vandalism	76	17	6	1
comparisons only.	2925.1	Drug/Narcotics	75	69	50	1
		Drug Equipment	55	54	11	0
		Embezzlement	0	0	0	0
		Extortion/Blackmail	1	0	0	0
Arrest Overview		Fraud	8	1	0	0
<ul> <li>Arrest total</li> </ul>	395	Gambling	0	0	0	0
<ul> <li>% change from 2015</li> </ul>	-9.4	Kidnapping	2	0	0	0
<ul> <li>Adult arrest total</li> </ul>	382	Pornography	1	0	0	0
<ul> <li>Juvenile arrest total</li> </ul>	13	Prostitution	0	0	0	0
		Sodomy	0	0	0	0
<ul> <li>Arrest Rate per</li> </ul>		Sexual Assault w/Object	0	0	0	0
100,000 population	5399.1	Fondling	8	3	1	0
		Incest	0	0	0	0
		Statutory Rape	0	0	0	0
		Stolen Property	3	2	1	0
		Weapon Law Violation	7	6	3	0
		Total Group "A"	561	278	150	9







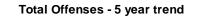


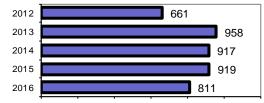
	Arrests		
Group "B" Arrests	Adult	Juvenile	
Bad Checks	0	0	
Curfew/Vagrancy	0	0	
Disorderly Conduct	8	0	
DUI	65	0	
Drunkenness	2	0	
Family Offense-nonviolent	0	2	
Liquor Law Violation	7	0	
Peeping Tom	0	0	
Runaways	0	0	
Trespass	10	0	
All Other Offenses	140	2	
Total Group "B"	232	4	

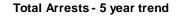
### Shoshone County Total

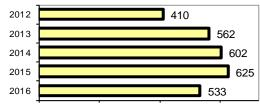
Population: 12,453 County: Shoshone

			0"			
				nses	Arre	
		Group "A" Offenses	# Reported	# Cleared	Adult	Juvenile
		Murder	0	0	0	0
Offense Overview		Negligent Manslaughter	0	0	0	0
<ul> <li>Offense total</li> </ul>	811	Rape	5	1	1	0
<ul> <li>% change from 2015</li> </ul>	-11.8	Robbery	4	2	1	2
<ul> <li># of cleared offenses</li> </ul>	371	Aggravated Assault	47	38	14	2
<ul> <li>Percent cleared</li> </ul>	45.7	Burglary	75	10	5	2
		Larceny	154	22	20	0
<ul> <li>Group "A" Crime Rate</li> </ul>		Motor Vehicle Theft	24	4	0	1
per 100,000 population	6512.5	Arson	1	0	0	0
		Simple Assault	140	83	71	0
<ul> <li>Summary based reporting</li> </ul>	g	Intimidation	28	15	6	3
crime rate per 100,000		Bribery	0	0	0	0
population is calculated		Counterfeiting/Forgery	6	1	1	0
for other state crime		Vandalism	107	24	9	1
comparisons only.	2489.4	Drug/Narcotics	98	88	64	1
		Drug Equipment	69	65	12	0
		Embezzlement	0	0	0	0
		Extortion/Blackmail	1	0	0	0
Arrest Overview		Fraud	20	2	0	0
<ul> <li>Arrest total</li> </ul>	533	Gambling	0	0	0	0
<ul> <li>% change from 2015</li> </ul>	-14.7	Kidnapping	3	0	0	0
<ul> <li>Adult arrest total</li> </ul>	513	Pornography	1	0	0	0
<ul> <li>Juvenile arrest total</li> </ul>	20	Prostitution	0	0	0	0
		Sodomy	0	0	0	0
<ul> <li>Arrest Rate per</li> </ul>		Sexual Assault w/Object	0	0	0	0
100,000 population	4280.1	Fondling	13	4	1	0
		Incest	0	0	0	0
		Statutory Rape	0	0	0	0
		Stolen Property	6	4	3	0
		Weapon Law Violation	9	8	4	0
		Total Group "A"	811	371	212	12









	Arrests		
Group "B" Arrests	Adult	Juvenile	
Bad Checks	1	0	
Curfew/Vagrancy	0	0	
Disorderly Conduct	10	1	
DUI	79	0	
Drunkenness	3	0	
Family Offense-nonviolent	0	4	
Liquor Law Violation	7	0	
Peeping Tom	0	0	
Runaways	0	0	
Trespass	14	0	
All Other Offenses	187	3	
Total Group "B"	301	8	