Statewide Arrest

• < 0.0444</p>
• < 0.044



Stanley, ID Submitted by Sara Breckon

Statewide Arrests

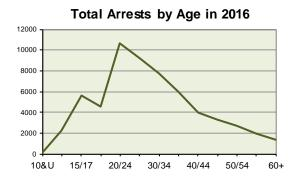
Total Arrests

59,522
-2.3%
3,522.1

The term "arrest" is defined as a physical arrest, citation or served summons. This data represents the number of persons arrested, not on charges lodged; therefore, each reporting jurisdiction submits one set of arrest data for each person per single apprehension. One set of arrest data will clear single or multiple offenses in the same incident and/or multiple incidents. Arrests on warrants issued by another jurisdiction are reported by the originating agency, not the arrest-ing agency.

All persons arrested for the commission of a Group "A" or Group "B" crime are included in this count. Group "B" crime, which is only reported on the arrest level, encompasses offenses which are not under the Group "A" category. Excluded from this count are any traffic related arrests, with the exception of DUI, Hit and Run (of a person), and Vehicular Manslaughter.

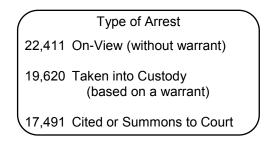
45.1% of the weapons in arrestees possession when apprehended were firearms; 10.7% of those firearms were automatic.

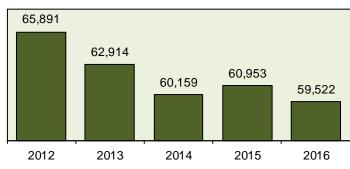


25.4% of total arrestees were between 18 and 24 years of age.

0.3% increase in violent crime arrests.

21.5% increase in DUI arrests.





Total Arrests 5 Year Trend

* Adjusted population base: 1,689,968.

Statewide Arrest Profile

	2016	% Adult	% Juvenile	Rate per 100,000	2015	Percent					
Group "A" Arrests	Reporting	Arrests	Arrests	Population*	Reporting	Change					
Murder	27	100.0%	0.0%	1.6	19	42.1%					
Negligent Manslaughter	1	100.0%	0.0%	0.1	6	100.0%					
Forcible Sex Offenses:											
Rape	106	79.2%	20.8%	6.3	100	6.0%					
Sodomy	21	57.1%	42.9%	1.2	27	-22.2%					
Sexual Assault with Object	18	72.2%	27.8%	1.1	18	0.0%					
Fondling	187	71.1%	28.9%	11.1	177	5.6%					
Aggravated Assault	1,346	92.0%	8.0%	79.6	1,334	0.9%					
Simple Assault	4,688	83.8%	16.2%	277.4	4,847	-3.3%					
Intimidation	327	83.8%	16.2%	19.3	311	5.1%					
Kidnapping/Abduction	53	94.3%	5.7%	3.1	62	-14.5%					
Nonforcible Sex Offenses:											
Incest	7	57.1%	42.9%	0.4	4	75.0%					
Statutory Rape	32	81.3%	18.7%	1.9	37	-13.5%					
Crimes Against Persons Total	6,813	84.8%	15.2%	403.1	6,942	-1.9%					
Crimes Against Property:		00.00/	44.00/	5 4		40.00/					
Robbery	92	89.0%	11.0%	5.4	114	-19.3%					
Burglary/Breaking & Entering	930	80.0%	20.0%	55.0	1,021	-8.9%					
Larceny/Theft Offenses	4,779	77.5%	22.5%	282.8	5,426	-11.9%					
Motor Vehicle Theft	225	59.4%	50 70/	13.3	221	1.8%					
Arson	48	41.3%	58.7%	2.8	64	-25.0%					
Destruction of Property	892	64.0%	36.0%	52.8	1,010	-11.7%					
Counterfeiting/Forgery	135	97.6%	2.4%	8.0	115	17.4%					
Fraud Offenses	288	89.1%	10.9%	17.0	302	-4.6%					
Embezzlement	54	96.7%	3.3%	3.2	48	12.5%					
Extortion/Blackmail	11	75.0%	25.0%	0.7	5	120.0%					
Bribery	0	0.0%	0.0%	0.0	1	100.0%					
Stolen Property Offenses	273	84.8%	15.2%	16.2	302	-9.6%					
Crimes Against Property Total	7,727	73.9%	26.1%	457.2	8,629	-10.5%					
Crimes Against Society:											
Drug/Narcotic Violations	9,561	88.1%	11.9%	565.8	8,325	14.8%					
Drug Equipment Violations	3,013	86.2%	13.8%	178.3	2,780	8.4%					
Gambling Offenses	0,010	0.0%	0.0%	0.0	2,700	0.0%					
Pornography/Obscene Material	50	67.6%	32.4%	3.0	65	-23.1%					
Prostitution Offenses	20	100.0%	0.0%	1.2	19	5.3%					
Weapon Law Violations	369	75.7%	24.3%	21.8	361	2.2%					
Crimes Against Society Total	13,013	87.1%	12.9%	770.0	11,550	12.7%					
· · · ·	,										
Total Group "A" Arrests	27,553	82.1%	17.9%	1608.0	27,121	1.6%					

Group "A" Arrests

Group "B" Arrests

	2016	% Adult	% Juvenile	Rate per 100,000	2015	Percent
Group "B" Arrests	Reporting	Arrests	Arrests	Population*	Reporting	Change
Bad Checks	45	100.0%	0.0%	2.6	65	-30.8%
Curfew/Loitering/Vagrancy	91	11.0%	89.0%	5.3	217	-58.1%
Disorderly Conduct	1,658	83.5%	16.5%	96.8	1,716	-3.4%
DUI	7,320	80.8%	19.2%	427.2	7,387	-0.9%
Drunkenness	271	88.5%	11.5%	15.8	297	-8.8%
Nonviolent Family Offenses	870	93.3%	6.7%	50.8	967	-10.0%
Liquor Law Violations	1,541	73.4%	26.6%	89.9	2,216	-30.5%
Peeping Tom	4	100.0%	0.0%	0.2	3	33.3%
Runaway	1,187	0.0%	100.0%	69.3	1,254	-5.3%
Trespass of Real Property	880	92.1%	7.9%	51.4	765	15.0%
All Other Offenses	18,102	91.5%	8.5%	1056.4	18,945	-4.4%
Total Group "B" Arrests	31,969	84.0%	16.0%	1865.7	33,832	-5.5%

Statewide Arrest Profile

	capons			Other	Unknown			
Arrested For:	Handgun	Rifle	Shotgun	Firearm	Firearm	Knife	Club	Total
Murder	4	0	0 0	0	4	1	1	10
Negligent Manslaughter	- 4	0	0	0	- 4	0	0	0
Rape	0	0	0	0	0	0	0	0
Robbery	0	0	0	0	0	0	0	0
Aggravated Assault	0	0	0	0	0	0	0	0
Burglary/Breaking & Entering	0	0	0	0	0	0	0	0
Larceny/Theft Offenses	10	0	0	2	3	53	1	69
Motor Vehicle Theft	3	0	1	0	1	0	0	5
		-						-
Arson	0	0	0	0	0	0	0	0
Simple Assault	0	0	0	0	0	0	0	0
Intimidation	0	0	0	0	0	0	0	0
Bribery	0	0	0	0	0	0	0	0
Counterfeiting/Forgery	0	0	0	0	0	0	1	1
Destruction of Property	8	0	0	3	0	5	2	18
Drug/Narcotic Violations	0	0	0	0	0	0	0	0
Drug Equipment Violations	122	91	4	4	15	174	33	443
Embezzlement	0	0	0	0	0	0	0	0
Extortion/Blackmail	0	0	0	0	0	0	0	0
Fraud Offenses	0	0	0	0	0	4	0	4
Gambling Offenses	0	0	0	0	0	0	0	0
Kidnapping/Abduction	0	0	0	0	0	0	0	0
Pornography/Obscene Material	0	0	0	0	0	2	0	2
Prostitution Offenses	0	0	0	0	0	2	0	2
Sodomy	0	0	0	0	0	0	0	0
Sexual Assault with Object	0	0	0	0	0	0	0	0
Fondling	0	0	0	0	0	0	0	0
Stolen Property Offenses	15	0	0	0	1	2	1	19
Weapon Law Violations	86	7	2	27	11	60	17	210
Bad Checks	0	0	0	0	0	0	0	0
Curfew/Loitering/Vagrancy	0	0	0	0	0	0	0	0
Disorderly Conduct	5	0	0	1	2	16	15	39
DUI	34	5	2	2	2	48	2	95
Drunkenness	0	0	0	0	0	0	0	0
Nonviolent Family Offenses	1	0	1	1	0	6	1	10
Liquor Law Violations	8	0	0	0	0	11	0	19
Peeping Tom	0	0	0	0	0	0	0	0
Runaway	0	0	0	0	0	4	0	4
Trespass of Real Property	6	0	0	1	0	5	2	14
All Other Offenses	25	5	4	1	6	85	11	137
Total	327	108	14	42	45	478	87	1,101

Weapons in Possession of Arrestees

Jurisdictional Residency of Arrestees This information identifies if arrestee resides within the locality where the crime was committed.

Crimes Against:	Resident	Non-Resident	Unknown
Persons	5,349	1,304	160
Property	4,790	2,704	233
Society	7,568	5,049	396
Group "B" Arrests	21,575	9,393	2,659
Total	39,282	18,450	3,448
Percentage of Total Arrests	64.4%	30.3%	5.7%

Statewide Arrest Profile

Arrestees By Race & Ethnicity											
			American								
			Indian/				Non				
Offense	White	Black	Alaskan Native	Asian	Unk	Hispanic	Hispanic	Unk			
Murder	25	0	0	0	2	4	21	2			
Negligent Manslaughter	1	0	0	0	0	0	1	0			
Rape	93	5	1	0	7	19	75	12			
Robbery	76	4	1	1	10	13	66	13			
Aggravated Assault	1,170	48	29	11	88	201	1,029	116			
Burglary/Breaking & Entering	847	23	23	5	32	108	782	40			
Larceny/Theft Offenses	4,020	99	135	31	494	468	3,748	563			
Motor Vehicle Theft	195	6	11	1	12	35	175	15			
Arson	40	1	2	0	5	4	38	6			
Simple Assault	3,998	133	126	32	399	575	3,640	473			
Intimidation	277	10	7	4	29	35	255	37			
Bribery	0	0	0	0	0	0	0	0			
Counterfeiting/Forgery	120	7	1	0	7	9	115	11			
Destruction of Property	745	18	16	6	107	99	664	129			
Drug/Narcotic Violations	7,799	210	136	37	1,379	1,061	6,943	1,557			
Drug Equipment Violations	2,452	66	57	8	430	354	2,179	480			
Embezzlement	42	3	0	0	9	4	41	9			
Extortion/Blackmail	10	0	0	0	1	1	8	2			
Fraud Offenses	224	27	13	1	23	38	227	23			
Gambling Offenses	0	0	0	0	0	0	0	0			
Kidnapping/Abduction	44	3	2	0	4	9	39	5			
Pornography/Obscene Material	46	1	0	0	3	1	44	5			
Prostitution Offenses	7	10	0	1	2	0	18	2			
Sodomy	16	0	1	0	4	2	14	5			
Sexual Assault with Object	13	1	0	0	4	4	10	4			
Fondling	170	6	1	1	9	26	138	23			
Incest	6	0	0	0	1	0	6				
Statutory Rape	26	2	1	0	3	4	22	6			
Stolen Property Offenses	238	8	3	0	24	41	207	25			
Weapon Law Violations	316	8	6	0	39	61	274	34			
Bad Checks	39	0	1	0	5	2	37	6			
Curfew/Loitering/Vagrancy	71	4	0	0	16	22	53	16			
Disorderly Conduct	1,356	50	65	11	176	243	1,202	213			
DUI	5,953	96	163	53		873	5,233				
Drunkenness	215	6	15	1	34	35	205	31			
Nonviolent Family Offenses	802	9	9	5	45	157	641	72			
Liquor Law Violations	1,225	28	40	7	241	196	1,092	253			
Peeping Tom	3	 0	0	0	1	0	1,092	200			
Runaway	1,011	43	15	7	111	195	870	122			
Trespass of Real Property	722	43 21	37	5	95	77	694				
								109			
All Other Offenses Total	15,738 50,151	476 1,432	607 1,524	112	1,169 6,075	2,200	14,327				
Statewide Arrest Profile	50,151	1,432	nage 60	340	0,075	7,176	45,136 6 Crime In				

Arrestees By Race & Ethnicity

Statewide Arrest Profile

Adult Arrests

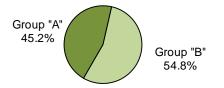
Offense Female Male Murder 22 5 Negligent Manslaughter 0 1 Rape 81 3 13 Robbery 69 Aggravated Assault 1,037 201 Burglary/Breaking & Entering 526 219 Larceny/Theft Offenses 2,048 1.655 Motor Vehicle Theft 122 32 6 Arson 19 Simple Assault 2,782 1,147 Intimidation 239 35 Bribery 0 0 Counterfeiting/Forgery 79 55 Destruction of Property 458 114 Drug/Narcotic Violations 2,462 6,137 **Drug Equipment Violations** 1,913 766 Embezzlement 20 29 Extortion/Blackmail 5 5 Fraud Offenses 156 94 Gambling Offenses 0 0 Kidnapping/Abduction 46 4 Pornography/Obscene Material 29 1 12 **Prostitution Offenses** 8 2 10 Sodomy Sexual Assault with Object 0 13 123 10 Fondling Incest 3 1 Statutory Rape 0 26 Stolen Property Offenses 176 58 Weapon Law Violations 230 31 21 Bad Checks 24 Curfew/Loitering/Vagrancy 8 2 **Disorderly Conduct** 1,030 355 5,316 1.935 DUI Drunkenness 191 49 Nonviolent Family Offenses 539 273 Liquor Law Violations 808 323 Peeping Tom 4 0 Runaway 0 0 Trespass of Real Property 630 181 All Other Offenses 11,737 4,823

Adult Arrest by Gender

Total Adult Arrests

Reported Adult Arrests51,587Change from 2015-0.9%

Adult Arrests by Category

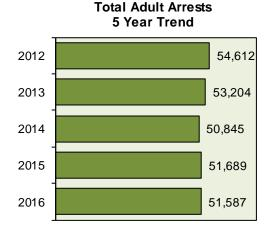


85.8% of violent crime arrests were adults.

0.9% decrease in adult DUI arrests.

89.9% of drug/narcotic arrests were adults.

29.3% of adult arrests were between 18 and 24 years of age.



Statewide Arrest Profile

36,674

14,913

Total

page 61

2016 Crime In Idaho

Offenses	18/19	20/24	25/29	30/34	35/39	40/44	45/49	50/54	55/59	60+	unk.	Total		
Murder	2	6	5	3	2	3	3	1	0	2	0	27		
Negligent Manslaughter	0	0	0	0	1	0	0	0	0	0	0	1		
Rape	12	21	14	8	11	3	4	5	6	0	0	84		
Robbery	10	12	16	15	11	5	7	4	2	0	0	82		
Aggravated Assault	61	234	229	197	181	102	82	65	46	34	7	1,238		
Burglary/B & E	81	141	138	144	89	54	51	24	14	8	1	745		
Larceny/Theft Offenses	393	750	638	567	443	300	223	169	100	108	12	3,703		
Motor Vehicle Theft	17	37	34	27	16	5	13	3	1	0	1	154		
Arson	1	3	3	4	4	4	3	0	2	1	0	25		
Simple Assault	183	612	668	669	545	368	288	252	185	142	17	3,929		
Intimidation	12	38	29	51	41	31	22	15	19	15	1	274		
Bribery	0	0	0	0	0	0	0	0	0	0	0	0		
Counterfeiting/Forgery	10	29	18	27	23	10	11	5	1	0	0	134		
Destruction of Property	63	126	91	93	56	40	37	26	19	19	2	572		
Drug/Narcotic Offenses	1,090	2,033	1,634	1,219	839	578	472	341	252	106	35	8,599		
Drug Equipment Offenses	415	750	483	343	264	127	117	100	46	24	10	2,679		
Embezzlement	5	11	11	4	4	7	1	2	2	2	0	49		
Extortion/Blackmail	1	0	2	1	3	1	0	1	1	0	0	10		
Fraud Offenses	12	50	62	46	36	15	14	3	8	4	0	250		
Gambling Offenses	0	0	0	0	0	0	0	0	0	0	0	0		
Kidnapping/Abduction	3	10	9	9	8	6	1	3	1	0	0	50		
Pornography	2	6	7	2	2	2	4	3	1	1	0	30		
Prostitution Offenses	1	7	3	2	1	1	2	1	2	0	0	20		
Sodomy	3	3	2	1	0	0	0	2	1	0	0	12		
Sexual Assault w/Object	2	4	1	2	1	3	0	0	0	0	0	13		
Fondling	18	21	21	13	20	16	6	5	2	11	0	133		
Incest	0	0	0	0	0	1	2	0	0	1	0	4		
Statutory Rape	10	7	4	4	0	0	1	0	0	0	0	26		
Stolen Property Offenses	25	60	45	34	29	21	7	8	4	1	0	234		
Weapon Law Violations	14	41	43	49	29	18	17	14	19	14	3	261		
Bad Checks	4	3	2	8	13	5	5	3	0	2	0	45		
Curfew/Loitering/Vagrancy	0	1	2	1	1	0	1	2	0	0	2	10		
Disorderly Conduct	75	267	202	197	178	140	93	92	86	47	8	1,385		
DUI	245	1,304	1,217	986	838	664	570	550	449	363	65	7,251		
Drunkenness	25	37	24	32	22	13	21	30	23	10	3	240		
Nonviolent Family Offenses	34	147	145	150	131	74	60	31	18	16	6	812		
Liquor Law Violations	411	257	87	55	66	42	54	69	41	42	7	1,131		
Peeping Tom	0	0	0	0	1	1	0	0	0	2	0	4		
Trespass of Real Property	57	107	111	120	96	56	74	92	39	53	6	811		
All Other Offenses	1,251	3,471	3,188	2,648	1,990	1,296	1,041	774	520	322	59	16,560		
Total	4,548	10,606	9,188	7,731	5,995	4,012	3,307	2,695	1,910	1,350	245	51,587		
Statewide Arrest Profile				nad	4,546 10,606 9,166 7,751 5,995 4,012 5,507 2,695 1,910 1,550 245 page 62 2016 Crime In									

Adult Arrests by Age

Statewide Arrest Profile

Juvenile Arrests

Offense	Male	Female
Murder	0	0
Negligent Manslaughter	0	0
Rape	22	0
Robbery	10	0
Aggravated Assault	87	21
Burglary/Breaking & Entering	163	22
Larceny/Theft Offenses	684	392
Motor Vehicle Theft	43	28
Arson	22	1
Simple Assault	485	274
Intimidation	45	8
Bribery	0	0
Counterfeiting/Forgery	0	1
Destruction of Property	261	59
Drug/Narcotic Violations	654	308
Drug Equipment Violations	248	86
Embezzlement	1	4
Extortion/Blackmail	1	0
Fraud Offenses	24	14
Gambling Offenses	0	0
Kidnapping/Abduction	3	0
Pornography/Obscene Material	15	5
Prostitution Offenses	0	0
Sodomy	8	1
Sexual Assault with Object	5	0
Fondling	50	4
Incest	3	0
Statutory Rape	6	0
Stolen Property Offenses	32	7
Weapon Law Violations	103	5
Bad Checks	0	0
Curfew/Loitering/Vagrancy	57	24
Disorderly Conduct	193	80
DUI	52	17
Drunkenness	15	16
Nonviolent Family Offenses	40	18
Liquor Law Violations	251	159
Peeping Tom	0	0
Runaway	612	575
Trespass of Real Property	58	11
All Other Offenses	1,068	474
Total	5,321	2,614

Juvenile Arrest by Gender

Total Juvenile Arrests

Reported Juvenile Arrests	7,935 -14.3%
Change from 2015	-14.3%

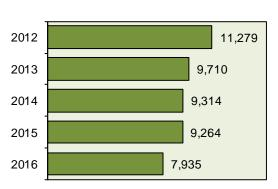
Under the UCR guidelines, a juvenile is counted as "arrested" when the circumstances are such that if the juvenile were an adult, an arrest would have been reported. Any situation involving a juvenile, in lieu of an actual arrest, is summoned, cited, or notified to appear before a juvenile court or similar authority for a violation of the law, is reported as an arrest.

Juvenile Arrests by Category



43.6% of juvenile arrestees were between 13-15 years of age.

26.7% of juveniles arrested were handled within department (e.g., released to parents; released with warning) and not referred to other authorities, such as juvenile court.



Total Juvenile Arrests 5 Year Trend

Statewide Arrest Profile

page 63

Murder 0 0 0 0 0 0 0 0 0 0 0 0 0 0 0 0 0 0 0 0 0 0 0 0 0 0 0 0 0 0 0 0 0 0 0 0 0 0 0 0 0 0 0 0 0 0 0 0 0 0 0 0 0 0 0 0 0 0 0 0 0 0 0 0 0 0 0 0 0 0 0 0 0 0 0 0 0 0 0 0 0 0 0 0 0 0 0 0 0 0 0 0 0 0 0 0 0 0 0 0 0 0 0 0 0 0 <th>Offenses</th> <th colspan="10">enses 10 & Under 11-12 13-14 15 16 17</th>	Offenses	enses 10 & Under 11-12 13-14 15 16 17									
Negligent Manslaughter 0 0 0 0 0 0 0 0 0 0 0 0 0 0 0 0 0 0 0 0 0 0 0 0 0 0 0 0 0 0 0 0 0 0 0 0 0 0 0 0 0 0 0 0 0 0 0 0 0 0 0 0 0 0 0 0 0 0 0 0 0 0 0 0 0 0 0 0 0 0 0 0 0 0 0 0 0 0 0 0 0 0 0 0 0 0 0 0 0 0 0 0 0 0 0 0 0 0 0 0 0 0 0 0 0		· · · · · · · · · · · · · · · · · · ·						0			
Rape 1 1 2 4 6 8 7 Robbery 0 0 2 1 2 5 7 Aggravated Assault 2 21 32 77 16 200 111 Burglary/B & E 0 13 42 51 51 28 110 Motor Vehicle Theft 0 1 11 24 15 20 17 Arson 1 5 11 3 3 0 22 Simple Assault 38 97 209 140 141 134 75 Intimidation 2 8 10 12 12 9 9 15 Bribery 0 0 0 0 0 0 10 10 10 10 10 10 10 10 13 33 13 33 13 33 13 13 13 11 10								0			
Robbery 0 0 2 1 2 5 Aggravated Assault 2 21 32 17 16 20 11 Burglary/B & E 0 13 42 51 51 28 11 Larceny/Theft Offenses 22 83 299 229 231 212 1,07 Motor Vehicle Theft 0 1 11 24 15 20 77 Arson 1 5 11 3 3 0 2 Bribery 0 0 0 0 0 0 0 1 Destruction of Property 9 31 100 77 53 50 33 Drug/Narcotic Violations 1 9 36 63 95 130 33 Embezzlement 0 0 1 0 0 0 1 1 2 1 0 1 1 2 1					-	-		22			
Aggravated Assault 2 21 32 17 16 20 11 Burglary/B & E 0 13 42 51 51 28 11 Motor Vehicle Theft 0 1 11 24 15 20 7 Arson 1 5 11 3 3 0 7 Simple Assault 38 97 209 140 141 134 77 Intimidation 2 8 10 12 12 9 8 Bribery 0 0 0 0 0 0 0 1 Drug/Nactoric Violations 3 20 162 189 250 338 99 Drug/Equipment Violations 1 9 36 63 95 130 33 Extortion/Blackmail 0 0 1 0 0 0 0 1 1 0 1 1 1 1	•							10			
Burglary/B & E 0 13 42 51 51 28 11 Larceny/Theft Offenses 22 83 299 229 231 212 1,00 Motor Vehicle Theft 0 1 11 24 15 20 7 Arson 1 5 11 3 3 0 7 Simple Assault 38 97 209 140 141 134 77 Intimidation 2 8 10 12 12 9 9 Bribery 0 0 0 0 0 1 10 Counterfeiting/Forgery 0 0 0 0 0 1 10 10 10 10 10 10 10 10 10 10 10 15 13 13 10 11 10 10 11 10 10 10 10 10 10 10 10 10								108			
Larceny/Theft Offenses 22 83 299 229 231 212 1,00 Motor Vehicle Theft 0 1 11 24 15 20 7 Arson 1 5 11 3 3 0 2 Simple Assault 38 97 209 140 141 134 77 Intimidation 2 8 10 12 12 9 9 Bribery 0 0 0 0 0 0 1 0 0 0 0 0 0 0 0 0 0 0 0 0 0 0 0 0 0 0 0 0 0 0 0 0 0 0 0 0 0 0 0 0 0 0 0 0 0 0 0 0 0 0 0 0 0 0 0 <td< td=""><td></td><td></td><td></td><td></td><td></td><td></td><td></td><td>185</td></td<>								185			
Motor Vehicle Theft 0 1 11 24 15 20 Arson 1 5 11 3 3 0 2 Simple Assault 38 97 209 140 141 134 73 Intimidation 2 8 10 12 12 9 8 Bribery 0 0 0 0 0 0 0 1 Destruction of Property 9 31 100 77 53 50 33 Drug Equipment Violations 3 20 162 189 250 338 99 Drug Equipment Violations 1 9 36 63 95 130 33 Enbezzlement 0 0 1 0 0 0 133 35 2 2 2 2 2 2 2 2 2 2 2 2 2 2 2 2 2<								1,076			
Arson 1 5 11 3 3 0 2 Simple Assault 38 97 209 140 141 134 74 Intimidation 2 8 10 12 12 9 9 Bribery 0 0 0 0 0 0 1 Destruction of Property 9 31 100 77 53 50 33 Drug Equipment Violations 1 9 36 63 95 130 33 Embezzlement 0 0 1 0 0 0 5 Extortion/Blackmail 0 0 12 9 9 8 3 5 2 2 Prondgraphy 0 2 8 3 5 2 2 2 2 2 2 2 2 2 2 2 2 2 2 2 2 2 2 2 2 2 2 2 2 2 2 2 2 <t< td=""><td></td><td> </td><td></td><td></td><td></td><td></td><td></td><td>71</td></t<>								71			
Simple Assault 38 97 209 140 141 134 773 Intimidation 2 8 10 12 12 9 4 Bribery 0 0 0 0 0 0 0 0 0 Counterfeiting/Forgery 9 31 100 77 53 50 333 Drug/Narcotic Violations 3 20 162 189 250 338 94 Drug Equipment Violations 1 9 36 63 95 130 33 Embezzlement 0 0 1 0 0 0 0 0 0 0 0 0 0 0 0 0 0 0 0 0 0 0 0 0 0 0 0 0 0 0 0 0 0 0 0 0 0 0 0 0 0 0								23			
Intimidation 2 8 10 12 12 9 9 Bribery 0 0 0 0 0 0 0 0 0 0 0 0 0 0 0 0 0 0 0 0 0 0 0 0 0 0 0 0 0 0 0 0 0 0 0 0 0 0 0 0 0 0 0 0 0 0 0 0 0 0 0 0 0 0 0 0 0 0 0 0 0 0 0 0 0 0 0 0 0 0 0 0 0 0 0 0 0 0 0 0 0 0 0 0 0 0 0 0 0 0 0 0 0 0 0 0		38					134	759			
Bribery 0 0 0 0 0 0 0 0 0 0 0 0 0 0 1 1 1 1 1 1 1 1 1 1 1 1 1 1 1 1 1 1 1 1 1 1 1 1 1 1 1 1 1 1 1 1 1 1 1 1 1 1 1 1 1 1 1 1 1 1 1 1 1 1 1 1 1 1 1 1 1 1 1 1 1 1 1 1 1 1 1 1 1 1 1 1 1 1 1 1 1 1 1 1 1 1 1 1 1 1 1 1 1 1 1 1 </td <td></td> <td></td> <td></td> <td></td> <td></td> <td></td> <td></td> <td>53</td>								53			
Counterfeiting/Forgery 0 0 0 0 1 Destruction of Property 9 31 100 77 53 50 33 Drug Equipment Violations 1 9 36 395 130 33 Embezzlement 0 0 0 0 0 5 Extortion/Blackmail 0 0 12 9 9 8 33 Gambling Offenses 0 0 1 0 0 0 0 Pornography 0 2 8 3 5 2 2 Porstitution Offenses 0 0 0 0 0 0 0 Sodomy 0 2 4 2 0 1 1 2 1 0 Statutory Rape 0 1 1 2 1 0 1 4 9 3 1 10 1 4 14 10 1<		0			0	0	0	0			
Destruction of Property 9 31 100 77 53 50 33 Drug/Narcotic Violations 3 20 162 189 250 338 96 Drug Equipment Violations 1 9 36 63 95 130 33 Embezzlement 0 0 1 0 0 5 Extortion/Blackmail 0 0 1 0 0 0 63 95 130 33 Gambling Offenses 0 0 1 0 0 0 0 0 0 0 0 0 0 0 0 0 0 0 0 0 0 0 0 0 0 0 0 0 0 0 0 0 0 0 0 0 0 0 0 0 0 0 0 0 0 0 0 0 0 0 0		0	0	0	0	0	1	1			
Drug/Narcotic Violations 3 20 162 189 250 338 960 Drug Equipment Violations 1 9 36 63 95 130 33 Embezzlement 0 0 0 0 0 0 5 Extortion/Blackmail 0 0 1 0 0 0 7 Fraud Offenses 0 0 12 9 9 8 3 5 2 7 Gambling Offenses 0 0 1 0 0 2 8 3 5 2 7 Pronography 0 2 8 3 5 2 7 Prostitution Offenses 0 0 0 0 0 0 0 1 0 1 1 0 5 4 9 3 2 1 0 1 1 1 0 1 1 1 0 1		9	31	100	77	53	50	320			
Embezzlement 0 0 0 0 0 5 Extortion/Blackmail 0 0 1 0 0 0 Fraud Offenses 0 0 12 9 9 8 3 Gambling Offenses 0 0 0 0 0 0 0 0 Kidnapping/Abduction 0 0 1 0 0 2 8 3 5 2 2 Prostitution Offenses 0 0 0 0 0 0 0 0 0 0 0 0 0 0 0 0 0 0 0 0 0 0 0 0 0 0 0 0 0 0 0 0 0 0 0 0 0 0 0 0 0 0 0 0 0 0 0 0 0 0 0 0 0	· · ·	3	20	162	189	250	338	962			
Embezzlement 0 0 0 0 0 5 Extortion/Blackmail 0 0 1 0 0 0 0 0 0 0 0 0 0 0 0 0 0 0 0 0 0 0 0 0 0 0 0 0 0 0 0 0 0 0 0 0 0 0 0 0 0 0 0 0 0 0 0 0 0 0 0 0 0 0 0 0 0 0 0 0 0 0 0 0 0 0 0 0 0 0 0 0 0 0 0 0 0 0 0 0 0 0 0 0 0 0 0 0 0 0 0 0 0 0 0 0 <td< td=""><td>v</td><td>1</td><td></td><td>36</td><td>63</td><td>95</td><td>130</td><td>334</td></td<>	v	1		36	63	95	130	334			
Fraud Offenses 0 0 12 9 9 8 Gambling Offenses 0 0 0 0 0 0 0 Kidnapping/Abduction 0 0 1 0 0 2 Pornography 0 2 8 3 5 2 Prostitution Offenses 0 0 0 0 0 0 Sodomy 0 2 4 2 0 1 Sexual Assault w/Object 0 1 1 2 1 0 Fondling 0 14 18 10 6 6 9 Incest 0 1 0 2 0 0 0 0 Statutory Rape 0 0 1 12 13 4 9 3 10 Bad Checks 0 0 0 0 0 0 0 0 0 0 0 2 8 2 10 12 4 19 22 8 2		0		0	0	0	5	5			
Gambling Offenses 0 0 0 0 0 0 0 0 0 0 0 0 0 0 0 0 0 0 0 0 0 0 0 0 0 0 0 0 0 0 0 0 0 0 0 0 0 0 0 0 0 0 0 0 0 0 0 0 0 0 0 0 0 0 0 0 0 0 0 0 0 0 0 0 0 0 0 0 0 0 0 0 0 0 0 0 0 0 0 0 0 0 0 0 0 0 0 0 0 0 0 0 0 0 0 0 0 0 0 0 0 0 0 0 0	Extortion/Blackmail	0	0	1	0	0	0	1			
Kidnapping/Abduction 0 0 1 0 0 2 Pornography 0 2 8 3 5 2 2 Prostitution Offenses 0 0 0 0 0 0 0 0 0 0 0 0 0 0 0 0 0 0 0 0 0 0 0 0 0 0 0 0 0 0 0 0 0 0 0 0 0 0 0 0 0 0 0 0 0 0 0 0 0 0 0 0 0 0 0 0 0 0 0 0 0 0 0 0 0 0 0 0 0 0 0 0 0 0 0 0 0 0 0 0 0 0 0 0 0 0 <t< td=""><td>Fraud Offenses</td><td>0</td><td>0</td><td>12</td><td>9</td><td>9</td><td>8</td><td>38</td></t<>	Fraud Offenses	0	0	12	9	9	8	38			
Pornography 0 2 8 3 5 2 Prostitution Offenses 0 0 0 0 0 0 0 0 0 0 0 0 0 0 0 0 0 0 0 0 0 0 0 0 0 0 0 0 0 0 0 0 0 0 0 0 0 0 0 0 0 0 0 0 0 0 0 0 0 0 0 0 0 0 0 0 0 0 0 0 0 0 0 0 0 0 0 0 0 0 0 0 0 0 0 0 0 0 0 0 0 0 0 0 0 0 0 0 0 0 0 0 0 0 0 0 <t< td=""><td>Gambling Offenses</td><td>0</td><td>0</td><td>0</td><td>0</td><td>0</td><td>0</td><td>0</td></t<>	Gambling Offenses	0	0	0	0	0	0	0			
Prostitution Offenses 0 0 0 0 0 0 0 0 0 0 0 0 0 0 0 0 0 0 0 0 0 0 0 0 0 0 0 0 0 0 0 0 0 0 0 0 0 0 1 1 2 1 0 7 0 1 1 2 1 0 1 0 1 0 1 1 0 1 0 1 1 0 1 1 0 1 1 1 1 1 1 1 1 1 1 1 1 1 1 1 1 1 1 1 1 1 1 1 1 1 1 1 1 1 1 1 1 1 1 1 1 1 1 1 1	Kidnapping/Abduction	0	0	1	0	0	2	3			
Sodomy 0 2 4 2 0 1 Sexual Assault w/Object 0 1 1 2 1 0 Fondling 0 14 18 10 6 6 Incest 0 1 0 2 0 0 Statutory Rape 0 0 1 0 1 4 Stolen Property Offenses 0 1 12 13 4 9 3 Weapon Law Violations 3 26 35 20 11 13 10 Bad Checks 0 0 0 0 0 0 0 0 0 Curfew/Loitering/Vagrancy 0 1 15 24 19 22 8 Disorderly Conduct 3 29 75 64 59 43 27 Dul 0 0 1 4 14 50 6 Drunkenness	Pornography	0	2	8	3	5	2	20			
Sexual Assault w/Object 0 1 1 2 1 0 Fondling 0 14 18 10 6 6 9 Incest 0 1 0 2 0 0 1 1 4 9 1 1 1 4 9 1 1 1 1 4 9 1 1 1 1 4 9 1 1 1 1 1 1 1 4 9 1 1 1 1 1 1 1 1 1 1 1 1 1 1 1 1 1 1 1 1 1 1 1 1 1 1 1 1 1 1 1 1 1 1 1 1 1 1 1 1 1 1 1 1 1 1 1 1 1 1 1	Prostitution Offenses	0	0	0	0	0	0	0			
Fondling 0 14 18 10 6 6 9 Incest 0 1 0 2 0 0 Statutory Rape 0 0 1 0 1 4 Stolen Property Offenses 0 1 12 13 4 9 3 Weapon Law Violations 3 26 35 20 11 13 10 Bad Checks 0 0 0 0 0 0 0 0 Curfew/Loitering/Vagrancy 0 1 15 24 19 22 8 Disorderly Conduct 3 29 75 64 59 43 27 DUI 0 0 1 4 14 50 6 Drunkenness 0 0 8 4 5 14 3 Nonviolent Family Offenses 2 5 17 12 10 12 4 Liquor Law Violations 0 7 54 79 110 160 <td< td=""><td>Sodomy</td><td>0</td><td>2</td><td>4</td><td>2</td><td>0</td><td>1</td><td>9</td></td<>	Sodomy	0	2	4	2	0	1	9			
Incest 0 1 0 2 0 0 Statutory Rape 0 0 1 0 1 4 5 Stolen Property Offenses 0 1 12 13 4 9 3 Weapon Law Violations 3 26 35 20 11 13 10 Bad Checks 0 0 0 0 0 0 0 0 0 0 0 0 0 0 0 0 0 0 0 0 0 0 0 0 0 0 0 0 0 0 0 0 0 0 0 0 0 0 0 0 0 0 0 0 0 0 0 0 0 0 0 0 0 0 0 0 0 0 0 0 0 0 0 0 0 0 0	Sexual Assault w/Object	0	1	1	2	1	0	5			
Statutory Rape 0 0 1 0 1 4 Stolen Property Offenses 0 1 12 13 4 9 3 Weapon Law Violations 3 26 35 20 11 13 10 Bad Checks 0 0 0 0 0 0 0 0 Curfew/Loitering/Vagrancy 0 1 15 24 19 22 26 Disorderly Conduct 3 29 75 64 59 43 27 DUI 0 0 1 4 14 50 66 Drunkenness 0 0 1 4 14 50 66 Drunkenness 0 0 8 4 5 14 5 Liquor Law Violations 0 7 54 79 110 160 44 Peeping Tom 0 0 0 0 0 0 0 0 0 1.18 Trespass of Real Property 1 6	Fondling	0	14	18	10	6	6	54			
Stolen Property Offenses 0 1 12 13 4 9 3 Weapon Law Violations 3 26 35 20 11 13 10 Bad Checks 0 0 0 0 0 0 0 0 Curfew/Loitering/Vagrancy 0 1 15 24 19 22 8 Disorderly Conduct 3 29 75 64 59 43 27 DUI 0 0 1 4 44 50 6 Drunkenness 0 0 1 4 14 50 6 Drunkenness 0 0 8 4 5 14 5 Iquor Law Violations 0 7 54 79 110 160 4 Peeping Tom 0 0 0 0 0 0 0 0 Runaways 9 27 225 338 327 261 1,18 All Other Offenses 13 68 294	Incest	0	1	0	2	0	0	3			
Weapon Law Violations 3 26 35 20 11 13 10 Bad Checks 0 0 0 0 0 0 0 0 0 0 0 0 0 0 0 0 0 0 0 0 0 0 0 0 0 0 0 0 0 0 0 0 0 0 0 0 0 0 0 0 0 0 0 0 0 0 0 0 0 0 0 0 0 0 0 0 0 0 0 0 0 0 0 0 0 0 0 0 0 0 0 0 0 0 0 0 0 0 0 0 0 0 0 0 0 0 0 0 0 0 0 0 0 0 0 0 0 0 0 0 0 0 0 0 0 0 0	Statutory Rape	0	0	1	0	1	4	6			
Bad Checks 0 0 0 0 0 0 0 0 0 0 0 0 0 0 0 0 0 0 0 0 0 0 0 0 0 0 0 0 0 0 0 0 0 0 0 0 0 0 0 0 0 0 0 0 0 0 0 1 1 1 1 1 1 1 1 1 1 1 1 1 1 1 1 1 1 1 1 1 1 1 1 1 1 1 1 1 1 1 1 1 1 1 1 1 1 1 1 1 1 1 1 1 1 1 1 1 1 1 1 1 1 1 1 1 1 <th1< td=""><td>Stolen Property Offenses</td><td>0</td><td>1</td><td>12</td><td>13</td><td>4</td><td>9</td><td>39</td></th1<>	Stolen Property Offenses	0	1	12	13	4	9	39			
Curfew/Loitering/Vagrancy 0 1 15 24 19 22 8 Disorderly Conduct 3 29 75 64 59 43 27 DUI 0 0 1 4 14 50 66 Drunkenness 0 0 8 4 5 14 56 Drunkenness 0 0 8 4 5 14 56 Nonviolent Family Offenses 2 5 17 12 10 12 56 Liquor Law Violations 0 7 54 79 110 160 47 Peeping Tom 0 0 0 0 0 0 0 0 Runaways 9 27 225 338 327 261 1,18 Trespass of Real Property 1 6 22 15 11 14 66 All Other Offenses 13 68 294 329 389 449 1,54	Weapon Law Violations	3	26	35	20	11	13	108			
Disorderly Conduct 3 29 75 64 59 43 27 DUI 0 0 1 4 14 50 66 67 67 67 67 67 67 67 67 67 67 67 67 67 67 67 67 67 67 67 67 67 67 67 67 67 67 67 67 67 67 67 67 67 67 67 67 67 67 67 67 67 67 67 67 67 67 67 67 67 67 67 67 67 67 67 67 67 67 67 67 67 67 67 67 67 67 67 67 67 67 67 67 67 67 67 67 67 67 67 67 67 67 67 67	Bad Checks	0	0	0	0	0	0	0			
DUI 0 0 1 4 14 50 60 Drunkenness 0 0 0 8 4 5 14 5 Nonviolent Family Offenses 2 5 17 12 10 12 5 Liquor Law Violations 0 7 54 79 110 160 44 Peeping Tom 0 0 0 0 0 0 0 4 Runaways 9 27 225 338 327 261 1,18 Trespass of Real Property 1 6 22 15 11 14 6 All Other Offenses 13 68 294 329 389 449 1,54	Curfew/Loitering/Vagrancy	0	1	15	24	19	22	81			
Drunkenness 0 0 8 4 5 14 5 Nonviolent Family Offenses 2 5 17 12 10 12 4 Liquor Law Violations 0 7 54 79 110 160 4 Peeping Tom 0 0 0 0 0 0 0 Runaways 9 27 225 338 327 261 1,18 Trespass of Real Property 1 6 22 15 11 14 6 All Other Offenses 13 68 294 329 389 449 1,54	Disorderly Conduct	3	29	75	64	59	43	273			
Nonviolent Family Offenses 2 5 17 12 10 12 12 Liquor Law Violations 0 7 54 79 110 160 42 Peeping Tom 0 0 0 0 0 0 0 0 Runaways 9 27 225 338 327 261 1,18 Trespass of Real Property 1 6 22 15 11 14 66 All Other Offenses 13 68 294 329 389 449 1,54	DUI	0	0	1	4	14	50	69			
Liquor Law Violations 0 7 54 79 110 160 47 Peeping Tom 0 0 0 0 0 0 0 0 0 0 0 0 0 0 0 0 0 0 0 0 0 0 0 0 0 0 0 0 0 0 0 0 0 0 0 0 0 0 0 0 0 0 0 0 0 0 0 0 0 0 0 0 0 0 0 0 0 0 0 0 0 0 0 0 0 0 0 0 0 0 0 0 0 0 0 0 0 0 0 0 0 0 0 0 0 0 0 0 0 0 0 0 0 0 0	Drunkenness	0	0	8	4	5	14	31			
Peeping Tom 0 0 0 0 0 0 0 0 0 0 0 0 0 0 0 0 0 0 0 0 0 0 0 0 0 0 0 0 0 0 0 0 0 0 0 0 0 0 0 0 0 0 0 0 0 0 0 0 0 0 0 0 0 0 0 0 0 0 0 0 0 0 0 0 0 0 0 0 0 0 0 0 0 0 0 0 0 0 0 0 0 0 0 0 0 0 0 0 0 0 0 0 0 0 0 0 0 0 0 0 0 0 0 0 0 <th< td=""><td>Nonviolent Family Offenses</td><td>2</td><td>5</td><td>17</td><td>12</td><td>10</td><td>12</td><td>58</td></th<>	Nonviolent Family Offenses	2	5	17	12	10	12	58			
Runaways 9 27 225 338 327 261 1,18 Trespass of Real Property 1 6 22 15 11 14 6 All Other Offenses 13 68 294 329 389 449 1,54	Liquor Law Violations	0	7	54	79	110	160	410			
Trespass of Real Property 1 6 22 15 11 14 6 All Other Offenses 13 68 294 329 389 449 1,54	Peeping Tom	0	0	0	0	0	0	0			
All Other Offenses 13 68 294 329 389 449 1,54	Runaways	9	27	225	338	327	261	1,187			
	Trespass of Real Property	1	6	22	15	11	14	69			
	All Other Offenses	13	68	294	329	389	449	1,542			
	Total	110	479	1,720	1,740	1,856	2,030	7,935			

Juvenile Arrests by Age

Statewide Arrest Profile

	20	12	20	2013 2		2014 20		15 20		16
Offense	Adult	Juvenile	Adult	Juvenile	Adult	Juvenile	Adult	Juvenile	Adult	Juvenile
Murder	19	1	19	0	15	1	19	0	27	0
Neg. Manslaughter	1	0	2	0	2	0	5	1	1	0
Rape	83	8	71	17	69	12	86	14	84	22
Robbery	83	17	94	13	82	10	106	8	82	10
Aggravated Assault	1,147	141	1,190	126	1,108	81	1,202	132	1,238	108
Burglary/B&E	790	282	777	259	696	290	760	261	745	185
Larceny/Theft	4,077	1,844	3,982	1,455	4,056	1,360	4,125	1,301	3,703	1,076
Motor Vehicle Theft	123	74	106	76	123	84	146	75	154	71
Arson	22	57	24	36	26	37	23	41	25	23
Simple Assault	4,299	899	4,175	784	3,956	769	4,067	780	3,929	759
Intimidation	257	33	231	41	246	40	283	28	274	53
Bribery	1	0	1	0	2	0	1	0	0	0
Counterfeiting/Forgery	157	4	163	6	124	3	114	1	134	1
Destruction of Property	737	421	662	327	673	379	622	388	572	320
Drug/Narcotic Viol.	5,860	1,034	6,699	912	6,527	885	7,439	886	8,599	962
Drug Equipment Viol.	2,006	356	2,141	350	2,282	364	2,423	357	2,679	334
Embezzlement	50	1	50	2	58	2	45	3	49	5
Extortion/Blackmail	3	0	3	1	3	1	4	1	10	1
Fraud Offenses	312	25	294	22	277	34	271	31	250	38
Gambling Offenses	0	0	32	0	0	0	0	0	0	0
Kidnapping/Abduction	30	1	59	2	41	6	58	4	50	3
Pornography	18	14	25	10	23	11	36	29	30	20
Prostitution Offenses	27	0	13	1	17	0	19	0	20	0
Sodomy	10	13	10	6	7	14	19	8	12	9
Sexual Assault w/Object	13	2	17	10	15	8	13	5	13	5
Fondling	160	66	139	55	122	70	127	50	133	54
Incest	5	2	2	1	2	2	3	1	4	3
Statutory Rape	34	0	28	0	31	1	33	4	26	6
Stolen Property	176	46	218	33	196	35	245	57	234	39
Weapon Law Violations	395	132	317	119	268	86	262	99	261	108
Bad Checks	89	0	62	1	60	0	63	2	45	0
Curfew/Loiter/Vagrancy	8	378	9	338	21	279	14	203	10	81
Disorderly Conduct	1,787	403	1,716	298	1,400	266	1,363	353	1,385	273
DUI	9,023	118	8,039	90	7,371	74	7,318	69	7,251	69
Drunkenness	410	72	400	112	308	64	245	52	240	31
Nonviolent Family	704	8	726	8	875	40	909	58	812	58
Liquor Law Violations	3,001	1,025	2,405	762	1,872	605	1,606	610	1,131	410
Peeping Tom	3	. 0	. 1	2	3	0	3	0	. 4	0
Runaway	0	1,340	0	1,030	0	1,138	0	1,254	0	1,187
Trespass	685	119	662	87	663	, 81	678	87	811	69
All Other Offenses	18,007	2,343			17,225	2,182		2,011	16,560	1,542
Total	54,612		53,204		50,845		51,689	9,264	51,587	7,935
	. ,	,		.,		.,	,		. ,	,
Total Arrests	65,891		62,914		60,159		60,953		59,522	
Statewide Arrest Profil	e			page	ə 65			201	6 Crime I	In Idaho

Adult/Juvenile Arrests—5 Year Trend