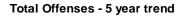
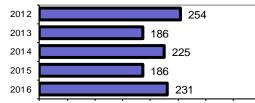
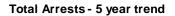
### **Buhl Police Department**

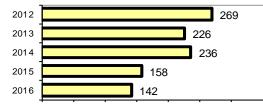
Population:	4,305
County:	Twin Falls

			Offe	nses	Arre	ests
		Group "A" Offenses	# Reported	# Cleared	Adult	Juvenile
		Murder	0	0	0	0
Offense Overview		Negligent Manslaughter	0	0	0	0
<ul> <li>Offense total</li> </ul>	231	Rape	1	0	0	0
<ul> <li>% change from 2015</li> </ul>	24.2	Robbery	0	0	2	0
<ul> <li># of cleared offenses</li> </ul>	71	Aggravated Assault	4	1	1	1
<ul> <li>Percent cleared</li> </ul>	30.7	Burglary	16	1	1	0
		Larceny	73	13	9	3
<ul> <li>Group "A" Crime Rate</li> </ul>		Motor Vehicle Theft	2	0	1	0
per 100,000 population	5365.9	Arson	0	0	0	0
		Simple Assault	50	19	8	1
<ul> <li>Summary based reportir</li> </ul>	ng	Intimidation	0	0	0	0
crime rate per 100,000		Bribery	0	0	0	0
population is calculated		Counterfeiting/Forgery	6	1	1	0
for other state crime		Vandalism	31	7	5	0
comparisons only.	2230.0	Drug/Narcotics	11	9	7	3
		Drug Equipment	17	14	5	0
		Embezzlement	0	0	0	0
		Extortion/Blackmail	1	0	0	0
Arrest Overview		Fraud	9	2	1	0
<ul> <li>Arrest total</li> </ul>	142	Gambling	0	0	0	0
<ul> <li>% change from 2015</li> </ul>	-10.1	Kidnapping	1	0	0	0
<ul> <li>Adult arrest total</li> </ul>	124	Pornography	0	0	0	0
<ul> <li>Juvenile arrest total</li> </ul>	18	Prostitution	0	0	0	0
		Sodomy	0	0	0	0
<ul> <li>Arrest Rate per</li> </ul>		Sexual Assault w/Object	0	0	0	0
100,000 population	3298.5	Fondling	2	2	2	0
		Incest	0	0	0	0
		Statutory Rape	0	0	0	0
		Stolen Property	0	0	0	0
		Weapon Law Violation	7	2	0	0
		Total Group "A"	231	71	43	8









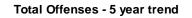
Agency/County I	nformation

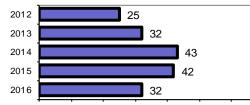
	Arrests			
Group "B" Arrests	Adult	Juvenile		
Bad Checks	0	0		
Curfew/Vagrancy	0	0		
Disorderly Conduct	1	0		
DUI	3	0		
Drunkenness	0	0		
Family Offense-nonviolent	21	0		
Liquor Law Violation	1	3		
Peeping Tom	0	0		
Runaways	0	2		
Trespass	0	0		
All Other Offenses	55	5		
Total Group "B"	81	10		

## Filer Police Department

Population:	2,724
County:	Twin Falls

			Offe	nses	Arre	ests
		Group "A" Offenses	# Reported	# Cleared	Adult	Juvenile
		Murder	0	0	0	0
Offense Overview		Negligent Manslaughter	0	0	0	0
<ul> <li>Offense total</li> </ul>	32	Rape	0	0	0	0
<ul> <li>% change from 2015</li> </ul>	-23.8	Robbery	0	0	0	0
<ul> <li># of cleared offenses</li> </ul>	20	Aggravated Assault	0	0	0	0
<ul> <li>Percent cleared</li> </ul>	62.5	Burglary	3	0	0	1
		Larceny	8	2	1	1
<ul> <li>Group "A" Crime Rate</li> </ul>		Motor Vehicle Theft	1	1	0	0
per 100,000 population	1174.7	Arson	0	0	0	0
		Simple Assault	6	6	4	0
<ul> <li>Summary based reportin</li> </ul>	g	Intimidation	0	0	0	0
crime rate per 100,000		Bribery	0	0	0	0
population is calculated		Counterfeiting/Forgery	0	0	0	0
for other state crime		Vandalism	4	1	0	0
comparisons only.	440.5	Drug/Narcotics	5	5	5	0
		Drug Equipment	3	3	3	0
		Embezzlement	0	0	0	0
		Extortion/Blackmail	0	0	0	0
Arrest Overview		Fraud	0	0	0	0
<ul> <li>Arrest total</li> </ul>	38	Gambling	0	0	0	0
<ul> <li>% change from 2015</li> </ul>	-41.5	Kidnapping	0	0	0	0
<ul> <li>Adult arrest total</li> </ul>	32	Pornography	0	0	0	0
<ul> <li>Juvenile arrest total</li> </ul>	6	Prostitution	0	0	0	0
		Sodomy	0	0	0	0
<ul> <li>Arrest Rate per</li> </ul>		Sexual Assault w/Object		0	0	0
100,000 population	1395.0	Fondling	0	0	0	0
		Incest	0	0	0	0
		Statutory Rape	1	1	1	0
		Stolen Property	0	0	0	0
		Weapon Law Violation	1	1	1	0
		Total Group "A"	32	20	15	2





Total Arrests - 5 year trend



Agency/County Information

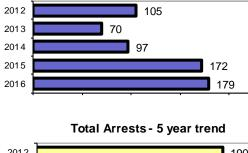
	Arrests				
Group "B" Arrests	Adult	Juvenile			
Bad Checks	0	0			
Curfew/Vagrancy	0	0			
Disorderly Conduct	2	1			
DUI	4	0			
Drunkenness	0	0			
Family Offense-nonviolent	0	0			
Liquor Law Violation	2	0			
Peeping Tom	0	0			
Runaways	0	1			
Trespass	0	0			
All Other Offenses	9	2			
Total Group "B"	17	4			

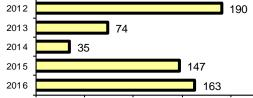
## Kimberly-Hansen Police Department

Population: 3,680 County: Twin Falls

			Offe	nses	Arre	ests
		Group "A" Offenses	# Reported	# Cleared	Adult	Juvenile
		Murder	0	0	0	0
Offense Overview		Negligent Manslaughter	0	0	0	0
<ul> <li>Offense total</li> </ul>	179	Rape	0	0	0	0
<ul> <li>% change from 2015</li> </ul>	4.1	Robbery	0	0	0	0
<ul> <li># of cleared offenses</li> </ul>	115	Aggravated Assault	8	7	5	1
<ul> <li>Percent cleared</li> </ul>	64.2	Burglary	13	0	0	0
		Larceny	23	10	4	4
<ul> <li>Group "A" Crime Rate</li> </ul>		Motor Vehicle Theft	4	1	0	0
per 100,000 population	4864.1	Arson	0	0	0	0
		Simple Assault	15	12	7	1
<ul> <li>Summary based reporting</li> </ul>	ig	Intimidation	0	0	1	0
crime rate per 100,000		Bribery	0	0	0	0
population is calculated		Counterfeiting/Forgery	2	1	0	0
for other state crime		Vandalism	7	2	0	3
comparisons only.	1304.3	Drug/Narcotics	41	36	28	5
		Drug Equipment	48	43	22	2
		Embezzlement	0	0	0	0
		Extortion/Blackmail	1	0	0	0
Arrest Overview		Fraud	4	1	0	0
<ul> <li>Arrest total</li> </ul>	163	Gambling	0	0	0	0
<ul> <li>% change from 2015</li> </ul>	10.9	Kidnapping	0	0	0	0
<ul> <li>Adult arrest total</li> </ul>	132	Pornography	2	1	0	0
<ul> <li>Juvenile arrest total</li> </ul>	31	Prostitution	0	0	0	0
		Sodomy	0	0	0	0
<ul> <li>Arrest Rate per</li> </ul>		Sexual Assault w/Object	0	0	0	0
100,000 population	4429.3	Fondling	1	0	0	0
		Incest	0	0	0	0
		Statutory Rape	8	1	0	0
		Stolen Property	0	0	0	0
		Weapon Law Violation	2	0	0	0
		Total Group "A"	179	115	67	16

#### Total Offenses - 5 year trend





Agency/County Information

	Arrests				
Group "B" Arrests	Adult	Juvenile			
Bad Checks	0	0			
Curfew/Vagrancy	0	0			
Disorderly Conduct	0	0			
DUI	31	1			
Drunkenness	0	0			
Family Offense-nonviolent	14	8			
Liquor Law Violation	11	1			
Peeping Tom	0	0			
Runaways	0	0			
Trespass	0	0			
All Other Offenses	9	5			
Total Group "B"	65	15			

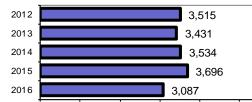
2016 Crime In Idaho

# Twin Falls Police Department

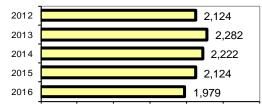
Population: 48,083 County: Twin Falls

			Offe	enses	Arre	ests
		Group "A" Offenses	# Reported	# Cleared	Adult	Juvenile
		Murder	5	4	3	0
Offense Overview		Negligent Manslaughter	0	0	0	0
<ul> <li>Offense total</li> </ul>	3,087	Rape	29	10	2	0
<ul> <li>% change from 2015</li> </ul>	-16.5	Robbery	10	4	2	0
<ul> <li># of cleared offenses</li> </ul>	1,386	Aggravated Assault	119	75	41	4
<ul> <li>Percent cleared</li> </ul>	44.9	Burglary	208	25	17	7
		Larceny	840	273	175	74
<ul> <li>Group "A" Crime Rate</li> </ul>		Motor Vehicle Theft	95	8	2	1
per 100,000 population	6420.1	Arson	6	0	0	0
		Simple Assault	479	326	82	20
<ul> <li>Summary based reporting</li> </ul>	g	Intimidation	47	19	2	1
crime rate per 100,000		Bribery	0	0	0	0
population is calculated		Counterfeiting/Forgery	39	8	5	0
for other state crime		Vandalism	361	54	14	9
comparisons only.	2728.6	Drug/Narcotics	445	353	363	38
		Drug Equipment	129	107	21	1
		Embezzlement	2	1	0	0
		Extortion/Blackmail	0	0	0	0
Arrest Overview		Fraud	114	33	9	0
<ul> <li>Arrest total</li> </ul>	1,979	Gambling	0	0	0	0
<ul> <li>% change from 2015</li> </ul>	-6.8	Kidnapping	4	1	1	0
<ul> <li>Adult arrest total</li> </ul>	1,660	Pornography	6	2	0	0
<ul> <li>Juvenile arrest total</li> </ul>	319	Prostitution	8	8	9	0
		Sodomy	0	0	0	0
<ul> <li>Arrest Rate per</li> </ul>		Sexual Assault w/Object	1	1	0	0
100,000 population	4115.8	Fondling	66	23	1	1
		Incest	0	0	0	0
		Statutory Rape	0	0	0	0
		Stolen Property	26	16	11	1
		Weapon Law Violation	48	35	8	13
		Total Group "A"	3,087	1,386	768	170

#### Total Offenses - 5 year trend



Total Arrests - 5 year trend



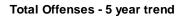
Agency/County Information

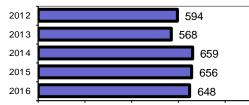
	Arrests			
Group "B" Arrests	Adult	Juvenile		
Bad Checks	6	0		
Curfew/Vagrancy	0	7		
Disorderly Conduct	39	4		
DUI	192	1		
Drunkenness	5	0		
Family Offense-nonviolent	17	15		
Liquor Law Violation	33	12		
Peeping Tom	0	0		
Runaways	0	38		
Trespass	19	0		
All Other Offenses	581	72		
Total Group "B"	892	149		

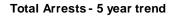
# Twin Falls County Sheriff

Population: 25,108 County: Twin Falls

			Offe	nses	Arre	ests
		Group "A" Offenses	# Reported	# Cleared	Adult	Juvenile
		Murder	0	0	0	0
Offense Overview		Negligent Manslaughter	0	0	0	0
<ul> <li>Offense total</li> </ul>	648	Rape	4	0	0	0
<ul> <li>% change from 2015</li> </ul>	-1.2	Robbery	2	1	1	0
<ul> <li># of cleared offenses</li> </ul>	222	Aggravated Assault	30	10	6	0
<ul> <li>Percent cleared</li> </ul>	34.3	Burglary	107	3	3	0
		Larceny	91	2	3	0
<ul> <li>Group "A" Crime Rate</li> </ul>		Motor Vehicle Theft	31	3	3	0
per 100,000 population	2580.9	Arson	1	0	0	0
		Simple Assault	62	31	12	6
<ul> <li>Summary based reporting</li> </ul>	g	Intimidation	6	0	1	0
crime rate per 100,000		Bribery	0	0	0	0
population is calculated		Counterfeiting/Forgery	3	0	0	0
for other state crime		Vandalism	44	11	3	0
comparisons only.	1059.4	Drug/Narcotics	115	73	72	6
		Drug Equipment	92	69	17	0
		Embezzlement	0	0	0	0
		Extortion/Blackmail	0	0	0	0
Arrest Overview		Fraud	18	1	0	1
<ul> <li>Arrest total</li> </ul>	293	Gambling	0	0	0	0
<ul> <li>% change from 2015</li> </ul>	0.0	Kidnapping	0	0	0	0
<ul> <li>Adult arrest total</li> </ul>	263	Pornography	1	0	0	0
<ul> <li>Juvenile arrest total</li> </ul>	30	Prostitution	0	0	0	0
		Sodomy	0	0	0	0
<ul> <li>Arrest Rate per</li> </ul>		Sexual Assault w/Object	0	0	0	0
100,000 population	1167.0	Fondling	25	10	0	3
		Incest	0	0	0	0
		Statutory Rape	0	0	0	0
		Stolen Property	6	3	1	1
		Weapon Law Violation	10	5	1	0
		Total Group "A"	648	222	123	17









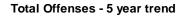
Agency/County	Information
Agency/County	mormation

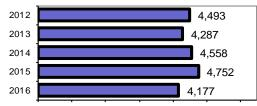
	Arrests		
Group "B" Arrests	Adult	Juvenile	
Bad Checks	0	0	
Curfew/Vagrancy	0	0	
Disorderly Conduct	1	0	
DUI	48	1	
Drunkenness	0	0	
Family Offense-nonviolent	5	0	
Liquor Law Violation	17	3	
Peeping Tom	0	0	
Runaways	0	3	
Trespass	6	0	
All Other Offenses	63	6	
Total Group "B"	140	13	

### **Twin Falls County Total**

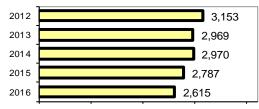
Population:	83,900
County:	Twin Falls

	•		Offe	nses	Δrrd	ae te
		Group "A" Offenses	Offenses # Reported # Cleared		Arrests Adult Juvenile	
		Murder	5	4	3	0
Offense Overview		Negligent Manslaughter	0	0	0	0
Offense total	4,177	Rape	34	10	2	0
% change from 2015	-12.1	Robbery	12	5	5	0
• # of cleared offenses	1,814	Aggravated Assault	161	93	53	6
<ul> <li>Percent cleared</li> </ul>	43.4	Burglary	347	29	21	8
		Larceny	1,035	300	192	82
<ul> <li>Group "A" Crime Rate</li> </ul>		Motor Vehicle Theft	133	13	6	1
per 100,000 population	4978.5	Arson	7	0	0	0
F - · · · · · · · F - F - · · · · · · ·		Simple Assault	612	394	113	28
<ul> <li>Summary based reportir</li> </ul>	ng	Intimidation	53	19	4	1
crime rate per 100,000	0	Bribery	0	0	0	0
population is calculated		Counterfeiting/Forgery	50	10	6	0
for other state crime		Vandalism	447	75	22	12
comparisons only.	2066.7	Drug/Narcotics	617	476	475	52
		Drug Equipment	289	236	68	3
		Embezzlement	2	1	0	0
		Extortion/Blackmail	2	0	0	0
Arrest Overview		Fraud	145	37	10	1
<ul> <li>Arrest total</li> </ul>	2,615	Gambling	0	0	0	0
<ul> <li>% change from 2015</li> </ul>	-6.2	Kidnapping	5	1	1	0
<ul> <li>Adult arrest total</li> </ul>	2,211	Pornography	9	3	0	0
<ul> <li>Juvenile arrest total</li> </ul>	404	Prostitution	8	8	9	0
		Sodomy	0	0	0	0
<ul> <li>Arrest Rate per</li> </ul>		Sexual Assault w/Object		1	0	0
100,000 population	3116.8	Fondling	94	35	3	4
		Incest	0	0	0	0
		Statutory Rape	9	2	1	0
		Stolen Property	32	19	12	2
		Weapon Law Violation	68	43	10	13
		Total Group "A"	4,177	1,814	1,016	213





Total Arrests - 5 year trend



Group "B" Arrests	Adult	Juvenile
Bad Checks	6	0
Curfew/Vagrancy	0	7
Disorderly Conduct	43	5
DUI	278	3
Drunkenness	5	0
Family Offense-nonviolent	57	23
Liquor Law Violation	64	19
Peeping Tom	0	0
Runaways	0	44
Trespass	25	0
All Other Offenses	717	90
Total Group "B"	1,195	191

Agency/County Information

Arrests