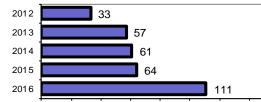
## Cascade Police Department

Population: County: 941

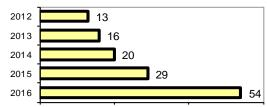
Valley

			Offenses		Arre	Arrests	
		Group "A" Offenses	# Reported # Cleared		Adult	Juvenile	
		Murder	0	0	0	0	
Offense Overview		Negligent Manslaughter	0	0	0	0	
<ul> <li>Offense total</li> </ul>	111	Rape	2	2	1	0	
<ul> <li>% change from 2015</li> </ul>	73.4	Robbery	0	0	0	0	
<ul> <li># of cleared offenses</li> </ul>	50	Aggravated Assault	2	2	1	0	
<ul> <li>Percent cleared</li> </ul>	45.0	Burglary	24	6	4	0	
		Larceny	21	2	2	0	
<ul> <li>Group "A" Crime Rate</li> </ul>		Motor Vehicle Theft	2	0	0	0	
per 100,000 population	11796.0	Arson	0	0	0	0	
		Simple Assault	7	6	3	0	
<ul> <li>Summary based reporting</li> </ul>	ng	Intimidation	4	3	0	0	
crime rate per 100,000		Bribery	0	0	0	0	
population is calculated		Counterfeiting/Forgery	3	0	0	0	
for other state crime		Vandalism	17	6	5	0	
comparisons only.	5419.8	Drug/Narcotics	12	10	7	0	
		Drug Equipment	11	11	5	0	
		Embezzlement	0	0	0	0	
		Extortion/Blackmail	0	0	0	0	
Arrest Overview		Fraud	1	0	0	0	
<ul> <li>Arrest total</li> </ul>	54	Gambling	0	0	0	0	
<ul> <li>% change from 2015</li> </ul>	86.2	Kidnapping	0	0	0	0	
<ul> <li>Adult arrest total</li> </ul>	54	Pornography	0	0	0	0	
<ul> <li>Juvenile arrest total</li> </ul>	0	Prostitution	0	0	0	0	
		Sodomy	0	0	0	0	
<ul> <li>Arrest Rate per</li> </ul>		Sexual Assault w/Object	0	0	0	0	
100,000 population	5738.6	Fondling	1	0	0	0	
		Incest	0	0	0	0	
		Statutory Rape	0	0	0	0	
		Stolen Property	1	1	0	0	
		Weapon Law Violation	3	1	0	0	
		Total Group "A"	111	50	28	0	

#### Total Offenses - 5 year trend



Total Arrests - 5 year trend



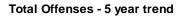
Agency/County Information

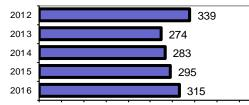
	Arrests		
Group "B" Arrests	Adult	Juvenile	
Bad Checks	0	0	
Curfew/Vagrancy	0	0	
Disorderly Conduct	0	0	
DUI	5	0	
Drunkenness	2	0	
Family Offense-nonviolent	0	0	
Liquor Law Violation	0	0	
Peeping Tom	0	0	
Runaways	0	0	
Trespass	0	0	
All Other Offenses	19	0	
Total Group "B"	26	0	

# McCall Police Department

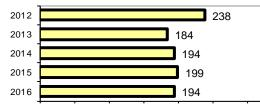
Population:	3,139
County:	Valley

			Offenses		Arre	ests
		Group "A" Offenses	# Reported # Cleared		Adult	Juvenile
		Murder	0	0	0	0
Offense Overview		Negligent Manslaughter	0	0	0	0
<ul> <li>Offense total</li> </ul>	315	Rape	3	3	0	0
<ul> <li>% change from 2015</li> </ul>	6.8	Robbery	0	0	0	0
<ul> <li># of cleared offenses</li> </ul>	147	Aggravated Assault	10	8	2	0
<ul> <li>Percent cleared</li> </ul>	46.7	Burglary	28	9	5	3
		Larceny	67	11	5	1
<ul> <li>Group "A" Crime Rate</li> </ul>		Motor Vehicle Theft	0	0	0	0
per 100,000 population	10035.0	Arson	0	0	0	0
		Simple Assault	56	41	17	1
<ul> <li>Summary based reporting</li> </ul>	ng	Intimidation	2	1	0	0
crime rate per 100,000		Bribery	0	0	0	0
population is calculated		Counterfeiting/Forgery	2	2	2	0
for other state crime		Vandalism	45	10	2	0
comparisons only.	3440.6	Drug/Narcotics	38	29	22	1
		Drug Equipment	30	24	6	0
		Embezzlement	0	0	0	0
		Extortion/Blackmail	0	0	0	0
Arrest Overview		Fraud	23	2	0	0
<ul> <li>Arrest total</li> </ul>	194	Gambling	0	0	0	0
<ul> <li>% change from 2015</li> </ul>	-2.5	Kidnapping	2	1	0	0
<ul> <li>Adult arrest total</li> </ul>	179	Pornography	1	1	0	1
<ul> <li>Juvenile arrest total</li> </ul>	15	Prostitution	0	0	0	0
		Sodomy	0	0	0	0
<ul> <li>Arrest Rate per</li> </ul>		Sexual Assault w/Object	1	0	0	0
100,000 population	6180.3	Fondling	2	1	0	1
		Incest	0	0	0	0
		Statutory Rape	0	0	0	0
		Stolen Property	2	1	0	0
		Weapon Law Violation	3	3	2	1
		Total Group "A"	315	147	63	9





Total Arrests - 5 year trend



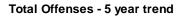
Agency/County Info	ormation
--------------------	----------

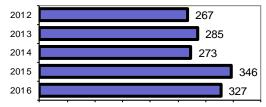
	Arrests		
Group "B" Arrests	Adult	Juvenile	
Bad Checks	0	0	
Curfew/Vagrancy	0	0	
Disorderly Conduct	0	0	
DUI	44	0	
Drunkenness	9	0	
Family Offense-nonviolent	0	0	
Liquor Law Violation	3	1	
Peeping Tom	0	0	
Runaways	0	0	
Trespass	4	0	
All Other Offenses	56	5	
Total Group "B"	116	6	

## Valley County Sheriff

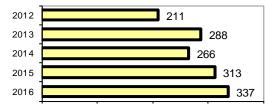
Population:	6,154
County:	Valley

				nses	Arre	ests
		Group "A" Offenses	# Reported	# Cleared	Adult	Juvenile
		Murder	0	0	0	0
Offense Overview		Negligent Manslaughter	0	0	0	0
<ul> <li>Offense total</li> </ul>	327	Rape	4	1	0	0
<ul> <li>% change from 2015</li> </ul>	-5.5	Robbery	0	0	0	0
<ul> <li># of cleared offenses</li> </ul>	196	Aggravated Assault	7	5	2	1
<ul> <li>Percent cleared</li> </ul>	59.9	Burglary	19	2	2	0
		Larceny	48	7	0	0
<ul> <li>Group "A" Crime Rate</li> </ul>		Motor Vehicle Theft	2	0	0	0
per 100,000 population	5313.6	Arson	0	0	0	0
		Simple Assault	31	29	15	0
<ul> <li>Summary based reporting</li> </ul>	ig	Intimidation	6	3	0	0
crime rate per 100,000		Bribery	0	0	0	0
population is calculated		Counterfeiting/Forgery	1	0	0	0
for other state crime		Vandalism	26	4	1	0
comparisons only.	1300.0	Drug/Narcotics	74	70	52	2
		Drug Equipment	76	72	16	0
		Embezzlement	0	0	0	0
		Extortion/Blackmail	0	0	0	0
Arrest Overview		Fraud	27	1	1	0
<ul> <li>Arrest total</li> </ul>	337	Gambling	0	0	0	0
<ul> <li>% change from 2015</li> </ul>	7.7	Kidnapping	1	0	0	0
<ul> <li>Adult arrest total</li> </ul>	325	Pornography	0	0	0	0
<ul> <li>Juvenile arrest total</li> </ul>	12	Prostitution	0	0	0	0
		Sodomy	0	0	0	0
<ul> <li>Arrest Rate per</li> </ul>		Sexual Assault w/Object	0	0	0	0
100,000 population	5476.1	Fondling	2	1	1	0
		Incest	0	0	0	0
		Statutory Rape	0	0	0	0
		Stolen Property	1	0	0	0
		Weapon Law Violation	2	1	2	0
		Total Group "A"	327	196	92	3





Total Arrests - 5 year trend



Agency/County Information

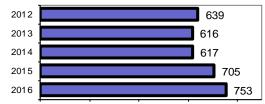
	Arrests		
Group "B" Arrests	Adult	Juvenile	
Bad Checks	0	0	
Curfew/Vagrancy	0	0	
Disorderly Conduct	0	0	
DUI	60	1	
Drunkenness	13	0	
Family Offense-nonviolent	0	0	
Liquor Law Violation	9	0	
Peeping Tom	0	0	
Runaways	0	0	
Trespass	3	1	
All Other Offenses	148	7	
Total Group "B"	233	9	

### Valley County Total

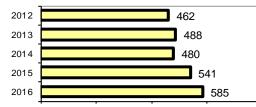
Population:	10,234
County:	Valley

			Offenses		Arrests	
		Group "A" Offenses	# Reported	# Cleared	Adult	Juvenile
		Murder	0	0	0	0
Offense Overview		Negligent Manslaughter	0	0	0	0
<ul> <li>Offense total</li> </ul>	753	Rape	9	6	1	0
<ul> <li>% change from 2015</li> </ul>	6.8	Robbery	0	0	0	0
<ul> <li># of cleared offenses</li> </ul>	393	Aggravated Assault	19	15	5	1
<ul> <li>Percent cleared</li> </ul>	52.2	Burglary	71	17	11	3
		Larceny	136	20	7	1
<ul> <li>Group "A" Crime Rate</li> </ul>		Motor Vehicle Theft	4	0	0	0
per 100,000 population	7357.8	Arson	0	0	0	0
		Simple Assault	94	76	35	1
<ul> <li>Summary based reportin</li> </ul>	g	Intimidation	12	7	0	0
crime rate per 100,000		Bribery	0	0	0	0
population is calculated		Counterfeiting/Forgery	6	2	2	0
for other state crime		Vandalism	88	20	8	0
comparisons only.	2335.4	Drug/Narcotics	124	109	81	3
		Drug Equipment	117	107	27	0
		Embezzlement	0	0	0	0
		Extortion/Blackmail	0	0	0	0
Arrest Overview		Fraud	51	3	1	0
<ul> <li>Arrest total</li> </ul>	585	Gambling	0	0	0	0
<ul> <li>% change from 2015</li> </ul>	8.1	Kidnapping	3	1	0	0
<ul> <li>Adult arrest total</li> </ul>	558	Pornography	1	1	0	1
<ul> <li>Juvenile arrest total</li> </ul>	27	Prostitution	0	0	0	0
		Sodomy	0	0	0	0
<ul> <li>Arrest Rate per</li> </ul>		Sexual Assault w/Object	1	0	0	0
100,000 population	5716.2	Fondling	5	2	1	1
		Incest	0	0	0	0
		Statutory Rape	0	0	0	0
		Stolen Property	4	2	0	0
		Weapon Law Violation	8	5	4	1
		Total Group "A"	753	393	183	12

#### Total Offenses - 5 year trend



Total Arrests - 5 year trend



Agency/County Information

	Arrests		
Group "B" Arrests	Adult	Juvenile	
Bad Checks	0	0	
Curfew/Vagrancy	0	0	
Disorderly Conduct	0	0	
DUI	109	1	
Drunkenness	24	0	
Family Offense-nonviolent	0	0	
Liquor Law Violation	12	1	
Peeping Tom	0	0	
Runaways	0	0	
Trespass	7	1	
All Other Offenses	223	12	
Total Group "B"	375	15	