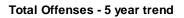
Agency 2016 Crime Report

Weiser Police Department

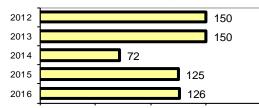
Population: 5,281 County: Washington

			Offenses		Arrests	
		Group "A" Offenses	# Reported	# Cleared	Adult	Juvenile
		Murder	0	0	0	0
Offense Overview		Negligent Manslaughter	0	0	0	0
 Offense total 	188	Rape	3	2	1	1
 % change from 2015 	-2.6	Robbery	0	0	0	0
 # of cleared offenses 	93	Aggravated Assault	3	1	6	1
 Percent cleared 	49.5	Burglary	15	2	4	1
		Larceny	52	12	7	3
 Group "A" Crime Rate 		Motor Vehicle Theft	3	0	0	0
per 100,000 population	3559.9	Arson	0	0	0	0
		Simple Assault	17	13	3	2
 Summary based reportir 	ng	Intimidation	0	0	0	0
crime rate per 100,000		Bribery	0	0	0	0
population is calculated		Counterfeiting/Forgery	0	0	0	0
for other state crime		Vandalism	9	0	0	0
comparisons only.	1439.1	Drug/Narcotics	36	30	32	1
		Drug Equipment	36	30	11	0
		Embezzlement	0	0	0	0
		Extortion/Blackmail	0	0	0	0
Arrest Overview		Fraud	10	2	0	0
 Arrest total 	126	Gambling	0	0	0	0
 % change from 2015 	0.8	Kidnapping	0	0	0	0
 Adult arrest total 	111	Pornography	0	0	0	0
 Juvenile arrest total 	15	Prostitution	0	0	0	0
		Sodomy	0	0	0	0
 Arrest Rate per 		Sexual Assault w/Object	0	0	0	0
100,000 population	2385.9	Fondling	0	0	0	0
		Incest	0	0	0	0
		Statutory Rape	1	1	0	0
		Stolen Property	3	0	0	0
		Weapon Law Violation	0	0	0	0
		Total Group "A"	188	93	64	9





Total Arrests - 5 year trend



Agency/County Information

	Arrests	
Group "B" Arrests	Adult	Juvenile
Bad Checks	0	0
Curfew/Vagrancy	0	0
Disorderly Conduct	0	0
DUI	18	0
Drunkenness	0	0
Family Offense-nonviolent	25	2
Liquor Law Violation	4	2
Peeping Tom	0	0
Runaways	0	2
Trespass	0	0
All Other Offenses	0	0
Total Group "B"	47	6

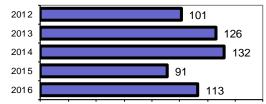
Agency 2016 Crime Report

Washington County Sheriff

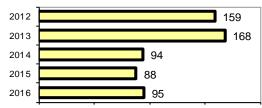
Population: 4,723 County: Washington

0	•				-	
			Offenses		Arrests	
		Group "A" Offenses	# Reported	# Cleared	Adult	Juvenile
		Murder	0	0	0	0
Offense Overview		Negligent Manslaughter	0	0	0	0
 Offense total 	113	Rape	1	1	0	0
 % change from 2015 	24.2	Robbery	0	0	0	0
 # of cleared offenses 	54	Aggravated Assault	1	0	0	0
 Percent cleared 	47.8	Burglary	13	7	4	18
		Larceny	33	6	2	1
 Group "A" Crime Rate 		Motor Vehicle Theft	0	0	0	0
per 100,000 population	2392.5	Arson	0	0	0	0
		Simple Assault	2	1	0	0
 Summary based reportir 	ng	Intimidation	0	0	0	0
crime rate per 100,000		Bribery	0	0	0	0
population is calculated		Counterfeiting/Forgery	1	0	0	0
for other state crime		Vandalism	6	2	0	0
comparisons only.	1016.3	Drug/Narcotics	20	17	7	0
		Drug Equipment	19	19	18	1
		Embezzlement	0	0	0	0
		Extortion/Blackmail	0	0	0	0
Arrest Overview		Fraud	10	0	0	0
 Arrest total 	95	Gambling	0	0	0	0
 % change from 2015 	8.0	Kidnapping	0	0	0	0
 Adult arrest total 	70	Pornography	0	0	0	0
 Juvenile arrest total 	25	Prostitution	0	0	0	0
		Sodomy	6	0	0	0
 Arrest Rate per 		Sexual Assault w/Object	0	0	0	0
100,000 population	2011.4	Fondling	0	0	0	0
		Incest	0	0	0	0
		Statutory Rape	0	0	0	1
		Stolen Property	0	0	0	0
		Weapon Law Violation	1	1	1	0
		Total Group "A"	113	54	32	21

Total Offenses - 5 year trend



Total Arrests - 5 year trend



Agency/County Information

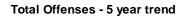
	Arrests	
Group "B" Arrests	Adult	Juvenile
Bad Checks	0	0
Curfew/Vagrancy	0	0
Disorderly Conduct	0	0
DUI	7	0
Drunkenness	0	0
Family Offense-nonviolent	24	4
Liquor Law Violation	5	0
Peeping Tom	0	0
Runaways	0	0
Trespass	1	0
All Other Offenses	1	0
Total Group "B"	38	4

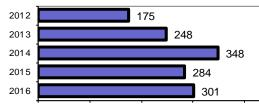
Agency 2016 Crime Report

Washington County Total

Population: 10,004 County: Washington

			Offenses		Arrests	
		Group "A" Offenses	# Reported	# Cleared	Adult	Juvenile
		Murder	0	0	0	0
Offense Overview		Negligent Manslaughter	0	0	0	0
 Offense total 	301	Rape	4	3	1	1
 % change from 2015 	6.0	Robbery	0	0	0	0
 # of cleared offenses 	147	Aggravated Assault	4	1	6	1
 Percent cleared 	48.8	Burglary	28	9	8	19
		Larceny	85	18	9	4
 Group "A" Crime Rate 		Motor Vehicle Theft	3	0	0	0
per 100,000 population	3008.8	Arson	0	0	0	0
		Simple Assault	19	14	3	2
 Summary based reportir 	ıg	Intimidation	0	0	0	0
crime rate per 100,000		Bribery	0	0	0	0
population is calculated		Counterfeiting/Forgery	1	0	0	0
for other state crime		Vandalism	15	2	0	0
comparisons only.	1239.5	Drug/Narcotics	56	47	39	1
		Drug Equipment	55	49	29	1
		Embezzlement	0	0	0	0
		Extortion/Blackmail	0	0	0	0
Arrest Overview		Fraud	20	2	0	0
 Arrest total 	221	Gambling	0	0	0	0
 % change from 2015 	3.8	Kidnapping	0	0	0	0
 Adult arrest total 	181	Pornography	0	0	0	0
 Juvenile arrest total 	40	Prostitution	0	0	0	0
		Sodomy	6	0	0	0
 Arrest Rate per 		Sexual Assault w/Object	0	0	0	0
100,000 population	2209.1	Fondling	0	0	0	0
		Incest	0	0	0	0
		Statutory Rape	1	1	0	1
		Stolen Property	3	0	0	0
		Weapon Law Violation	1	1	1	0
		Total Group "A"	301	147	96	30





Total Arrests - 5 year trend



Agency/County Information

	Arrests		
Group "B" Arrests	Adult	Juvenile	
Bad Checks	0	0	
Curfew/Vagrancy	0	0	
Disorderly Conduct	0	0	
DUI	25	0	
Drunkenness	0	0	
Family Offense-nonviolent	49	6	
Liquor Law Violation	9	2	
Peeping Tom	0	0	
Runaways	0	2	
Trespass	1	0	
All Other Offenses	1	0	
Total Group "B"	85	10	