BOISE Police Department

Population: 225,677 County: Ada

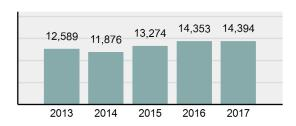
•	Offense Total	14,394
•	% change from 2016	0.29%
•	# of cleared offenses	5,377
•	Percent Cleared	37.36%
•	Group "A" Crime Rate per 100,000 population	6,378.14
•	Summary based reporting crime rate per 100,000 populated is calculated for other state crime comparisons only.	2,777.42

Arrest Overview

Offense Overview

•	Arrest Total	6,570
•	% change from 2016	-7.92%
•	Adult Arrest total	5,241
•	Juvenile Arrest total	1,329
•	Arrest Rate per 100,000 population	2,911.24

Total Offenses - 5 year trend



6	6,449	6,321	7,059	7,135	6,570
2	2013	2014	2015	2016	2017

	Offenses		Arre	ests
Group "A" Offenses	# Reported	# Cleared	Adult	Juvenile
Murder	2	2	1	0
Negligent Manslaughter	1	1	0	0
Rape	101	43	9	14
Sodomy	37	17	2	5
Sexual Assault w/Obj	39	18	2	6
Fondling	83	32	9	9
Aggravated Assault	452	249	136	23
Simple Assault	1,883	1,319	520	156
Intimidation	326	151	55	19
Kidnapping	34	14	3	0
Incest	0	0	0	0
Statutory Rape	10	7	4	0
Robbery	65	21	9	11
Burglary/Breaking and Entering	741	77	42	30
Larceny/Theft Offenses	4,505	832	561	174
Motor Vehicle Theft	361	55	23	16
Arson	41	8	3	5
Destruction Of Property	1,629	238	75	41
Counterfeiting/Forgery	215	18	10	1
Fraud Offenses	1,158	120	62	9
Embezzlement	33	16	13	0
Extortion/Blackmail	16	1	2	0
Bribery	1	0	0	0
Stolen Property Offenses	62	40	17	3
Drug/Narcotic Violations	1,251	1,008	854	117
Drug Equipment Violations	1,128	964	282	36
Gambling Offenses	0	0	0	0
Pornography/Obscene Material	56	18	7	9
Prostitution Offenses	14	4	0	0
Weapons Law Violations	150	104	26	8
Total Group "A"	14,394	5,377	2,727	692

	Arrests		
Group "B" Arrests	Adult	Juvenile	
Runaway	0	261	
Bad Checks	5	0	
Curfew/Loitering/Vagrancy Violations	0	15	
Disorderly Conduct	262	65	
DUI	787	6	
Drunkenness	89	0	
Family Offenses, Nonviolent	21	0	
Liquor Law Violations	216	29	
Peeping Tom	0	0	
Trespass of Real Property	229	31	
All Other Offenses	905	230	
Total Group "B"	2,514	637	

GARDEN CITY Police Department

Offense Overview

Population: 11,708 County: Ada

•	Offense Total	1,201
•	% change from 2016	-9.43%
•	# of cleared offenses	707
•	Percent Cleared	58.87%
•	Group "A" Crime Rate per 100,000 population	10,257.94
•	Summary based reporting crime rate per 100,000 populated is calculated for other state crime comparisons only.	3,664.16

	other state crime comparisons only.	
Arrest	t Overview	
•	Arrest Total	713

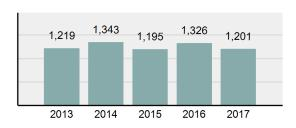
% change from 2016

Adult Arrest totalJuvenile Arrest total60

-5.94%

Arrest Rate per 100,000 6,089.85 population

Total Offenses - 5 year trend



1,040	1,036	844	758	713	
2013	2014	2015	2016	2017	

	Offenses		Arre	ests
Group "A" Offenses	# Reported	# Cleared	Adult	Juvenile
Murder	0	0	0	0
Negligent Manslaughter	0	0	0	0
Rape	6	4	1	0
Sodomy	1	0	0	0
Sexual Assault w/Obj	2	0	0	0
Fondling	14	7	2	1
Aggravated Assault	52	31	16	1
Simple Assault	224	205	51	6
Intimidation	9	5	0	0
Kidnapping	0	0	0	0
Incest	0	0	0	0
Statutory Rape	0	0	0	0
Robbery	7	3	0	0
Burglary/Breaking and Entering	65	13	8	0
Larceny/Theft Offenses	274	95	43	25
Motor Vehicle Theft	23	6	2	0
Arson	2	1	0	0
Destruction Of Property	96	27	9	1
Counterfeiting/Forgery	20	4	2	0
Fraud Offenses	69	8	5	0
Embezzlement	11	5	2	0
Extortion/Blackmail	2	0	0	0
Bribery	0	0	0	0
Stolen Property Offenses	9	6	3	0
Drug/Narcotic Violations	157	142	88	6
Drug Equipment Violations	154	142	88	3
Gambling Offenses	0	0	0	0
Pornography/Obscene Material	1	1	1	0
Prostitution Offenses	0	0	0	0
Weapons Law Violations	3	2	2	0
Total Group "A"	1,201	707	323	43

	Arre	ests
Group "B" Arrests	Adult	Juvenile
Runaway	0	0
Bad Checks	0	0
Curfew/Loitering/Vagrancy Violations	0	0
Disorderly Conduct	8	0
DUI	50	0
Drunkenness	6	0
Family Offenses, Nonviolent	1	0
Liquor Law Violations	6	3
Peeping Tom	0	0
Trespass of Real Property	11	0
All Other Offenses	248	14
Total Group "B"	330	17

MERIDIAN Police Department

Population: 99,241 County: Ada

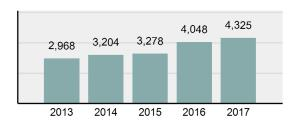
Offens	e Overview	
•	Offense Total	4,325
•	% change from 2016	6.84%
•	# of cleared offenses	2,026
•	Percent Cleared	46.84%
•	Group "A" Crime Rate per 100,000 population	4,358.08
•	Summary based reporting crime rate per 100,000 populated is calculated for other state crime comparisons only.	1,666.65

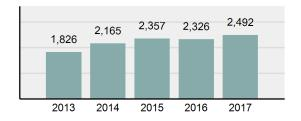
•	Offense Total	4,325
•	% change from 2016	6.84%
•	# of cleared offenses	2,026
•	Percent Cleared	46.84%
•	Group "A" Crime Rate per 100,000 population	4,358.08
•	Summary based reporting crime rate per 100,000 populated is calculated for other state crime comparisons only.	1,666.65
4	O	

Arrest Overview

•	Arrest Total	2,492
•	% change from 2016	7.14%
•	Adult Arrest total	1,743
•	Juvenile Arrest total	749
•	Arrest Rate per 100,000 population	2,511.06

Total Offenses - 5 year trend





	Offenses		Arrests	
Group "A" Offenses	# Reported	# Cleared	Adult	Juvenile
Murder	1	1	0	0
Negligent Manslaughter	0	0	0	0
Rape	23	17	0	5
Sodomy	8	6	0	3
Sexual Assault w/Obj	17	16	1	5
Fondling	32	22	3	5
Aggravated Assault	100	72	36	6
Simple Assault	524	299	162	55
Intimidation	72	27	14	4
Kidnapping	16	11	0	0
Incest	0	0	0	0
Statutory Rape	12	8	3	1
Robbery	12	6	3	3
Burglary/Breaking and Entering	217	30	11	14
Larceny/Theft Offenses	1,239	286	150	112
Motor Vehicle Theft	54	14	7	6
Arson	8	3	0	4
Destruction Of Property	297	72	11	16
Counterfeiting/Forgery	41	5	3	1
Fraud Offenses	408	41	18	7
Embezzlement	23	9	5	0
Extortion/Blackmail	5	0	0	0
Bribery	0	0	0	0
Stolen Property Offenses	35	28	8	6
Drug/Narcotic Violations	535	486	389	125
Drug Equipment Violations	561	513	141	44
Gambling Offenses	0	0	0	0
Pornography/Obscene Material	26	13	0	15
Prostitution Offenses	0	0	0	0
Weapons Law Violations	59	41	11	7
Total Group "A"	4,325	2,026	976	444

	Arrests		
Group "B" Arrests	Adult	Juvenile	
Runaway	0	68	
Bad Checks	0	0	
Curfew/Loitering/Vagrancy Violations	0	28	
Disorderly Conduct	48	31	
DUI	386	8	
Drunkenness	11	0	
Family Offenses, Nonviolent	8	0	
Liquor Law Violations	16	15	
Peeping Tom	0	0	
Trespass of Real Property	30	19	
All Other Offenses	268	136	
Total Group "B"	767	305	

ADA County Sheriff's Office

Population: 120,131 County: Ada

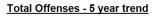
Offense Total	3,119
% change from 2016	4.21%
# of cleared offenses	1,785
Percent Cleared	57.23%
Group "A" Crime Rate per 100,000 population	2,596.33
Summary based reporting crime rate per 100,000 populated is calculated for other state crime comparisons only.	847.41
	% change from 2016 # of cleared offenses Percent Cleared Group "A" Crime Rate per 100,000 population Summary based reporting crime rate per 100,000 populated is calculated for other state crime

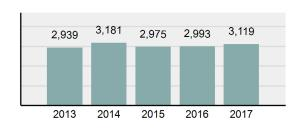
3,119
.21%
1,785
.23%
96.33
47.41

Arrest Overview

Offense Overview

•	Arrest Total	4,018
•	% change from 2016	-2.81%
•	Adult Arrest total	3,751
•	Juvenile Arrest total	267
•	Arrest Rate per 100,000 population	3,344.68





4,399	4,493	4,539	4,134	4,018	
2013	2014	2015	2016	2017	

	Offenses		Arrests	
Group "A" Offenses	# Reported	# Cleared	Adult	Juvenile
Murder	1	0	0	0
Negligent Manslaughter	0	0	0	0
Rape	25	17	3	3
Sodomy	19	6	1	1
Sexual Assault w/Obj	12	5	1	1
Fondling	16	7	2	2
Aggravated Assault	207	147	97	4
Simple Assault	462	281	126	22
Intimidation	70	23	14	0
Kidnapping	8	7	0	0
Incest	0	0	0	0
Statutory Rape	0	0	0	0
Robbery	9	5	6	1
Burglary/Breaking and Entering	154	43	25	2
Larceny/Theft Offenses	559	163	60	35
Motor Vehicle Theft	57	26	10	2
Arson	6	1	0	1
Destruction Of Property	208	67	20	9
Counterfeiting/Forgery	42	24	10	0
Fraud Offenses	92	39	25	2
Embezzlement	9	5	5	0
Extortion/Blackmail	3	0	0	0
Bribery	0	0	0	0
Stolen Property Offenses	17	15	5	0
Drug/Narcotic Violations	563	449	420	42
Drug Equipment Violations	524	428	96	7
Gambling Offenses	0	0	0	0
Pornography/Obscene Material	16	5	3	4
Prostitution Offenses	0	0	0	0
Weapons Law Violations	40	22	10	0
Total Group "A"	3,119	1,785	939	138

	Arrests		
Group "B" Arrests	Adult	Juvenile	
Runaway	0	50	
Bad Checks	1	0	
Curfew/Loitering/Vagrancy Violations	0	4	
Disorderly Conduct	15	1	
DUI	287	3	
Drunkenness	0	0	
Family Offenses, Nonviolent	18	0	
Liquor Law Violations	28	25	
Peeping Tom	0	0	
Trespass of Real Property	12	0	
All Other Offenses	2,451	46	
Total Group "B"	2,812	129	

Ada County Total

Offense Overview

Population: 456,757
County: Ada

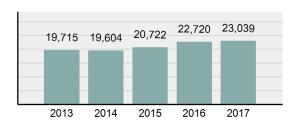
•	Offense Total	23,039
•	% change from 2016	1.4%
•	# of cleared offenses	9,895
•	Percent Cleared	42.95%
•	Group "A" Crime Rate per 100,000 population	5,044.04

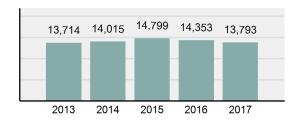
•	Summary based reporting crime rate per 100,000 populated is calculated for other state crime comparisons only.	2,051.20
	compansons only.	

Arrest Overview

•	Arrest Total	13,793
•	% change from 2016	-3.9%
•	Adult Arrest total	11,388
•	Juvenile Arrest total	2,405
•	Arrest Rate per 100,000 population	3,019.77

Total Offenses - 5 year trend





	Offenses		Arrests	
Group "A" Offenses	# Reported	# Cleared	Adult	Juvenile
Murder	4	3	1	0
Negligent Manslaughter	1	1	0	0
Rape	155	81	13	22
Sodomy	65	29	3	9
Sexual Assault w/Obj	70	39	4	12
Fondling	145	68	16	17
Aggravated Assault	811	499	285	34
Simple Assault	3,093	2,104	859	239
Intimidation	477	206	83	23
Kidnapping	58	32	3	0
Incest	0	0	0	0
Statutory Rape	22	15	7	1
Robbery	93	35	18	15
Burglary/Breaking and Entering	1,177	163	86	46
Larceny/Theft Offenses	6,577	1,376	814	346
Motor Vehicle Theft	495	101	42	24
Arson	57	13	3	10
Destruction Of Property	2,230	404	115	67
Counterfeiting/Forgery	318	51	25	2
Fraud Offenses	1,727	208	110	18
Embezzlement	76	35	25	0
Extortion/Blackmail	26	1	2	0
Bribery	1	0	0	0
Stolen Property Offenses	123	89	33	9
Drug/Narcotic Violations	2,506	2,085	1751	290
Drug Equipment Violations	2,367	2,047	607	90
Gambling Offenses	0	0	0	0
Pornography/Obscene Material	99	37	11	28
Prostitution Offenses	14	4	0	0
Weapons Law Violations	252	169	49	15
Total Group "A"	23,039	9,895	4,965	1,317

	Arrests		
Group "B" Arrests	Adult	Juvenile	
Runaway	0	379	
Bad Checks	6	0	
Curfew/Loitering/Vagrancy Violations	0	47	
Disorderly Conduct	333	97	
DUI	1,510	17	
Drunkenness	106	0	
Family Offenses, Nonviolent	48	0	
Liquor Law Violations	266	72	
Peeping Tom	0	0	
Trespass of Real Property	282	50	
All Other Offenses	3,872	426	
Total Group "B"	6,423	1,088	