Agency 2017 Crime Report

BONNERS FERRY Police Department

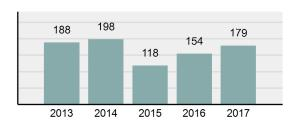
Population: 2,574
County: Boundary

Offense Overview				
•	Offense Total	179		
•	% change from 2016	16.23%		
•	# of cleared offenses	152		
•	Percent Cleared	84.92%		
•	Group "A" Crime Rate per 100,000 population	6,954.16		
•	Summary based reporting crime rate per 100,000 populated is calculated for other state crime comparisons only.	1,437.45		

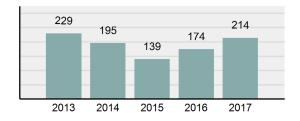
Arrest	OVATV	,iow

•	Arrest Total	214
•	% change from 2016	22.99%
•	Adult Arrest total	200
•	Juvenile Arrest total	14
•	Arrest Rate per 100,000	8,313.91

Total Offenses - 5 year trend



Total Arrests - 5 year trend



	Offenses		Arrests	
Group "A" Offenses	# Reported	# Cleared	Adult	Juvenile
Murder	0	0	0	0
Negligent Manslaughter	0	0	0	0
Rape	0	0	0	0
Sodomy	0	0	0	0
Sexual Assault w/Obj	0	0	0	0
Fondling	1	1	1	0
Aggravated Assault	5	2	2	0
Simple Assault	14	8	6	1
Intimidation	0	0	0	0
Kidnapping	0	0	0	0
Incest	0	0	0	0
Statutory Rape	0	0	0	0
Robbery	0	0	0	0
Burglary/Breaking and Entering	2	0	0	0
Larceny/Theft Offenses	29	15	13	2
Motor Vehicle Theft	0	0	0	0
Arson	1	1	1	0
Destruction Of Property	0	0	0	0
Counterfeiting/Forgery	0	0	0	0
Fraud Offenses	1	1	0	1
Embezzlement	0	0	0	0
Extortion/Blackmail	0	0	0	0
Bribery	0	0	0	0
Stolen Property Offenses	0	0	0	0
Drug/Narcotic Violations	68	66	69	7
Drug Equipment Violations	58	58	2	0
Gambling Offenses	0	0	0	0
Pornography/Obscene Material	0	0	0	0
Prostitution Offenses	0	0	0	0
Weapons Law Violations	0	0	0	0
Total Group "A"	179	152	94	11

	Arrests		
Group "B" Arrests	Adult	Juvenile	
Runaway	0	0	
Bad Checks	0	0	
Curfew/Loitering/Vagrancy Violations	6	0	
Disorderly Conduct	0	0	
DUI	39	1	
Drunkenness	1	0	
Family Offenses, Nonviolent	0	0	
Liquor Law Violations	0	0	
Peeping Tom	0	0	
Trespass of Real Property	0	0	
All Other Offenses	60	2	
Total Group "B"	106	3	

Agency 2017 Crime Report

BOUNDARY County Sheriff's Office

Population: 9,320 County: Boundary

Offense Overview			
•	Offense Total	69	
•	% change from 2016	-55.77%	
•	# of cleared offenses	40	
•	Percent Cleared	57.97%	
•	Group "A" Crime Rate per 100,000 population	740.34	
•	Summary based reporting crime rate per 100,000 populated is calculated for other state crime comparisons only.	311.16	

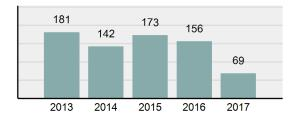
9	_
	Ī
%	
10	ļ
%	;
34	;
	l
6	,
	:
	ı
	ı
	ļ
	;
	1 1 1
14	Ι.

Arrest Overview

•	Arrest Total	41
•	% change from 2016	-14.58%
•	Adult Arrest total	39
•	Juvenile Arrest total	2
•	Arrest Rate per 100,000 population	439.91



Total Offenses - 5 year trend



47	54	52	48	41	
2013	2014	2015	2016	2017	

Total Arrests - 5 year trend

	Arrests		
Group "B" Arrests	Adult	Juvenile	
Runaway	0	0	
Bad Checks	0	0	
Curfew/Loitering/Vagrancy Violations	0	0	
Disorderly Conduct	0	0	
DUI	4	0	
Drunkenness	0	0	
Family Offenses, Nonviolent	0	0	
Liquor Law Violations	0	0	
Peeping Tom	0	0	
Trespass of Real Property	0	0	
All Other Offenses	8	0	
Total Group "B"	12	0	

Agency 2017 Crime Report

Boundary County Total

Offense Overview

Population: 11,894
County: Boundary

Arrests

•	Offense Total	248
•	% change from 2016	-20%
•	# of cleared offenses	192
•	Percent Cleared	77.42%
•	Group "A" Crime Rate per 100,000 population	2,085.08
•	Summary based reporting crime rate per 100,000 populated is calculated for other state crime comparisons only.	554.90

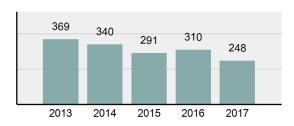
Group "A" Offenses	# Reported	# Cleared	Adult	Juvenile
Murder	1	1	1	0
Negligent Manslaughter	0	0	0	0
Rape	2	0	0	0
Sodomy	0	0	0	0
Sexual Assault w/Obj	0	0	0	0
Fondling	1	1	1	0
Aggravated Assault	11	7	4	1
Simple Assault	29	20	12	1
Intimidation	0	0	0	0
Kidnapping	0	0	0	0
Incest	2	1	0	1
Statutory Rape	3	1	0	0
Robbery	0	0	0	0
Burglary/Breaking and Entering	14	4	3	0
Larceny/Theft Offenses	36	16	13	2
Motor Vehicle Theft	0	0	2	0
Arson	2	2	2	0
Destruction Of Property	6	3	2	0
Counterfeiting/Forgery	0	0	0	0
Fraud Offenses	2	1	0	1
Embezzlement	0	0	0	0
Extortion/Blackmail	0	0	0	0
Bribery	0	0	0	0
Stolen Property Offenses	1	1	2	0
Drug/Narcotic Violations	77	74	77	7
Drug Equipment Violations	60	60	2	0
Gambling Offenses	0	0	0	0
Pornography/Obscene Material	1	0	0	0
Prostitution Offenses	0	0	0	0
Weapons Law Violations	0	0	0	0

Offenses

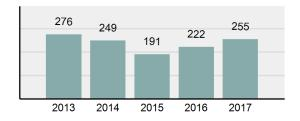
Arrest Overview

•	Arrest Total	255
•	% change from 2016	14.86%
•	Adult Arrest total	239
•	Juvenile Arrest total	16
•	Arrest Rate per 100,000 population	2,143.94

Total Offenses - 5 year trend



Total Arrests - 5 year trend



	Arrests	
Group "B" Arrests	Adult	Juvenile
Runaway	0	0
Bad Checks	0	0
Curfew/Loitering/Vagrancy Violations	6	0
Disorderly Conduct	0	0
DUI	43	1
Drunkenness	1	0
Family Offenses, Nonviolent	0	0
Liquor Law Violations	0	0
Peeping Tom	0	0
Trespass of Real Property	0	0
All Other Offenses	68	2
Total Group "B"	118	3

248

192

121

13

Total Group "A"