CALDWELL Police Department

Population: 54,345 County: Canyon

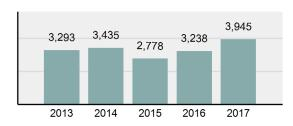
Offense Overview			
•	Offense Total	3,945	
•	% change from 2016	21.83%	
•	# of cleared offenses	2,073	
•	Percent Cleared	52.55%	
•	Group "A" Crime Rate per 100,000 population	7,259.18	
•	Summary based reporting crime rate per 100,000 populated is calculated for other state crime comparisons only.	2,410.53	

•	Offense Total	3,945
•	% change from 2016	21.83%
•	# of cleared offenses	2,073
•	Percent Cleared	52.55%
•	Group "A" Crime Rate per 100,000 population	7,259.18
•	Summary based reporting crime rate per 100,000 populated is calculated for other state crime comparisons only.	2,410.53

Arrest Overview

•	Arrest Total	2,132
•	% change from 2016	18.91%
•	Adult Arrest total	1,717
•	Juvenile Arrest total	415
•	Arrest Rate per 100,000 population	3,923.08

Total Offenses - 5 year trend



2,790					
	2,332	1,964	1,793	2,132	
2013	2014	2015	2016	2017	

	Offenses		Arrests	
Group "A" Offenses	# Reported	# Cleared	Adult	Juvenile
Murder	0	0	1	0
Negligent Manslaughter	1	1	0	0
Rape	3	3	0	0
Sodomy	0	0	0	0
Sexual Assault w/Obj	3	2	0	0
Fondling	31	25	8	6
Aggravated Assault	142	115	66	8
Simple Assault	478	424	213	63
Intimidation	27	22	11	0
Kidnapping	1	1	0	0
Incest	0	0	0	0
Statutory Rape	5	5	0	0
Robbery	7	2	2	2
Burglary/Breaking and Entering	291	47	28	33
Larceny/Theft Offenses	705	131	79	33
Motor Vehicle Theft	154	41	1	4
Arson	8	1	1	0
Destruction Of Property	699	114	25	23
Counterfeiting/Forgery	45	11	3	1
Fraud Offenses	151	19	6	2
Embezzlement	10	7	0	0
Extortion/Blackmail	1	0	0	0
Bribery	1	1	0	0
Stolen Property Offenses	59	19	14	2
Drug/Narcotic Violations	496	479	262	35
Drug Equipment Violations	563	543	334	37
Gambling Offenses	0	0	0	0
Pornography/Obscene Material	0	0	0	0
Prostitution Offenses	5	5	4	0
Weapons Law Violations	59	55	23	14
Total Group "A"	3,945	2,073	1,081	263

	Arrests		
Group "B" Arrests	Adult	Juvenile	
Runaway	0	87	
Bad Checks	1	0	
Curfew/Loitering/Vagrancy Violations	0	5	
Disorderly Conduct	183	15	
DUI	105	1	
Drunkenness	21	10	
Family Offenses, Nonviolent	85	3	
Liquor Law Violations	16	0	
Peeping Tom	0	0	
Trespass of Real Property	12	3	
All Other Offenses	213	28	
Total Group "B"	636	152	

MIDDLETON Police Department

Population: 7,486 County: Canyon

Arrests

Offense Overview			
•	Offense Total	165	
•	% change from 2016	36.36%	
•	# of cleared offenses	23	
•	Percent Cleared	13.94%	
•	Group "A" Crime Rate per 100,000 population	2,204.11	
•	Summary based reporting crime rate per 100,000 populated is calculated for other state crime comparisons only.	935.08	

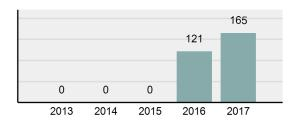
Group "A" Offenses	# Reported	# Cleared	Adult	Juvenile
Murder	0	0	0	0
Negligent Manslaughter	0	0	0	0
Rape	1	0	0	0
Sodomy	0	0	0	0
Sexual Assault w/Obj	2	0	0	0
Fondling	1	0	0	0
Aggravated Assault	4	3	3	0
Simple Assault	31	6	6	0
Intimidation	1	1	1	0
Kidnapping	0	0	0	0
Incest	0	0	0	0
Statutory Rape	0	0	0	0
Robbery	0	0	0	0
Burglary/Breaking and Entering	26	5	1	0
Larceny/Theft Offenses	37	3	4	0
Motor Vehicle Theft	2	0	0	0
Arson	0	0	0	0
Destruction Of Property	16	1	0	0
Counterfeiting/Forgery	0	0	0	0
Fraud Offenses	9	0	0	0
Embezzlement	0	0	0	0
Extortion/Blackmail	1	0	0	0
Bribery	0	0	0	0
Stolen Property Offenses	1	0	0	0
Drug/Narcotic Violations	17	3	2	0
Drug Equipment Violations	16	1	0	0
Gambling Offenses	0	0	0	0
Pornography/Obscene Material	0	0	0	0
	I	 		

Offenses

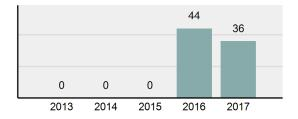
Arrest Overview

•	Arrest Total	36
•	% change from 2016	-18.18%
•	Adult Arrest total	36
•	Juvenile Arrest total	0
•	Arrest Rate per 100,000 population	480.90

Total Offenses - 5 year trend



<u>Total Arrests - 5 year trend</u>



	Arrests		
Group "B" Arrests	Adult	Juvenile	
Runaway	0	0	
Bad Checks	0	0	
Curfew/Loitering/Vagrancy Violations	0	0	
Disorderly Conduct	2	0	
DUI	14	0	
Drunkenness	0	0	
Family Offenses, Nonviolent	2	0	
Liquor Law Violations	0	0	
Peeping Tom	0	0	
Trespass of Real Property	0	0	
All Other Offenses	1	0	
Total Group "B"	19	0	

0

0

165

0

23

0

0

17

0

0

0

Prostitution Offenses

Total Group "A"

Weapons Law Violations

NAMPA Police Department

Population: 93,064
County: Canyon

Arrests

315

Offense Overview			
•	Offense Total	6,577	
•	% change from 2016	7.24%	
•	# of cleared offenses	2,854	
•	Percent Cleared	43.39%	
•	Group "A" Crime Rate per 100,000 population	7,067.18	
•	Summary based reporting crime rate per 100,000 populated is calculated for other state crime comparisons only.	2,990.42	

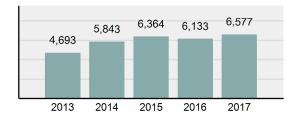
Group "A" Offenses	# Reported	# Cleared	Adult	Juvenile
Murder	5	4	1	0
Negligent Manslaughter	0	0	0	0
Rape	60	7	0	0
Sodomy	2	0	0	0
Sexual Assault w/Obj	8	1	0	0
Fondling	119	20	12	2
Aggravated Assault	181	115	77	12
Simple Assault	721	344	141	45
Intimidation	72	26	9	2
Kidnapping	13	8	13	0
Incest	0	0	0	0
Statutory Rape	4	1	0	0
Robbery	21	6	2	1
Burglary/Breaking and Entering	463	53	24	6
Larceny/Theft Offenses	1,759	402	346	110
Motor Vehicle Theft	281	35	5	5
Arson	13	2	0	3
Destruction Of Property	331	55	25	4
Counterfeiting/Forgery	87	10	2	0
Fraud Offenses	432	26	5	2
Embezzlement	5	0	0	0
Extortion/Blackmail	1	0	0	0
Bribery	0	0	0	0
Stolen Property Offenses	43	22	8	0
Drug/Narcotic Violations	898	798	711	71
Drug Equipment Violations	947	848	245	40
Gambling Offenses	0	0	0	0
Pornography/Obscene Material	21	3	0	0
Prostitution Offenses	1	1	0	0
Weapons Law Violations	89	67	16	12

Offenses

Arrest Overview

•	Arrest Total	3,742
•	% change from 2016	15%
•	Adult Arrest total	3,224
•	Juvenile Arrest total	518
•	Arrest Rate per 100,000 population	4,020.89

Total Offenses - 5 year trend



Total Arrests - 5 year trend

3,647	3,890	3,833	3,254	3,742	
2013	2014	2015	2016	2017	

	Arrests	
Group "B" Arrests	Adult	Juvenile
Runaway	0	104
Bad Checks	0	0
Curfew/Loitering/Vagrancy Violations	0	22
Disorderly Conduct	145	17
DUI	358	3
Drunkenness	10	0
Family Offenses, Nonviolent	86	2
Liquor Law Violations	15	7
Peeping Tom	0	0
Trespass of Real Property	22	6
All Other Offenses	946	42
Total Group "B"	1,582	203

6,577

2,854

1,642

Total Group "A"

PARMA Police Department

Population: 2,101
County: Canyon

Arrests

•	Offense Total	83
•	% change from 2016	-19.42%
•	# of cleared offenses	60
•	Percent Cleared	72.29%
•	Group "A" Crime Rate per 100,000 population	3,950.50
•	Summary based reporting crime rate per 100,000 populated is calculated for other state crime comparisons only.	1,761.07

Group
Murde
Neglig
Rape
Sodon
Sexua
Fondli
Aggrav
Simple
Intimid
Kidnap
Incest
Statuto
Robbe
Burgla Enterir

Arrest Overview

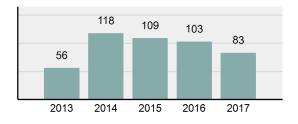
Offense Overview

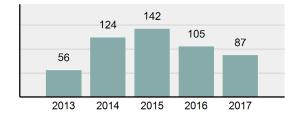
•	Arrest Total	87
•	% change from 2016	-17.14%
•	Adult Arrest total	74
•	Juvenile Arrest total	13
•	Arrest Rate per 100,000 population	4,140.89

Cleared Adult # Reported Juvenile "A" Offenses ent Manslaughter ny l Assault w/Obj vated Assault e Assault dation pping ory Rape ary/Breaking and Larceny/Theft Offenses Motor Vehicle Theft Arson **Destruction Of Property** Counterfeiting/Forgery Fraud Offenses Embezzlement Extortion/Blackmail Bribery Stolen Property Offenses Drug/Narcotic Violations **Drug Equipment Violations** Gambling Offenses Pornography/Obscene Material **Prostitution Offenses** Weapons Law Violations Total Group "A"

Offenses

Total Offenses - 5 year trend





	Arrests		
Group "B" Arrests	Adult	Juvenile	
Runaway	0	2	
Bad Checks	0	0	
Curfew/Loitering/Vagrancy Violations	0	0	
Disorderly Conduct	9	0	
DUI	7	0	
Drunkenness	0	0	
Family Offenses, Nonviolent	3	0	
Liquor Law Violations	2	2	
Peeping Tom	0	0	
Trespass of Real Property	1	0	
All Other Offenses	0	1	
Total Group "B"	22	5	

WILDER Police Department

Population: 1,697 County: Canyon

•	Offense Total	74
•	% change from 2016	-23.71%
•	# of cleared offenses	11
•	Percent Cleared	14.86%
•	Group "A" Crime Rate per 100,000 population	4,360.64
•	Summary based reporting crime rate per 100,000 populated is calculated for other state crime comparisons only.	1,532.12

4	G
	٨
6	١
1	F
6	
6 4	S
	F
2	Α
	S
	lı
	A II K
	lı
	S
	F

1,237.48

Arrest Overview

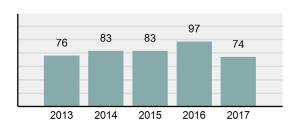
Offense Overview

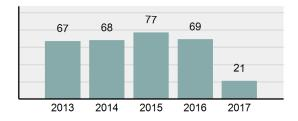
Arrest Total 21
% change from 2016 -69.57%
Adult Arrest total 19
Juvenile Arrest total 2

Arrest Rate per 100,000

population

Total Offenses - 5 year trend





	Offenses		Arrests	
Group "A" Offenses	# Reported	# Cleared	Adult	Juvenile
Murder	0	0	0	0
Negligent Manslaughter	0	0	0	0
Rape	0	0	0	0
Sodomy	0	0	0	0
Sexual Assault w/Obj	0	0	0	0
Fondling	0	0	0	0
Aggravated Assault	2	0	0	0
Simple Assault	11	2	1	0
Intimidation	0	0	0	0
Kidnapping	0	0	0	0
Incest	0	0	0	0
Statutory Rape	0	0	0	0
Robbery	0	0	0	0
Burglary/Breaking and Entering	12	0	0	0
Larceny/Theft Offenses	9	0	0	0
Motor Vehicle Theft	3	0	0	0
Arson	0	0	0	0
Destruction Of Property	12	0	0	0
Counterfeiting/Forgery	1	0	0	0
Fraud Offenses	1	0	0	0
Embezzlement	0	0	0	0
Extortion/Blackmail	0	0	0	0
Bribery	0	0	0	0
Stolen Property Offenses	1	0	0	0
Drug/Narcotic Violations	14	4	0	0
Drug Equipment Violations	8	5	4	1
Gambling Offenses	0	0	0	0
Pornography/Obscene Material	0	0	0	0
Prostitution Offenses	0	0	0	0
Weapons Law Violations	0	0	0	0
Total Group "A"	74	11	5	1

	Arrests		
Group "B" Arrests	Adult	Juvenile	
Runaway	0	0	
Bad Checks	0	0	
Curfew/Loitering/Vagrancy Violations	0	0	
Disorderly Conduct	0	0	
DUI	13	0	
Drunkenness	0	0	
Family Offenses, Nonviolent	0	0	
Liquor Law Violations	0	0	
Peeping Tom	0	0	
Trespass of Real Property	0	0	
All Other Offenses	1	1	
Total Group "B"	14	1	

CANYON County Sheriff's Office

Population: 58,732 County: Canyon

•	Offense Total	1,511
•	% change from 2016	-6.61%
•	# of cleared offenses	711
•	Percent Cleared	47.05%
•	Group "A" Crime Rate per 100,000 population	2,572.70
•	Summary based reporting crime rate per 100,000 populated is calculated for other state crime comparisons only.	1,106.72

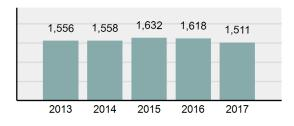
1,511 6.61%	
711	
7.05%	
72.70	
06.72	

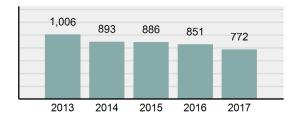
Arrest Overview

Offense Overview

•	Arrest Total	772
•	% change from 2016	-9.28%
•	Adult Arrest total	662
•	Juvenile Arrest total	110
•	Arrest Rate per 100,000 population	1,314.45

Total Offenses - 5 year trend





	Offenses		Arrests	
Group "A" Offenses	# Reported	# Cleared	Adult	Juvenile
Murder	3	0	0	0
Negligent Manslaughter	0	0	0	0
Rape	15	5	0	0
Sodomy	2	0	0	0
Sexual Assault w/Obj	2	2	1	0
Fondling	35	14	5	0
Aggravated Assault	81	70	36	0
Simple Assault	210	159	84	13
Intimidation	24	17	10	0
Kidnapping	4	3	0	0
Incest	1	1	0	0
Statutory Rape	0	0	0	0
Robbery	2	0	0	0
Burglary/Breaking and Entering	195	27	16	7
Larceny/Theft Offenses	262	31	10	12
Motor Vehicle Theft	86	20	2	5
Arson	6	4	1	0
Destruction Of Property	129	39	11	5
Counterfeiting/Forgery	11	3	1	0
Fraud Offenses	106	3	1	0
Embezzlement	0	0	0	0
Extortion/Blackmail	0	0	0	0
Bribery	0	0	0	0
Stolen Property Offenses	13	12	4	0
Drug/Narcotic Violations	179	167	135	21
Drug Equipment Violations	134	127	36	8
Gambling Offenses	0	0	0	0
Pornography/Obscene Material	7	3	0	0
Prostitution Offenses	0	0	0	0
Weapons Law Violations	4	4	2	0
Total Group "A"	1,511	711	355	71

	Arrests		
Group "B" Arrests	Adult	Juvenile	
Runaway	0	7	
Bad Checks	1	0	
Curfew/Loitering/Vagrancy Violations	0	0	
Disorderly Conduct	15	0	
DUI	141	1	
Drunkenness	1	3	
Family Offenses, Nonviolent	42	0	
Liquor Law Violations	6	0	
Peeping Tom	0	0	
Trespass of Real Property	12	1	
All Other Offenses	89	27	
Total Group "B"	307	39	

Canyon County Total

Population: 217,425 County: Canyon

Arrests

Offense Overview				
•	Offense Total	12,355		
•	% change from 2016	9.24%		
•	# of cleared offenses	5,732		
•	Percent Cleared	46.39%		
•	Group "A" Crime Rate per 100,000 population	5,682.42		
•	Summary based reporting crime rate per 100,000 populated is calculated for other state crime comparisons only.	2,242.61		

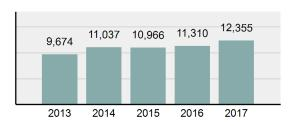
Group "A" Offenses	# Reported	# Cleared	Adult	Juvenile
Murder	8	4	2	0
Negligent Manslaughter	1	1	0	0
Rape	79	15	0	0
Sodomy	4	0	0	0
Sexual Assault w/Obj	15	5	1	0
Fondling	188	59	25	8
Aggravated Assault	411	304	183	20
Simple Assault	1,460	943	453	121
Intimidation	125	67	32	2
Kidnapping	18	12	13	0
Incest	1	1	0	0
Statutory Rape	9	6	0	0
Robbery	30	8	4	3
Burglary/Breaking and Entering	1,006	146	84	52
Larceny/Theft Offenses	2,785	575	447	156
Motor Vehicle Theft	529	98	10	14
Arson	28	8	3	3
Destruction Of Property	1,192	209	61	32
Counterfeiting/Forgery	145	25	8	1
Fraud Offenses	702	51	15	4
Embezzlement	15	7	0	0
Extortion/Blackmail	3	0	0	0
Bribery	1	1	0	0
Stolen Property Offenses	118	53	26	2
Drug/Narcotic Violations	1,615	1,461	1119	128
Drug Equipment Violations	1,679	1,534	620	86
Gambling Offenses	0	0	0	0
Pornography/Obscene Material	28	6	0	0
Prostitution Offenses	6	6	4	0

Offenses

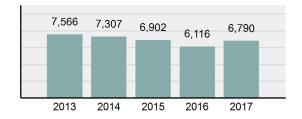
Arrest Overview

•	Arrest Total	6,790
•	% change from 2016	11.02%
•	Adult Arrest total	5,732
•	Juvenile Arrest total	1,058
•	Arrest Rate per 100,000 population	3,122.92

<u>Total Offenses - 5 year trend</u>



Total Arrests - 5 year trend



	Arrests		
Group "B" Arrests	Adult	Juvenile	
Runaway	0	200	
Bad Checks	2	0	
Curfew/Loitering/Vagrancy Violations	0	27	
Disorderly Conduct	354	32	
DUI	638	5	
Drunkenness	32	13	
Family Offenses, Nonviolent	218	5	
Liquor Law Violations	39	9	
Peeping Tom	0	0	
Trespass of Real Property	47	10	
All Other Offenses	1,250	99	
Total Group "B"	2,580	400	

154

12,355

127

5,732

42

3,152

26

658

Weapons Law Violations

Total Group "A"