Agency 2017 Crime Report

SODA SPRINGS Police Department

Population: 2,970 County: Caribou

Arrests

Offens	e Overview	
•	Offense Total	151
•	% change from 2016	14.39%
•	# of cleared offenses	114
•	Percent Cleared	75.5%
•	Group "A" Crime Rate per 100,000 population	5,084.18
•	Summary based reporting crime rate per 100,000 populated is calculated for other state crime comparisons only.	875.42

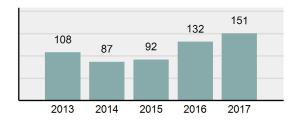
Group "A" Offenses	# Reported	# Cleared	Adult	Juvenile
Murder	0	0	0	0
Negligent Manslaughter	0	0	0	0
Rape	0	0	3	0
Sodomy	3	3	0	0
Sexual Assault w/Obj	0	0	1	0
Fondling	3	2	1	0
Aggravated Assault	1	1	2	0
Simple Assault	18	12	8	2
Intimidation	1	1	0	0
Kidnapping	1	1	1	0
Incest	0	0	0	0
Statutory Rape	2	2	0	0
Robbery	1	1	0	0
Burglary/Breaking and Entering	6	1	2	0
Larceny/Theft Offenses	16	10	5	3
Motor Vehicle Theft	2	0	0	0
Arson	0	0	0	0
Destruction Of Property	6	1	2	1
Counterfeiting/Forgery	4	1	0	0
Fraud Offenses	10	4	1	0
Embezzlement	1	1	1	0
Extortion/Blackmail	0	0	0	0
Bribery	0	0	0	0
Stolen Property Offenses	1	0	0	0
Drug/Narcotic Violations	40	39	41	4
Drug Equipment Violations	30	30	8	1
Gambling Offenses	0	0	0	0
Pornography/Obscene Material	2	2	0	0
Prostitution Offenses	0	0	0	0
Weapons Law Violations	3	2	1	1
Total Group "A"	151	114	77	12

Offenses

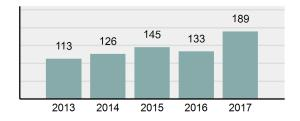
Arrest Overview

•	Arrest Total	189
•	% change from 2016	42.11%
•	Adult Arrest total	172
•	Juvenile Arrest total	17
•	Arrest Rate per 100,000 population	6,363.64

Total Offenses - 5 year trend



Total Arrests - 5 year trend



	Arrests	
Group "B" Arrests	Adult	Juvenile
Runaway	0	2
Bad Checks	0	0
Curfew/Loitering/Vagrancy Violations	0	0
Disorderly Conduct	4	0
DUI	24	0
Drunkenness	0	0
Family Offenses, Nonviolent	0	0
Liquor Law Violations	10	0
Peeping Tom	0	0
Trespass of Real Property	2	0
All Other Offenses	55	3
Total Group "B"	95	5

Agency 2017 Crime Report

CARIBOU County Sheriff's Office

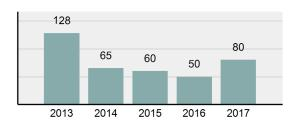
Population: 3,959
County: Caribou

Offens	e Overview	
•	Offense Total	80
•	% change from 2016	60%
•	# of cleared offenses	52
•	Percent Cleared	65%
•	Group "A" Crime Rate per 100,000 population	2,020.71
•	Summary based reporting crime rate per 100,000 populated is calculated for other state crime comparisons only.	530.44

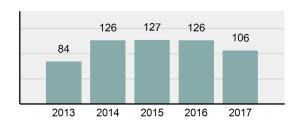
WILEST CACINICA	Arrest	Over	view
-----------------	--------	------	------

•	Arrest Total	106
•	% change from 2016	-15.87%
•	Adult Arrest total	94
•	Juvenile Arrest total	12
•	Arrest Rate per 100,000 population	2,677.44

Total Offenses - 5 year trend



Total Arrests - 5 year trend



	Offer	nses	Arre	ests
Group "A" Offenses	# Reported	# Cleared	Adult	Juvenile
Murder	0	0	0	0
Negligent Manslaughter	0	0	0	0
Rape	0	0	0	0
Sodomy	0	0	0	0
Sexual Assault w/Obj	0	0	0	0
Fondling	5	0	0	0
Aggravated Assault	0	0	0	0
Simple Assault	9	6	4	1
Intimidation	0	0	0	0
Kidnapping	0	0	0	0
Incest	0	0	0	0
Statutory Rape	0	0	0	0
Robbery	0	0	0	0
Burglary/Breaking and Entering	8	2	0	2
Larceny/Theft Offenses	12	3	1	1
Motor Vehicle Theft	1	0	0	0
Arson	0	0	0	0
Destruction Of Property	5	2	2	1
Counterfeiting/Forgery	0	0	0	0
Fraud Offenses	1	0	0	0
Embezzlement	0	0	0	0
Extortion/Blackmail	0	0	0	0
Bribery	0	0	0	0
Stolen Property Offenses	0	0	0	0
Drug/Narcotic Violations	20	20	24	0
Drug Equipment Violations	18	18	2	0
Gambling Offenses	0	0	0	0
Pornography/Obscene Material	1	1	0	3
Prostitution Offenses	0	0	0	0
Weapons Law Violations	0	0	0	0
Total Group "A"	80	52	33	8

	Arre	ests
Group "B" Arrests	Adult	Juvenile
Runaway	0	0
Bad Checks	0	0
Curfew/Loitering/Vagrancy Violations	0	0
Disorderly Conduct	1	0
DUI	6	2
Drunkenness	0	0
Family Offenses, Nonviolent	0	0
Liquor Law Violations	3	1
Peeping Tom	0	0
Trespass of Real Property	0	0
All Other Offenses	51	1
Total Group "B"	61	4

Agency 2017 Crime Report

Caribou County Total

Population: 6,929 County: Caribou

Arrests

1

20

Offens	e Overview	
•	Offense Total	231
•	% change from 2016	26.92%
•	# of cleared offenses	166
•	Percent Cleared	71.86%
•	Group "A" Crime Rate per 100,000 population	3,333.81
•	Summary based reporting crime rate per 100,000 populated is calculated for other state crime comparisons only.	678.31

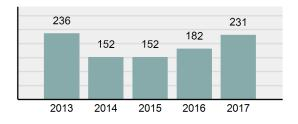
	0		,	
Group "A" Offenses	# Reported	# Cleared	Adult	Juvenile
Murder	0	0	0	0
Negligent Manslaughter	0	0	0	0
Rape	0	0	3	0
Sodomy	3	3	0	0
Sexual Assault w/Obj	0	0	1	0
Fondling	8	2	1	0
Aggravated Assault	1	1	2	0
Simple Assault	27	18	12	3
Intimidation	1	1	0	0
Kidnapping	1	1	1	0
Incest	0	0	0	0
Statutory Rape	2	2	0	0
Robbery	1	1	0	0
Burglary/Breaking and Entering	14	3	2	2
Larceny/Theft Offenses	28	13	6	4
Motor Vehicle Theft	3	0	0	0
Arson	0	0	0	0
Destruction Of Property	11	3	4	2
Counterfeiting/Forgery	4	1	0	0
Fraud Offenses	11	4	1	0
Embezzlement	1	1	1	0
Extortion/Blackmail	0	0	0	0
Bribery	0	0	0	0
Stolen Property Offenses	1	0	0	0
Drug/Narcotic Violations	60	59	65	4
Drug Equipment Violations	48	48	10	1
Gambling Offenses	0	0	0	0
Pornography/Obscene Material	3	3	0	3
Prostitution Offenses	0	0	0	0

Offenses

Arrest Overview

•	Arrest Total	295
•	% change from 2016	13.9%
•	Adult Arrest total	266
•	Juvenile Arrest total	29
•	Arrest Rate per 100,000 population	4,257.47

Total Offenses - 5 year trend



Total Arrests - 5 year trend



	Arrests	
Group "B" Arrests	Adult	Juvenile
Runaway	0	2
Bad Checks	0	0
Curfew/Loitering/Vagrancy Violations	0	0
Disorderly Conduct	5	0
DUI	30	2
Drunkenness	0	0
Family Offenses, Nonviolent	0	0
Liquor Law Violations	13	1
Peeping Tom	0	0
Trespass of Real Property	2	0
All Other Offenses	106	4
Total Group "B"	156	9

3

166

110

231

Weapons Law Violations

Total Group "A"