# **Agency 2017 Crime Report**

## **OROFINO Police Department**

Population: 3,039
County: Clearwater

Arrests

•	Offense Total	160
•	% change from 2016	-25.23%
•	# of cleared offenses	55
•	Percent Cleared	34.38%
•	Group "A" Crime Rate per 100,000 population	5,264.89
•	Summary based reporting crime rate per 100,000 populated is calculated for other state crime comparisons only.	2,040.14

Group "A" Offenses	# Reported	# Cleared	Adult	Juvenile
Murder	1	1	1	0
Negligent Manslaughter	0	0	0	0
Rape	0	0	0	0
Sodomy	0	0	0	0
Sexual Assault w/Obj	0	0	0	0
Fondling	1	1	1	0
Aggravated Assault	7	5	5	0
Simple Assault	28	21	12	2
Intimidation	3	1	1	0
Kidnapping	0	0	0	0
Incest	0	0	0	0
Statutory Rape	0	0	0	0
Robbery	0	0	0	0
Burglary/Breaking and Entering	17	1	1	0
Larceny/Theft Offenses	34	2	2	0
Motor Vehicle Theft	3	1	1	0
Arson	0	0	0	0
Destruction Of Property	26	4	2	0
Counterfeiting/Forgery	0	0	0	0
Fraud Offenses	5	0	0	0
Embezzlement	0	0	0	0
Extortion/Blackmail	0	0	0	0
Bribery	0	0	0	0
Stolen Property Offenses	2	0	0	0
Drug/Narcotic Violations	19	10	9	0
Drug Equipment Violations	13	7	0	0
Gambling Offenses	0	0	0	0
Pornography/Obscene Material	1	1	1	0
Prostitution Offenses	0	0	0	0
Weapons Law Violations	0	0	0	0
Total Group "A"	160	55	36	2

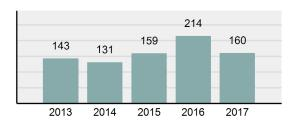
Offenses

#### **Arrest Overview**

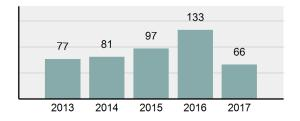
Offense Overview

•	Arrest Total	66
•	% change from 2016	-50.38%
•	Adult Arrest total	61
•	Juvenile Arrest total	5
•	Arrest Rate per 100,000 population	2,171.77

## Total Offenses - 5 year trend



### Total Arrests - 5 year trend



	Arrests		
Group "B" Arrests	Adult	Juvenile	
Runaway	0	3	
Bad Checks	0	0	
Curfew/Loitering/Vagrancy Violations	0	0	
Disorderly Conduct	2	0	
DUI	12	0	
Drunkenness	0	0	
Family Offenses, Nonviolent	0	0	
Liquor Law Violations	0	0	
Peeping Tom	0	0	
Trespass of Real Property	0	0	
All Other Offenses	11	0	
Total Group "B"	25	3	

# **Agency 2017 Crime Report**

## **CLEARWATER County Sheriff's Office**

Population: 5,505 County: Clearwater

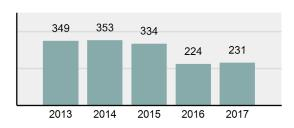
Offense Overview			
•	Offense Total	231	
•	% change from 2016	3.13%	
•	# of cleared offenses	91	
•	Percent Cleared	39.39%	
•	Group "A" Crime Rate per 100,000 population	4,196.19	
•	Summary based reporting crime rate per 100,000 populated is calculated for other state crime comparisons only.	1,453.22	

	231
	3.13%
	91
	39.39%
er	4,196.19
ng	1,453.22
for	

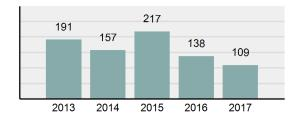
#### **Arrest Overview**

•	Arrest Total	109
•	% change from 2016	-21.01%
•	Adult Arrest total	105
•	Juvenile Arrest total	4
•	Arrest Rate per 100,000 population	1,980.02

### Total Offenses - 5 year trend



### Total Arrests - 5 year trend



	Offenses		Arrests	
Group "A" Offenses	# Reported	# Cleared	Adult	Juvenile
Murder	0	0	0	0
Negligent Manslaughter	0	0	0	0
Rape	1	0	0	0
Sodomy	1	1	0	0
Sexual Assault w/Obj	0	0	0	0
Fondling	3	0	0	0
Aggravated Assault	27	11	11	0
Simple Assault	43	32	29	1
Intimidation	2	2	2	0
Kidnapping	0	0	0	0
Incest	0	0	0	0
Statutory Rape	0	0	0	0
Robbery	0	0	0	0
Burglary/Breaking and Entering	15	4	2	2
Larceny/Theft Offenses	36	1	0	0
Motor Vehicle Theft	1	0	0	0
Arson	0	0	0	0
Destruction Of Property	14	4	1	0
Counterfeiting/Forgery	1	0	0	0
Fraud Offenses	26	0	0	0
Embezzlement	0	0	0	0
Extortion/Blackmail	0	0	0	0
Bribery	1	0	0	0
Stolen Property Offenses	1	1	1	0
Drug/Narcotic Violations	34	19	16	0
Drug Equipment Violations	24	16	5	0
Gambling Offenses	0	0	0	0
Pornography/Obscene Material	0	0	0	0
Prostitution Offenses	0	0	0	0
Weapons Law Violations	1	0	0	0
Total Group "A"	231	91	67	3

	Arrests		
Group "B" Arrests	Adult	Juvenile	
Runaway	0	0	
Bad Checks	0	0	
Curfew/Loitering/Vagrancy Violations	0	0	
Disorderly Conduct	1	0	
DUI	18	0	
Drunkenness	0	0	
Family Offenses, Nonviolent	0	0	
Liquor Law Violations	0	0	
Peeping Tom	0	0	
Trespass of Real Property	2	0	
All Other Offenses	17	1	
Total Group "B"	38	1	

# **Agency 2017 Crime Report**

## **Clearwater County Total**

Population: 8,544
County: Clearwater

Arrests

•	Offense Total	391
•	% change from 2016	-10.73%
•	# of cleared offenses	146
•	Percent Cleared	37.34%
•	Group "A" Crime Rate per 100,000 population	4,576.31
•	Summary based reporting crime rate per 100,000 populated is calculated for other state crime comparisons only.	1,661.99

Group "A" Offenses	# Reported	# Cleared	Adult	Juvenile
Murder	1	1	1	0
Negligent Manslaughter	0	0	0	0
Rape	1	0	0	0
Sodomy	1	1	0	0
Sexual Assault w/Obj	0	0	0	0
Fondling	4	1	1	0
Aggravated Assault	34	16	16	0
Simple Assault	71	53	41	3
Intimidation	5	3	3	0
Kidnapping	0	0	0	0
Incest	0	0	0	0
Statutory Rape	0	0	0	0
Robbery	0	О	0	0
Burglary/Breaking and Entering	32	5	3	2
Larceny/Theft Offenses	70	3	2	0
Motor Vehicle Theft	4	1	1	0
Arson	0	0	0	0
Destruction Of Property	40	8	3	0
Counterfeiting/Forgery	1	0	0	0
Fraud Offenses	31	0	0	0
Embezzlement	0	0	0	0
Extortion/Blackmail	0	0	0	0
Bribery	1	0	0	0
Stolen Property Offenses	3	1	1	0
Drug/Narcotic Violations	53	29	25	0
Drug Equipment Violations	37	23	5	0
Gambling Offenses	0	0	0	0
Pornography/Obscene Material	1	1	1	0
Prostitution Offenses	0	0	0	0
Weapons Law Violations	1	0	0	0
Total Group "A"	391	146	103	5

Offenses

#### **Arrest Overview**

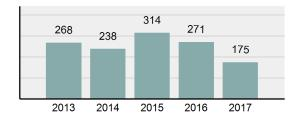
Offense Overview

•	Arrest Total	175
•	% change from 2016	-35.42%
•	Adult Arrest total	166
•	Juvenile Arrest total	9
•	Arrest Rate per 100,000 population	2,048.22

## Total Offenses - 5 year trend



### Total Arrests - 5 year trend



	Arrests	
Group "B" Arrests	Adult	Juvenile
Runaway	0	3
Bad Checks	0	0
Curfew/Loitering/Vagrancy Violations	0	0
Disorderly Conduct	3	0
DUI	30	0
Drunkenness	0	0
Family Offenses, Nonviolent	0	0
Liquor Law Violations	0	0
Peeping Tom	0	0
Trespass of Real Property	2	0
All Other Offenses	28	1
Total Group "B"	63	4