Agency 2017 Crime Report

CHALLIS Police Department

Offense Overview

•	Offense Total	22
•	% change from 2016	-24.14%
•	# of cleared offenses	10
•	Percent Cleared	45.45%
•	Group "A" Crime Rate per 100,000 population	2,131.78
•	Summary based reporting crime rate per 100,000 populated is calculated for other state crime comparisons only.	775.19

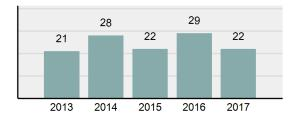
Arrest Overview

•	Arrest Total	21
•	% change from 2016	-12.5%
•	Adult Arrest total	21

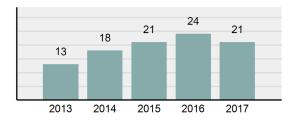
0

- Juvenile Arrest total
- Arrest Rate per 100,000 2,034.88
 population

Total Offenses - 5 year trend



Total Arrests - 5 year trend



		County.	Custer	
	Offenses		Arrests	
Group "A" Offenses	# Reported	# Cleared	Adult	Juvenile
Murder	0	0	0	0
Negligent Manslaughter	0	0	0	0
Rape	0	0	0	0
Sodomy	0	0	0	0
Sexual Assault w/Obj	0	0	0	0
Fondling	0	0	0	0
Aggravated Assault	1	1	1	0
Simple Assault	11	5	5	0
Intimidation	0	0	0	0
Kidnapping	0	0	0	0
Incest	0	0	0	0
Statutory Rape	0	0	0	0
Robbery	0	0	0	0
Burglary/Breaking and Entering	2	0	0	0
Larceny/Theft Offenses	5	1	1	0
Motor Vehicle Theft	0	0	0	0
Arson	0	0	0	0
Destruction Of Property	0	0	0	0
Counterfeiting/Forgery	0	0	0	0
Fraud Offenses	0	0	0	0
Embezzlement	0	0	0	0
Extortion/Blackmail	0	0	0	0
Bribery	0	0	0	0
Stolen Property Offenses	0	0	0	0
Drug/Narcotic Violations	2	2	2	0
Drug Equipment Violations	1	1	1	0
Gambling Offenses	0	0	0	0
Pornography/Obscene Material	0	0	0	0
Prostitution Offenses	0	0	0	0
Weapons Law Violations	0	0	0	0
Total Group "A"	22	10	10	0

Population:

County:

1,032

Custer

	Arrests		
Group "B" Arrests	Adult	Juvenile	
Runaway	0	0	
Bad Checks	0	0	
Curfew/Loitering/Vagrancy Violations	0	0	
Disorderly Conduct	1	0	
DUI	3	0	
Drunkenness	0	0	
Family Offenses, Nonviolent	0	0	
Liquor Law Violations	0	0	
Peeping Tom	0	0	
Trespass of Real Property	0	0	
All Other Offenses	7	0	
Total Group "B"	11	0	

Agency 2017 Crime Report

CUSTER County Sheriff's Office

Offense Overview

•	Offense Total	51
•	% change from 2016	-8.93%
•	# of cleared offenses	17
•	Percent Cleared	33.33%
•	Group "A" Crime Rate per 100,000 population	1,669.39
•	Summary based reporting crime rate per 100,000 populated is calculated for other state crime comparisons only.	818.33

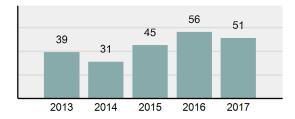
Arrest Overview

•	Arrest Total	45
•	% change from 2016	21.62%
•	Adult Arrest total	45

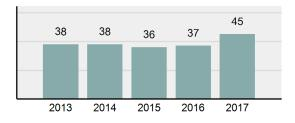
0

- Juvenile Arrest total
- Arrest Rate per 100,000 1,473.00
 population

Total Offenses - 5 year trend



Total Arrests - 5 year trend



	Offe	nses	Arre	ests
Group "A" Offenses	# Reported	# Cleared	Adult	Juvenile
Murder	0	0	0	0
Negligent Manslaughter	0	0	0	0
Rape	0	0	0	0
Sodomy	0	0	0	0
Sexual Assault w/Obj	0	0	0	0
Fondling	1	0	0	0
Aggravated Assault	2	2	2	0
Simple Assault	10	6	5	0
Intimidation	0	0	0	0
Kidnapping	0	0	0	0
Incest	0	0	0	0
Statutory Rape	0	0	0	0
Robbery	0	0	0	0
Burglary/Breaking and Entering	5	2	2	0
Larceny/Theft Offenses	17	0	0	0
Motor Vehicle Theft	1	0	0	0
Arson	0	0	0	0
Destruction Of Property	9	1	1	0
Counterfeiting/Forgery	0	0	0	0
Fraud Offenses	0	0	0	0
Embezzlement	0	0	0	0
Extortion/Blackmail	0	0	0	0
Bribery	0	0	0	0
Stolen Property Offenses	0	0	0	0
Drug/Narcotic Violations	4	4	4	0
Drug Equipment Violations	2	2	1	0
Gambling Offenses	0	0	0	0
Pornography/Obscene Material	0	0	0	0
Prostitution Offenses	0	0	0	0
Weapons Law Violations	0	0	0	0
Total Group "A"	51	17	15	0

Population:

County:

3,055

Custer

	Arrests		
Group "B" Arrests	Adult	Juvenile	
Runaway	0	0	
Bad Checks	0	0	
Curfew/Loitering/Vagrancy Violations	0	0	
Disorderly Conduct	4	0	
DUI	7	0	
Drunkenness	0	0	
Family Offenses, Nonviolent	0	0	
Liquor Law Violations	1	0	
Peeping Tom	0	0	
Trespass of Real Property	2	0	
All Other Offenses	16	0	
Total Group "B"	30	0	

Agency 2017 Crime Report

Custer County Total

4,087 Custer

Population:

County:

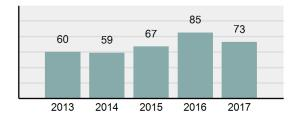
Offense Overview			
•	Offense Total	73	
•	% change from 2016	-14.12%	
•	# of cleared offenses	27	
•	Percent Cleared	36.99%	
•	Group "A" Crime Rate per 100,000 population	1,786.15	
•	Summary based reporting crime rate per 100,000 populated is calculated for other state crime comparisons only.	807.44	

Arrest Overview

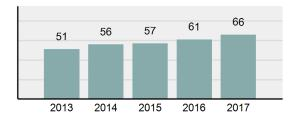
•	Arrest Total	66
•	% change from 2016	8.2%
•	Adult Arrest total	66
•	Juvenile Arrest total	0
•	Arrest Rate per 100,000	1,614.88

Arrest Rate per 100,000
 population
 1,6

Total Offenses - 5 year trend



Total Arrests - 5 year trend



	Offe	nses	Arre	ests
Group "A" Offenses	# Reported	# Cleared	Adult	Juvenile
Murder	0	0	0	0
Negligent Manslaughter	0	0	0	0
Rape	0	0	0	0
Sodomy	0	0	0	0
Sexual Assault w/Obj	0	0	0	0
Fondling	1	0	0	0
Aggravated Assault	3	3	3	0
Simple Assault	21	11	10	0
Intimidation	0	0	0	0
Kidnapping	0	0	0	0
Incest	0	0	0	0
Statutory Rape	0	0	0	0
Robbery	0	0	0	0
Burglary/Breaking and Entering	7	2	2	0
Larceny/Theft Offenses	22	1	1	0
Motor Vehicle Theft	1	0	0	0
Arson	0	0	0	0
Destruction Of Property	9	1	1	0
Counterfeiting/Forgery	0	0	0	0
Fraud Offenses	0	0	0	0
Embezzlement	0	0	0	0
Extortion/Blackmail	0	0	0	0
Bribery	0	0	0	0
Stolen Property Offenses	0	0	0	0
Drug/Narcotic Violations	6	6	6	0
Drug Equipment Violations	3	3	2	0
Gambling Offenses	0	О	0	0
Pornography/Obscene Material	0	0	0	0
Prostitution Offenses	0	0	0	0
Weapons Law Violations	0	0	0	0
Total Group "A"	73	27	25	0

	Arrests		
Group "B" Arrests	Adult	Juvenile	
Runaway	0	0	
Bad Checks	0	0	
Curfew/Loitering/Vagrancy Violations	0	0	
Disorderly Conduct	5	0	
DUI	10	0	
Drunkenness	0	0	
Family Offenses, Nonviolent	0	0	
Liquor Law Violations	1	0	
Peeping Tom	0	0	
Trespass of Real Property	2	0	
All Other Offenses	23	0	
Total Group "B"	41	0	