# **Agency 2017 Crime Report**

# **MOUNTAIN HOME Police Department**

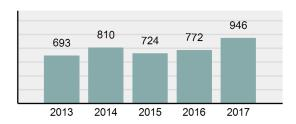
Population: 13,772 County: Elmore

Offense Overview				
•	Offense Total	946		
•	% change from 2016	22.54%		
•	# of cleared offenses	387		
•	Percent Cleared	40.91%		
•	Group "A" Crime Rate per 100,000 population	6,869.01		
•	Summary based reporting crime rate per 100,000 populated is calculated for other state crime comparisons only.	1,916.93		

#### **Arrest Overview**

•	Arrest Total	768
•	% change from 2016	66.23%
•	Adult Arrest total	704
•	Juvenile Arrest total	64
•	Arrest Rate per 100,000 population	5,576.53

### Total Offenses - 5 year trend



#### Total Arrests - 5 year trend

				768	
601	496	517	462		
2013	2014	2015	2016	2017	

	Offenses		Arrests	
Group "A" Offenses	# Reported	# Cleared	Adult	Juvenile
Murder	0	0	0	0
Negligent Manslaughter	0	0	0	0
Rape	7	0	0	0
Sodomy	0	0	0	0
Sexual Assault w/Obj	0	0	0	0
Fondling	20	2	1	0
Aggravated Assault	28	21	19	1
Simple Assault	201	111	74	4
Intimidation	22	12	4	0
Kidnapping	6	3	0	0
Incest	0	0	0	0
Statutory Rape	6	1	1	0
Robbery	1	1	1	0
Burglary/Breaking and Entering	39	5	6	0
Larceny/Theft Offenses	175	34	36	1
Motor Vehicle Theft	13	1	1	0
Arson	1	0	0	0
Destruction Of Property	163	27	9	3
Counterfeiting/Forgery	11	0	0	0
Fraud Offenses	41	0	0	0
Embezzlement	1	0	0	0
Extortion/Blackmail	0	0	0	0
Bribery	0	0	0	0
Stolen Property Offenses	2	2	3	0
Drug/Narcotic Violations	107	83	69	6
Drug Equipment Violations	96	80	25	1
Gambling Offenses	0	0	0	0
Pornography/Obscene Material	0	0	0	0
Prostitution Offenses	0	0	0	0
Weapons Law Violations	6	4	2	0
Total Group "A"	946	387	251	16

	Arrests		
Group "B" Arrests	Adult	Juvenile	
Runaway	0	13	
Bad Checks	1	1	
Curfew/Loitering/Vagrancy Violations	0	0	
Disorderly Conduct	9	0	
DUI	73	2	
Drunkenness	1	0	
Family Offenses, Nonviolent	8	0	
Liquor Law Violations	10	2	
Peeping Tom	0	0	
Trespass of Real Property	2	1	
All Other Offenses	349	29	
Total Group "B"	453	48	

# **Agency 2017 Crime Report**

### **ELMORE County Sheriff's Office**

Population: 12,281 County: Elmore

Arrests

Offense Overview				
•	Offense Total	284		
•	% change from 2016	5.19%		
•	# of cleared offenses	123		
•	Percent Cleared	43.31%		
•	Group "A" Crime Rate per 100,000 population	2,312.52		
•	Summary based reporting crime rate per 100,000 populated is calculated for other state crime comparisons only.	863.12		

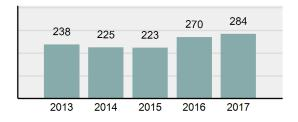
Group "A" Offenses	# Reported	# Cleared	Adult	Juvenile
Murder	1	1	1	0
Negligent Manslaughter	0	0	0	0
Rape	4	1	0	0
Sodomy	0	0	0	0
Sexual Assault w/Obj	0	0	0	0
Fondling	4	2	2	0
Aggravated Assault	12	7	7	0
Simple Assault	55	39	32	1
Intimidation	6	1	1	0
Kidnapping	2	1	0	0
Incest	0	0	0	0
Statutory Rape	0	0	0	0
Robbery	0	О	0	0
Burglary/Breaking and Entering	24	4	4	0
Larceny/Theft Offenses	51	4	4	0
Motor Vehicle Theft	14	0	0	0
Arson	0	0	0	0
Destruction Of Property	30	3	4	0
Counterfeiting/Forgery	4	0	0	0
Fraud Offenses	13	1	1	0
Embezzlement	0	0	0	0
Extortion/Blackmail	0	0	0	0
Bribery	0	0	0	0
Stolen Property Offenses	1	1	1	0
Drug/Narcotic Violations	37	33	36	1
Drug Equipment Violations	26	25	9	0
Gambling Offenses	0	0	0	0
Pornography/Obscene Material	0	0	0	0
Prostitution Offenses	0	0	0	0
Weapons Law Violations	0	0	0	0
Total Group "A"	284	123	102	2

Offenses

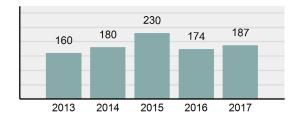
#### **Arrest Overview**

•	Arrest Total	187
•	% change from 2016	7.47%
•	Adult Arrest total	179
•	Juvenile Arrest total	8
•	Arrest Rate per 100,000 population	1,522.68

#### Total Offenses - 5 year trend



#### Total Arrests - 5 year trend



	Arrests	
Group "B" Arrests	Adult	Juvenile
Runaway	0	3
Bad Checks	0	0
Curfew/Loitering/Vagrancy Violations	0	0
Disorderly Conduct	4	0
DUI	30	0
Drunkenness	0	0
Family Offenses, Nonviolent	4	0
Liquor Law Violations	4	1
Peeping Tom	0	0
Trespass of Real Property	1	0
All Other Offenses	34	2
Total Group "B"	77	6

# **Agency 2017 Crime Report**

# **Elmore County Total**

Offense Overview

Population: 26,053 County: Elmore

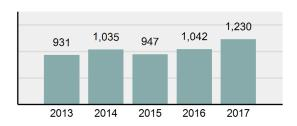
•	Offense Total	1,230
•	% change from 2016	18.04%
•	# of cleared offenses	510
•	Percent Cleared	41.46%
•	Group "A" Crime Rate per 100,000 population	4,721.15
•	Summary based reporting crime rate per 100,000 populated is calculated for other state crime comparisons only.	1,420.18

1,230
18.04%
510
41.46%
4,721.15
1,420.18

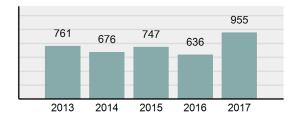
### **Arrest Overview**

•	Arrest Total	955
•	% change from 2016	50.16%
•	Adult Arrest total	883
•	Juvenile Arrest total	72
•	Arrest Rate per 100,000 population	3,665.60

#### Total Offenses - 5 year trend



#### Total Arrests - 5 year trend



	Offenses		Arrests	
Group "A" Offenses	# Reported	# Cleared	Adult	Juvenile
Murder	1	1	1	0
Negligent Manslaughter	0	0	0	0
Rape	11	1	0	0
Sodomy	0	0	0	0
Sexual Assault w/Obj	0	0	0	0
Fondling	24	4	3	0
Aggravated Assault	40	28	26	1
Simple Assault	256	150	106	5
Intimidation	28	13	5	0
Kidnapping	8	4	0	0
Incest	0	0	0	0
Statutory Rape	6	1	1	0
Robbery	1	1	1	0
Burglary/Breaking and Entering	63	9	10	0
Larceny/Theft Offenses	226	38	40	1
Motor Vehicle Theft	27	1	1	0
Arson	1	0	0	0
Destruction Of Property	193	30	13	3
Counterfeiting/Forgery	15	0	0	0
Fraud Offenses	54	1	1	0
Embezzlement	1	0	0	0
Extortion/Blackmail	0	0	0	0
Bribery	0	0	0	0
Stolen Property Offenses	3	3	4	0
Drug/Narcotic Violations	144	116	105	7
Drug Equipment Violations	122	105	34	1
Gambling Offenses	0	0	0	0
Pornography/Obscene Material	0	0	0	0
Prostitution Offenses	0	0	0	0
Weapons Law Violations	6	4	2	0
Total Group "A"	1,230	510	353	18

	Arrests		
Group "B" Arrests	Adult	Juvenile	
Runaway	0	16	
Bad Checks	1	1	
Curfew/Loitering/Vagrancy Violations	0	0	
Disorderly Conduct	13	0	
DUI	103	2	
Drunkenness	1	0	
Family Offenses, Nonviolent	12	0	
Liquor Law Violations	14	3	
Peeping Tom	0	0	
Trespass of Real Property	3	1	
All Other Offenses	383	31	
Total Group "B"	530	54	