Agency 2017 Crime Report

PRESTON Police Department

Offense Overview

•	Offense Total	157
•	% change from 2016	-9.25%
•	# of cleared offenses	93
•	Percent Cleared	59.24%
•	Group "A" Crime Rate per 100,000 population	2,922.56
•	Summary based reporting crime rate per 100,000 populated is calculated for other state crime comparisons only.	1,340.28

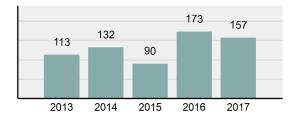
Arrest Overview

•	Arrest Total	136
•	% change from 2016	-9.33%
•	Adult Arrest total	122

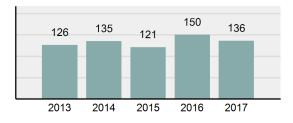
14

- Juvenile Arrest total
- Arrest Rate per 100,000 2,531.65
 population

Total Offenses - 5 year trend



Total Arrests - 5 year trend



	Offe	nses	Arre	ests
Group "A" Offenses	# Reported	# Cleared	Adult	Juvenile
Murder	3	3	0	0
Negligent Manslaughter	0	0	0	0
Rape	1	1	1	0
Sodomy	0	0	0	0
Sexual Assault w/Obj	0	0	0	0
Fondling	2	1	1	0
Aggravated Assault	5	3	3	0
Simple Assault	20	12	9	0
Intimidation	1	1	1	0
Kidnapping	0	0	0	0
Incest	0	0	0	0
Statutory Rape	0	0	0	0
Robbery	1	0	0	0
Burglary/Breaking and Entering	29	7	8	4
Larceny/Theft Offenses	29	17	12	3
Motor Vehicle Theft	2	2	0	0
Arson	2	2	2	0
Destruction Of Property	11	4	3	0
Counterfeiting/Forgery	0	0	0	0
Fraud Offenses	14	4	2	0
Embezzlement	0	0	0	0
Extortion/Blackmail	0	0	0	0
Bribery	0	0	0	0
Stolen Property Offenses	1	1	1	0
Drug/Narcotic Violations	19	18	17	3
Drug Equipment Violations	17	17	7	0
Gambling Offenses	0	0	0	0
Pornography/Obscene Material	0	0	0	0
Prostitution Offenses	0	0	0	0
Weapons Law Violations	0	0	0	0
Total Group "A"	157	93	67	10

Population:

County:

5,372

Franklin

	Arrests		
Group "B" Arrests	Adult	Juvenile	
Runaway	0	2	
Bad Checks	0	0	
Curfew/Loitering/Vagrancy Violations	0	0	
Disorderly Conduct	5	0	
DUI	14	0	
Drunkenness	1	0	
Family Offenses, Nonviolent	0	0	
Liquor Law Violations	4	1	
Peeping Tom	0	0	
Trespass of Real Property	3	0	
All Other Offenses	28	1	
Total Group "B"	55	4	

Agency 2017 Crime Report

FRANKLIN County Sheriff's Office

Offense Overview

Population:
County:

8,249 Franklin

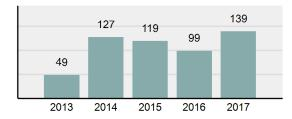
fens	e Overview	
•	Offense Total	139
•	% change from 2016	40.4%
•	# of cleared offenses	71
•	Percent Cleared	51.08%
•	Group "A" Crime Rate per 100,000 population	1,685.05
•	Summary based reporting crime rate per 100,000 populated is calculated for other state crime comparisons only.	715.24
rest	Overview	

Arrest Overview

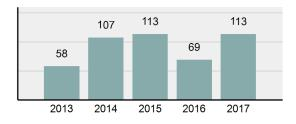
•	Arrest Total	113
•	% change from 2016	63.77%
•	Adult Arrest total	95
•	Juvenile Arrest total	18

- Juvenile Arrest total •
- 1,369.86 Arrest Rate per 100,000 . population

Total Offenses - 5 year trend



Total Arrests - 5 year trend



	Offe	nses	Arre	ests
Group "A" Offenses	# Reported	# Cleared	Adult	Juvenile
Murder	0	0	0	0
Negligent Manslaughter	0	0	0	0
Rape	0	0	0	0
Sodomy	0	0	0	0
Sexual Assault w/Obj	0	0	0	0
Fondling	1	1	1	0
Aggravated Assault	1	1	0	1
Simple Assault	9	9	6	0
Intimidation	0	0	0	0
Kidnapping	0	0	0	0
Incest	0	0	0	0
Statutory Rape	0	0	0	0
Robbery	0	0	0	0
Burglary/Breaking and Entering	6	1	4	0
Larceny/Theft Offenses	48	10	6	1
Motor Vehicle Theft	4	2	0	0
Arson	0	0	0	0
Destruction Of Property	17	4	3	0
Counterfeiting/Forgery	0	0	0	0
Fraud Offenses	11	1	0	0
Embezzlement	0	0	0	0
Extortion/Blackmail	0	0	0	0
Bribery	0	0	0	0
Stolen Property Offenses	0	0	0	0
Drug/Narcotic Violations	25	25	27	8
Drug Equipment Violations	16	16	1	1
Gambling Offenses	0	0	0	0
Pornography/Obscene Material	1	1	0	1
Prostitution Offenses	0	0	0	0
Weapons Law Violations	0	0	0	0
Total Group "A"	139	71	48	12

	Arrests		
Group "B" Arrests	Adult	Juvenile	
Runaway	0	2	
Bad Checks	0	0	
Curfew/Loitering/Vagrancy Violations	0	0	
Disorderly Conduct	0	0	
DUI	16	0	
Drunkenness	0	0	
Family Offenses, Nonviolent	0	0	
Liquor Law Violations	1	2	
Peeping Tom	0	0	
Trespass of Real Property	0	0	
All Other Offenses	30	2	
Total Group "B"	47	6	

160

Agency 2017 Crime Report

Franklin County Total

13,621

Franklin

Offense Overview			
•	Offense Total	296	
•	% change from 2016	8.82%	
•	# of cleared offenses	164	
•	Percent Cleared	55.41%	
•	Group "A" Crime Rate per 100,000 population	2,173.12	
•	Summary based reporting crime rate per 100,000 populated is calculated for other state crime comparisons only.	961.75	

Arrest Overview

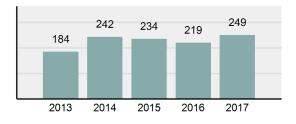
•	Arrest Total	249
•	% change from 2016	13.7%
•	Adult Arrest total	217
•	Juvenile Arrest total	32

1,828.06 Arrest Rate per 100,000 • population

Total Offenses - 5 year trend



Total Arrests - 5 year trend



	Offe	nses	Arre	ests
Group "A" Offenses	# Reported	# Cleared	Adult	Juvenile
Murder	3	3	0	0
Negligent Manslaughter	0	0	0	0
Rape	1	1	1	0
Sodomy	0	0	0	0
Sexual Assault w/Obj	0	0	0	0
Fondling	3	2	2	0
Aggravated Assault	6	4	3	1
Simple Assault	29	21	15	0
Intimidation	1	1	1	0
Kidnapping	0	0	0	0
Incest	0	0	0	0
Statutory Rape	0	0	0	0
Robbery	1	0	0	0
Burglary/Breaking and Entering	35	8	12	4
Larceny/Theft Offenses	77	27	18	4
Motor Vehicle Theft	6	4	0	0
Arson	2	2	2	0
Destruction Of Property	28	8	6	0
Counterfeiting/Forgery	0	0	0	0
Fraud Offenses	25	5	2	0
Embezzlement	0	0	0	0
Extortion/Blackmail	0	0	0	0
Bribery	0	0	0	0
Stolen Property Offenses	1	1	1	0
Drug/Narcotic Violations	44	43	44	11
Drug Equipment Violations	33	33	8	1
Gambling Offenses	0	0	0	0
Pornography/Obscene Material	1	1	0	1
Prostitution Offenses	0	0	0	0
Weapons Law Violations	0	0	0	0
Total Group "A"	296	164	115	22

Population:

County:

	Arrests	
Group "B" Arrests	Adult	Juvenile
Runaway	0	4
Bad Checks	0	0
Curfew/Loitering/Vagrancy Violations	0	0
Disorderly Conduct	5	0
DUI	30	0
Drunkenness	1	0
Family Offenses, Nonviolent	0	0
Liquor Law Violations	5	3
Peeping Tom	0	0
Trespass of Real Property	3	0
All Other Offenses	58	3
Total Group "B"	102	10

161