Agency 2017 Crime Report

ST. ANTHONY Police Department

Population: 3,493 County: Fremont

Arrests

0

0

0

15

0

0

0

28

Offense Overview				
•	Offense Total	105		
•	% change from 2016	3.96%		
•	# of cleared offenses	57		
•	Percent Cleared	54.29%		
•	Group "A" Crime Rate per 100,000 population	3,006.01		
•	Summary based reporting crime rate per 100,000 populated is calculated for other state crime comparisons only.	1,145.15		

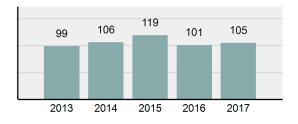
Group "A" Offenses	# Reported	# Cleared	Adult	Juvenile
Murder	0	0	0	0
Negligent Manslaughter	0	0	0	0
Rape	0	0	0	0
Sodomy	0	0	0	0
Sexual Assault w/Obj	0	0	0	0
Fondling	0	0	0	0
Aggravated Assault	6	6	4	0
Simple Assault	14	11	3	2
Intimidation	0	0	0	0
Kidnapping	0	0	0	0
Incest	0	0	0	0
Statutory Rape	0	0	0	0
Robbery	0	0	0	0
Burglary/Breaking and Entering	5	1	2	0
Larceny/Theft Offenses	27	12	5	0
Motor Vehicle Theft	2	0	0	0
Arson	0	0	0	0
Destruction Of Property	12	0	0	0
Counterfeiting/Forgery	0	0	0	0
Fraud Offenses	1	0	0	0
Embezzlement	0	0	0	0
Extortion/Blackmail	0	0	0	0
Bribery	0	0	0	0
Stolen Property Offenses	3	3	0	0
Drug/Narcotic Violations	16	11	11	6
Drug Equipment Violations	19	13	3	7
Gambling Offenses	0	0	0	0

Offenses

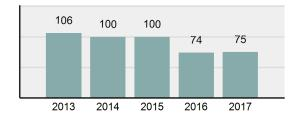
Arrest Overview

•	Arrest Total	75
•	% change from 2016	1.35%
•	Adult Arrest total	58
•	Juvenile Arrest total	17
•	Arrest Rate per 100,000 population	2,147.15

Total Offenses - 5 year trend



Total Arrests - 5 year trend



	Arrests		
Group "B" Arrests	Adult	Juvenile	
Runaway	0	0	
Bad Checks	0	0	
Curfew/Loitering/Vagrancy Violations	0	0	
Disorderly Conduct	0	0	
DUI	5	0	
Drunkenness	0	0	
Family Offenses, Nonviolent	0	0	
Liquor Law Violations	2	0	
Peeping Tom	0	0	
Trespass of Real Property	2	0	
All Other Offenses	21	2	
Total Group "B"	30	2	

0

0

0

105

0

0

57

Pornography/Obscene

Prostitution Offenses

Total Group "A"

Weapons Law Violations

Material

Agency 2017 Crime Report

FREMONT County Sheriff's Office

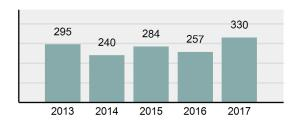
Population: 9,507
County: Fremont

Offense Overview				
•	Offense Total	330		
•	% change from 2016	28.4%		
•	# of cleared offenses	237		
•	Percent Cleared	71.82%		
•	Group "A" Crime Rate per 100,000 population	3,471.13		
•	Summary based reporting crime rate per 100,000 populated is calculated for other state crime comparisons only.	873.04		

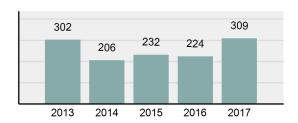
Arrest Overview

•	Arrest Total	309
•	% change from 2016	37.95%
•	Adult Arrest total	276
•	Juvenile Arrest total	33
•	Arrest Rate per 100,000 population	3,250.24

Total Offenses - 5 year trend



Total Arrests - 5 year trend



	Offe	nses	Arre	ests
Group "A" Offenses	# Reported	# Cleared	Adult	Juvenile
Murder	0	0	0	0
Negligent Manslaughter	0	0	0	0
Rape	3	2	2	0
Sodomy	0	0	0	0
Sexual Assault w/Obj	0	0	0	0
Fondling	6	6	5	1
Aggravated Assault	5	5	5	0
Simple Assault	51	45	25	5
Intimidation	0	0	0	0
Kidnapping	1	1	1	0
Incest	0	0	0	0
Statutory Rape	0	0	0	0
Robbery	0	0	0	0
Burglary/Breaking and Entering	7	3	3	0
Larceny/Theft Offenses	60	28	13	3
Motor Vehicle Theft	8	3	1	0
Arson	0	0	0	0
Destruction Of Property	21	6	2	2
Counterfeiting/Forgery	4	2	1	0
Fraud Offenses	17	5	0	0
Embezzlement	0	0	0	0
Extortion/Blackmail	0	0	0	0
Bribery	0	0	0	0
Stolen Property Offenses	1	1	0	0
Drug/Narcotic Violations	76	67	59	13
Drug Equipment Violations	69	62	27	3
Gambling Offenses	0	0	0	0
Pornography/Obscene Material	0	0	0	0
Prostitution Offenses	0	0	0	0
Weapons Law Violations	1	1	0	1
Total Group "A"	330	237	144	28

	Arrests		
Group "B" Arrests	Adult	Juvenile	
Runaway	0	1	
Bad Checks	1	0	
Curfew/Loitering/Vagrancy Violations	0	0	
Disorderly Conduct	0	0	
DUI	51	0	
Drunkenness	0	0	
Family Offenses, Nonviolent	0	0	
Liquor Law Violations	1	1	
Peeping Tom	0	0	
Trespass of Real Property	5	0	
All Other Offenses	74	3	
Total Group "B"	132	5	

Agency 2017 Crime Report

Fremont County Total

Population: 13,000 County: Fremont

Arrests

Offense Overview				
•	Offense Total	435		
•	% change from 2016	21.51%		
•	# of cleared offenses	294		
•	Percent Cleared	67.59%		
•	Group "A" Crime Rate per 100,000 population	3,346.15		
•	Summary based reporting crime rate per 100,000 populated is calculated for other state crime comparisons only.	946.15		

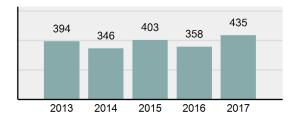
Group "A" Offenses	# Reported	# Cleared	Adult	Juvenile
Murder	0	0	0	0
Negligent Manslaughter	0	0	0	0
Rape	3	2	2	0
Sodomy	0	0	0	0
Sexual Assault w/Obj	0	0	0	0
Fondling	6	6	5	1
Aggravated Assault	11	11	9	0
Simple Assault	65	56	28	7
Intimidation	0	0	0	0
Kidnapping	1	1	1	0
Incest	0	0	0	0
Statutory Rape	0	0	0	0
Robbery	0	0	0	0
Burglary/Breaking and Entering	12	4	5	0
Larceny/Theft Offenses	87	40	18	3
Motor Vehicle Theft	10	3	1	0
Arson	0	0	0	0
Destruction Of Property	33	6	2	2
Counterfeiting/Forgery	4	2	1	0
Fraud Offenses	18	5	0	0
Embezzlement	0	0	0	0
Extortion/Blackmail	0	0	0	0
Bribery	0	0	0	0
Stolen Property Offenses	4	4	0	0
Drug/Narcotic Violations	92	78	70	19
Drug Equipment Violations	88	75	30	10
Gambling Offenses	0	0	0	0
Pornography/Obscene Material	0	0	0	0
Prostitution Offenses	0	0	0	0
Weapons Law Violations	1	1	0	1

Offenses

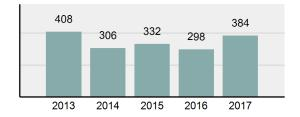
Arrest Overview

•	Arrest Total	384
•	% change from 2016	28.86%
•	Adult Arrest total	334
•	Juvenile Arrest total	50
•	Arrest Rate per 100,000 population	2,953.85

Total Offenses - 5 year trend



Total Arrests - 5 year trend



	Arrests		
Group "B" Arrests	Adult	Juvenile	
Runaway	0	1	
Bad Checks	1	0	
Curfew/Loitering/Vagrancy Violations	0	0	
Disorderly Conduct	0	0	
DUI	56	0	
Drunkenness	0	0	
Family Offenses, Nonviolent	0	0	
Liquor Law Violations	3	1	
Peeping Tom	0	0	
Trespass of Real Property	7	0	
All Other Offenses	95	5	
Total Group "B"	162	7	

435

294

172

43

Total Group "A"