GOODING Police Department

Offense Overview

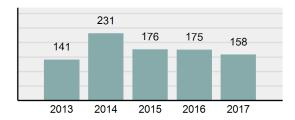
•	Offense Total	158
•	% change from 2016	-9.71%
•	# of cleared offenses	92
•	Percent Cleared	58.23%
•	Group "A" Crime Rate per 100,000 population	4,538.93
•	Summary based reporting crime rate per 100,000 populated is calculated for other state crime comparisons only.	1,321.46

Arrest Overview

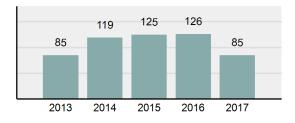
•	Arrest Total	85
•	% change from 2016	-32.54%
•	Adult Arrest total	75
•	Juvenile Arrest total	10

- Juvenile Arrest total
- 2,441.83 Arrest Rate per 100,000 population

Total Offenses - 5 year trend



Total Arrests - 5 year trend



	Offer	nses	Arre	ests
Group "A" Offenses	# Reported	# Cleared	Adult	Juvenile
Murder	0	0	0	0
Negligent Manslaughter	0	0	0	0
Rape	1	1	0	0
Sodomy	0	0	0	0
Sexual Assault w/Obj	0	0	0	0
Fondling	1	1	1	0
Aggravated Assault	12	11	6	1
Simple Assault	30	21	13	1
Intimidation	1	1	0	0
Kidnapping	0	0	0	0
Incest	0	0	0	0
Statutory Rape	0	0	0	0
Robbery	1	1	1	0
Burglary/Breaking and Entering	14	0	0	0
Larceny/Theft Offenses	15	2	0	0
Motor Vehicle Theft	3	1	0	0
Arson	0	0	0	0
Destruction Of Property	19	3	1	0
Counterfeiting/Forgery	3	2	2	0
Fraud Offenses	12	6	2	0
Embezzlement	0	0	0	0
Extortion/Blackmail	0	0	0	0
Bribery	0	0	0	0
Stolen Property Offenses	0	0	0	0
Drug/Narcotic Violations	23	21	8	4
Drug Equipment Violations	22	21	6	1
Gambling Offenses	0	0	0	0
Pornography/Obscene Material	1	0	0	0
Prostitution Offenses	0	0	0	0
Weapons Law Violations	0	0	0	0
Total Group "A"	158	92	40	7

Population:

County:

3,481

Gooding

	Arrests		
Group "B" Arrests	Adult	Juvenile	
Runaway	0	0	
Bad Checks	0	0	
Curfew/Loitering/Vagrancy Violations	0	0	
Disorderly Conduct	2	0	
DUI	3	0	
Drunkenness	0	0	
Family Offenses, Nonviolent	0	0	
Liquor Law Violations	0	0	
Peeping Tom	0	0	
Trespass of Real Property	1	0	
All Other Offenses	29	3	
Total Group "B"	35	3	

HAGERMAN Police Department

Offense Overview

•	Offense Total	7
•	% change from 2016	-66.67%
•	# of cleared offenses	4
•	Percent Cleared	57.14%
•	Group "A" Crime Rate per 100,000 population	797.27
•	Summary based reporting crime rate per 100,000 populated is calculated for other state crime comparisons only.	113.90

Arrest Overview

•	Arrest Total	8
•	% change from 2016	700%

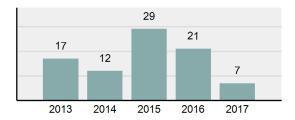
2

6

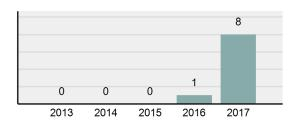
911.16

- Adult Arrest total
- Juvenile Arrest total
- Arrest Rate per 100,000
 population

Total Offenses - 5 year trend



Total Arrests - 5 year trend



	Offe	nses	Arre	ests
Group "A" Offenses	# Reported	# Cleared	Adult	Juvenile
Murder	0	0	0	0
Negligent Manslaughter	0	0	0	0
Rape	0	0	0	0
Sodomy	0	0	0	0
Sexual Assault w/Obj	0	0	0	0
Fondling	0	0	0	0
Aggravated Assault	0	0	0	0
Simple Assault	1	0	0	0
Intimidation	0	0	0	0
Kidnapping	0	0	0	0
Incest	0	0	0	0
Statutory Rape	0	0	0	0
Robbery	0	0	0	0
Burglary/Breaking and Entering	0	0	0	0
Larceny/Theft Offenses	0	0	0	0
Motor Vehicle Theft	1	0	0	0
Arson	0	0	0	0
Destruction Of Property	0	0	0	0
Counterfeiting/Forgery	0	0	0	0
Fraud Offenses	0	0	0	0
Embezzlement	0	0	0	0
Extortion/Blackmail	0	0	0	0
Bribery	0	0	0	0
Stolen Property Offenses	0	0	0	0
Drug/Narcotic Violations	3	2	2	0
Drug Equipment Violations	2	2	0	0
Gambling Offenses	0	0	0	0
Pornography/Obscene Material	0	0	0	0
Prostitution Offenses	0	0	0	0
Weapons Law Violations	0	0	0	0
Total Group "A"	7	4	2	0

Population:

County:

878

Gooding

	Arrests		
Group "B" Arrests	Adult	Juvenile	
Runaway	0	0	
Bad Checks	0	0	
Curfew/Loitering/Vagrancy Violations	0	0	
Disorderly Conduct	0	0	
DUI	0	0	
Drunkenness	0	0	
Family Offenses, Nonviolent	0	0	
Liquor Law Violations	0	0	
Peeping Tom	0	0	
Trespass of Real Property	0	0	
All Other Offenses	0	6	
Total Group "B"	0	6	

Agency/County Information

WENDELL Police Department

Offense Overview

•	Offense Total	165
•	% change from 2016	3.13%
•	# of cleared offenses	85
•	Percent Cleared	51.52%
•	Group "A" Crime Rate per 100,000 population	6,111.11
•	Summary based reporting crime rate per 100,000 populated is calculated for other state crime comparisons only.	2,000.00

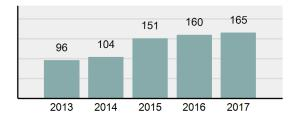
Arrest Overview

•	Arrest Total	92
•	% change from 2016	-6.12%
•	Adult Arrest total	78

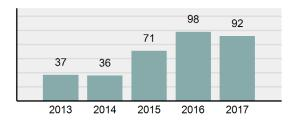
14

- Juvenile Arrest total
- Arrest Rate per 100,000 3,407.41
 population

Total Offenses - 5 year trend



Total Arrests - 5 year trend



	Offer	nses	Arre	ests
Group "A" Offenses	# Reported	# Cleared	Adult	Juvenile
Murder	0	0	0	0
Negligent Manslaughter	0	0	0	0
Rape	2	0	0	0
Sodomy	0	0	0	0
Sexual Assault w/Obj	0	0	0	0
Fondling	0	0	0	0
Aggravated Assault	1	1	1	0
Simple Assault	12	5	3	1
Intimidation	0	0	0	0
Kidnapping	1	1	0	0
Incest	0	0	0	0
Statutory Rape	0	0	0	0
Robbery	0	0	0	о
Burglary/Breaking and Entering	35	0	0	0
Larceny/Theft Offenses	12	2	1	0
Motor Vehicle Theft	4	1	0	0
Arson	0	0	0	0
Destruction Of Property	14	5	2	6
Counterfeiting/Forgery	3	0	0	0
Fraud Offenses	2	1	1	0
Embezzlement	0	0	0	0
Extortion/Blackmail	0	0	0	0
Bribery	0	0	0	0
Stolen Property Offenses	0	0	0	0
Drug/Narcotic Violations	44	38	35	4
Drug Equipment Violations	34	31	7	1
Gambling Offenses	0	0	0	0
Pornography/Obscene Material	0	0	0	0
Prostitution Offenses	0	0	0	0
Weapons Law Violations	1	0	0	0
Total Group "A"	165	85	50	12

Population:

County:

2,700

Gooding

	Arrests		
Group "B" Arrests	Adult	Juvenile	
Runaway	0	0	
Bad Checks	0	0	
Curfew/Loitering/Vagrancy Violations	0	0	
Disorderly Conduct	2	0	
DUI	10	0	
Drunkenness	0	0	
Family Offenses, Nonviolent	0	0	
Liquor Law Violations	1	0	
Peeping Tom	0	0	
Trespass of Real Property	3	0	
All Other Offenses	12	2	
Total Group "B"	28	2	

GOODING County Sheriff's Office

Offense Overview

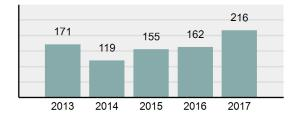
•	Offense Total	216
•	% change from 2016	33.33%
•	# of cleared offenses	117
•	Percent Cleared	54.17%
•	Group "A" Crime Rate per 100,000 population	2,633.83
•	Summary based reporting crime rate per 100,000 populated is calculated for other state crime comparisons only.	902.33

Arrest Overview

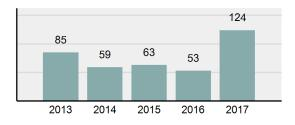
•	Arrest Total	124
•	% change from 2016	133.96%
•	Adult Arrest total	111
•	Juvenile Arrest total	13

- Juvenile Arrest total .
- 1,512.01 Arrest Rate per 100,000 population

Total Offenses - 5 year trend



Total Arrests - 5 year trend



			g	
	Offenses		Arrests	
Group "A" Offenses	# Reported	# Cleared	Adult	Juvenile
Murder	0	0	0	0
Negligent Manslaughter	0	0	0	0
Rape	1	1	0	1
Sodomy	0	0	0	0
Sexual Assault w/Obj	0	0	0	0
Fondling	3	2	0	2
Aggravated Assault	12	12	8	0
Simple Assault	35	21	13	0
Intimidation	1	0	0	0
Kidnapping	0	0	0	0
Incest	0	0	0	0
Statutory Rape	0	0	0	0
Robbery	1	0	0	0
Burglary/Breaking and Entering	17	3	2	0
Larceny/Theft Offenses	27	6	4	1
Motor Vehicle Theft	16	2	0	0
Arson	0	0	0	0
Destruction Of Property	5	3	0	3
Counterfeiting/Forgery	0	0	0	0
Fraud Offenses	10	0	0	0
Embezzlement	0	0	0	0
Extortion/Blackmail	0	0	0	0
Bribery	0	0	0	0
Stolen Property Offenses	4	3	2	0
Drug/Narcotic Violations	51	37	39	3
Drug Equipment Violations	33	27	6	0
Gambling Offenses	0	0	0	0
Pornography/Obscene Material	0	0	0	0
Prostitution Offenses	0	0	0	0
Weapons Law Violations	0	0	0	0
Total Group "A"	216	117	74	10

Population:

County:

8,201

Gooding

	Arrests		
Group "B" Arrests	Adult	Juvenile	
Runaway	0	0	
Bad Checks	0	0	
Curfew/Loitering/Vagrancy Violations	0	0	
Disorderly Conduct	4	0	
DUI	7	0	
Drunkenness	0	0	
Family Offenses, Nonviolent	0	0	
Liquor Law Violations	1	0	
Peeping Tom	0	0	
Trespass of Real Property	1	0	
All Other Offenses	24	3	
Total Group "B"	37	3	

Gooding County Total

Population: County:

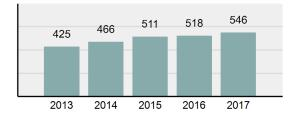
15,260

Gooding

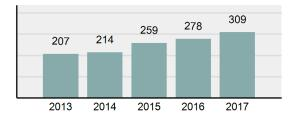
Offense Overview				
•	Offense Total	546	[
•	% change from 2016	5.41%		
•	# of cleared offenses	298		
•	Percent Cleared	54.58%		
•	Group "A" Crime Rate per 100,000 population	3,577.98		
•	Summary based reporting crime rate per 100,000 populated is calculated for other state crime comparisons only.	1,146.79		
Arrest Overview				
•	Arrest Total	309		
•	% change from 2016	11.15%		
•	Adult Arrest total	266		
•	Juvenile Arrest total	43		

- Juvenile Arrest total
- 2,024.90 Arrest Rate per 100,000 population

Total Offenses - 5 year trend



Total Arrests - 5 year trend



	Offenses		Arrests	
Group "A" Offenses	# Reported	# Cleared	Adult	Juvenile
Murder	0	0	0	0
Negligent Manslaughter	0	0	0	0
Rape	4	2	0	1
Sodomy	0	0	0	0
Sexual Assault w/Obj	0	0	0	0
Fondling	4	3	1	2
Aggravated Assault	25	24	15	1
Simple Assault	78	47	29	2
Intimidation	2	1	0	0
Kidnapping	1	1	0	0
Incest	0	0	0	0
Statutory Rape	0	0	0	0
Robbery	2	1	1	0
Burglary/Breaking and Entering	66	3	2	0
Larceny/Theft Offenses	54	10	5	1
Motor Vehicle Theft	24	4	0	0
Arson	0	0	0	0
Destruction Of Property	38	11	3	9
Counterfeiting/Forgery	6	2	2	0
Fraud Offenses	24	7	3	0
Embezzlement	0	0	0	0
Extortion/Blackmail	0	0	0	0
Bribery	0	0	0	0
Stolen Property Offenses	4	3	2	0
Drug/Narcotic Violations	121	98	84	11
Drug Equipment Violations	91	81	19	2
Gambling Offenses	0	0	0	0
Pornography/Obscene Material	1	0	0	0
Prostitution Offenses	0	0	0	0
Weapons Law Violations	1	0	0	0
Total Group "A"	546	298	166	29

	Arrests		
Group "B" Arrests	Adult	Juvenile	
Runaway	0	0	
Bad Checks	0	0	
Curfew/Loitering/Vagrancy Violations	0	0	
Disorderly Conduct	8	0	
DUI	20	0	
Drunkenness	0	0	
Family Offenses, Nonviolent	0	0	
Liquor Law Violations	2	0	
Peeping Tom	0	0	
Trespass of Real Property	5	0	
All Other Offenses	65	14	
Total Group "B"	100	14	