COEUR D ALENE Police Department

Population: 51,364 County: Kootenai

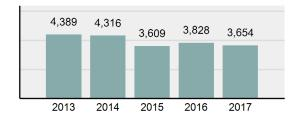
•	Offense Total	3,654
•	% change from 2016	-4.55%
•	# of cleared offenses	2,295
•	Percent Cleared	62.81%
•	Group "A" Crime Rate per 100,000 population	7,113.93
•	Summary based reporting crime rate per 100,000 populated is calculated for other state crime comparisons only.	2,638.03

Arrest Overview

Offense Overview

•	Arrest Total	3,087
•	% change from 2016	15.06%
•	Adult Arrest total	2,645
•	Juvenile Arrest total	442
•	Arrest Rate per 100,000 population	6,010.05

Total Offenses - 5 year trend



2,980	2,904	2,600	2,683	3,087
2013	2014	2015	2016	2017

	Offenses		Arrests	
Group "A" Offenses	# Reported	# Cleared	Adult	Juvenile
Murder	4	1	1	0
Negligent Manslaughter	0	0	0	0
Rape	38	29	10	8
Sodomy	0	0	0	0
Sexual Assault w/Obj	8	6	2	0
Fondling	29	17	6	3
Aggravated Assault	132	109	66	9
Simple Assault	642	581	319	54
Intimidation	92	84	36	8
Kidnapping	4	3	3	0
Incest	2	1	0	0
Statutory Rape	4	3	2	0
Robbery	11	5	4	1
Burglary/Breaking and Entering	179	31	15	0
Larceny/Theft Offenses	911	290	200	62
Motor Vehicle Theft	62	11	4	0
Arson	18	6	3	2
Destruction Of Property	330	99	25	30
Counterfeiting/Forgery	32	16	10	0
Fraud Offenses	135	41	11	1
Embezzlement	17	9	3	1
Extortion/Blackmail	1	0	0	0
Bribery	0	0	0	0
Stolen Property Offenses	23	23	21	0
Drug/Narcotic Violations	489	461	431	46
Drug Equipment Violations	450	437	166	5
Gambling Offenses	0	0	0	0
Pornography/Obscene Material	10	6	2	0
Prostitution Offenses	1	0	0	0
Weapons Law Violations	30	26	8	5
Total Group "A"	3,654	2,295	1,348	235

	Arre	ests
Group "B" Arrests	Adult	Juvenile
Runaway	0	72
Bad Checks	4	0
Curfew/Loitering/Vagrancy Violations	0	2
Disorderly Conduct	96	11
DUI	318	0
Drunkenness	0	0
Family Offenses, Nonviolent	94	2
Liquor Law Violations	85	17
Peeping Tom	0	0
Trespass of Real Property	31	0
All Other Offenses	669	103
Total Group "B"	1,297	207

POST FALLS Police Department

Population: 32,583
County: Kootenai

Arrests

Juvenile

Offenses

Offense Overview			
•	Offense Total	1,823	
•	% change from 2016	2.07%	
•	# of cleared offenses	1,165	
•	Percent Cleared	63.91%	
•	Group "A" Crime Rate per 100,000 population	5,594.94	
•	Summary based reporting crime rate per 100,000 populated is calculated for other state crime comparisons only.	2,532.00	

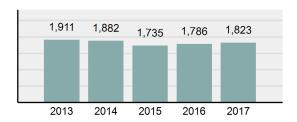
Group "A" Offenses	# Reported	# Cleared	Adult
Murder	0	0	
Negligent Manslaughter	1	1	
Rape	5	5	
Sodomy	1	1	
Sexual Assault w/Obj	0	0	
Fondling	8	7	
Aggravated Assault	56	56	3
Simple Assault	178	166	10
Intimidation	16	13	
Kidnapping	2	2	
Incest	2	0	
Statutory Rape	2	2	
Robbery	4	3	
Burglary/Breaking and Entering	98	24	2
Larceny/Theft Offenses	618	297	28
Motor Vehicle Theft	41	6	
Arson	3	2	

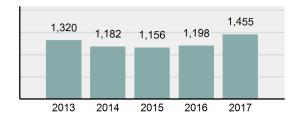
Arrest Overview

•	Arrest Total	1,455
•	% change from 2016	21.45%
•	Adult Arrest total	1,169
•	Juvenile Arrest total	286
•	Arrest Rate per 100,000 population	4,465.52

Destruction Of Property Counterfeiting/Forgery Fraud Offenses Embezzlement Extortion/Blackmail Bribery Stolen Property Offenses Drug/Narcotic Violations **Drug Equipment Violations** Gambling Offenses Pornography/Obscene Material **Prostitution Offenses** Weapons Law Violations Total Group "A" 1,823 1,165

Total Offenses - 5 year trend





	Arre	ests
Group "B" Arrests	Adult	Juvenile
Runaway	0	34
Bad Checks	3	0
Curfew/Loitering/Vagrancy Violations	2	19
Disorderly Conduct	22	2
DUI	119	0
Drunkenness	0	0
Family Offenses, Nonviolent	2	0
Liquor Law Violations	19	16
Peeping Tom	0	0
Trespass of Real Property	19	2
All Other Offenses	207	43
Total Group "B"	393	116

RATHDRUM Police Department

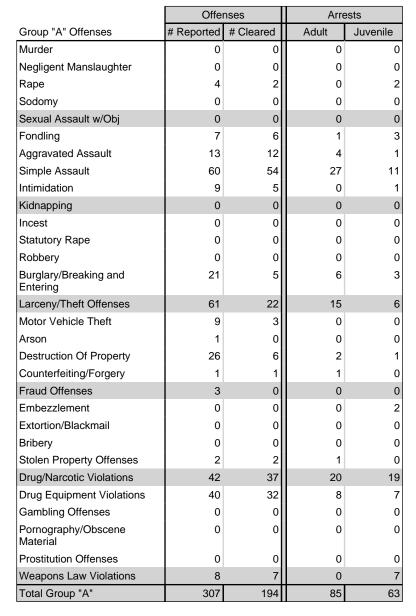
Population: 8,113 County: Kootenai

Offense Overview			
•	Offense Total	307	
•	% change from 2016	-26.02%	
•	# of cleared offenses	194	
•	Percent Cleared	63.19%	
•	Group "A" Crime Rate per 100,000 population	3,784.05	
•	Summary based reporting crime rate per 100,000 populated is calculated for other state crime comparisons only.	1,343.52	

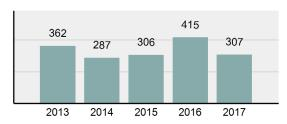
307
6.02 %
194
3.19%
84.05
43.52

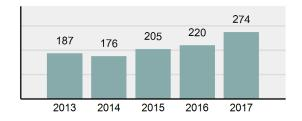
Arrest Overview

•	Arrest Total	274
•	% change from 2016	24.55%
•	Adult Arrest total	179
•	Juvenile Arrest total	95
•	Arrest Rate per 100,000 population	3,377.30



Total Offenses - 5 year trend





	Arrests		
Group "B" Arrests	Adult	Juvenile	
Runaway	0	15	
Bad Checks	0	0	
Curfew/Loitering/Vagrancy Violations	0	0	
Disorderly Conduct	3	0	
DUI	24	1	
Drunkenness	0	0	
Family Offenses, Nonviolent	2	0	
Liquor Law Violations	1	0	
Peeping Tom	0	0	
Trespass of Real Property	5	0	
All Other Offenses	59	16	
Total Group "B"	94	32	

SPIRIT LAKE Police Department

Population: 2,207
County: Kootenai

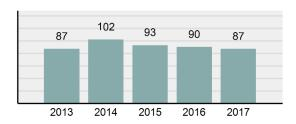
•	Offense Total	87
•	% change from 2016	-3.33%
•	# of cleared offenses	35
•	Percent Cleared	40.23%
•	Group "A" Crime Rate per 100,000 population	3,942.00
•	Summary based reporting crime rate per 100,000 populated is calculated for other state crime comparisons only.	1,540.55

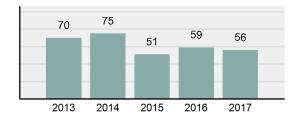
Arrest	Overview

Offense Overview

•	Arrest Total	56
•	% change from 2016	-5.08%
•	Adult Arrest total	44
•	Juvenile Arrest total	12
•	Arrest Rate per 100,000 population	2,537.38

Total Offenses - 5 year trend





	Offenses		Arrests	
Group "A" Offenses	# Reported	# Cleared	Adult	Juvenile
Murder	0	0	0	0
Negligent Manslaughter	0	0	0	0
Rape	0	0	0	0
Sodomy	0	0	0	0
Sexual Assault w/Obj	0	0	0	0
Fondling	4	4	1	0
Aggravated Assault	2	1	0	0
Simple Assault	14	8	7	0
Intimidation	1	0	0	0
Kidnapping	0	0	0	0
Incest	0	0	0	0
Statutory Rape	1	0	0	0
Robbery	0	0	0	0
Burglary/Breaking and Entering	3	0	0	0
Larceny/Theft Offenses	28	2	0	2
Motor Vehicle Theft	1	0	0	0
Arson	0	0	0	0
Destruction Of Property	8	1	0	0
Counterfeiting/Forgery	1	0	0	0
Fraud Offenses	1	0	0	0
Embezzlement	0	0	0	0
Extortion/Blackmail	0	0	0	0
Bribery	0	0	0	0
Stolen Property Offenses	0	0	0	0
Drug/Narcotic Violations	11	9	8	5
Drug Equipment Violations	9	9	0	1
Gambling Offenses	0	0	0	0
Pornography/Obscene Material	0	0	0	0
Prostitution Offenses	0	0	0	0
Weapons Law Violations	3	1	0	1
Total Group "A"	87	35	16	9

	Arrests		
Group "B" Arrests	Adult	Juvenile	
Runaway	0	1	
Bad Checks	0	0	
Curfew/Loitering/Vagrancy Violations	0	0	
Disorderly Conduct	1	0	
DUI	2	0	
Drunkenness	0	0	
Family Offenses, Nonviolent	1	0	
Liquor Law Violations	1	0	
Peeping Tom	0	0	
Trespass of Real Property	1	0	
All Other Offenses	22	2	
Total Group "B"	28	3	

KOOTENAI County Sheriff's Office

Population: 64,059 County: Kootenai

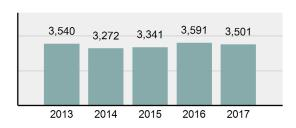
•	Offense Total	3,501
•	% change from 2016	-2.51%
•	# of cleared offenses	2,073
•	Percent Cleared	59.21%
•	Group "A" Crime Rate per 100,000 population	5,465.27
•	Summary based reporting crime rate per 100,000 populated is calculated for other state crime comparisons only.	2,057.48

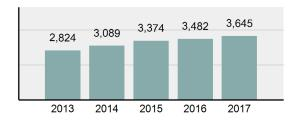
Arrest Overview

Offense Overview

•	Arrest Total	3,645
•	% change from 2016	4.68%
•	Adult Arrest total	3,356
•	Juvenile Arrest total	289
•	Arrest Rate per 100,000 population	5,690.07

Total Offenses - 5 year trend





	Offenses		Arrests	
Group "A" Offenses	# Reported	# Cleared	Adult	Juvenile
Murder	1	1	1	0
Negligent Manslaughter	0	0	0	0
Rape	25	11	4	1
Sodomy	0	0	0	0
Sexual Assault w/Obj	1	0	0	0
Fondling	24	15	6	2
Aggravated Assault	68	47	28	4
Simple Assault	504	425	159	12
Intimidation	16	14	3	0
Kidnapping	5	3	1	0
Incest	0	0	0	0
Statutory Rape	1	1	0	0
Robbery	6	3	1	0
Burglary/Breaking and Entering	290	71	37	7
Larceny/Theft Offenses	872	273	154	41
Motor Vehicle Theft	51	12	2	0
Arson	5	1	1	0
Destruction Of Property	373	92	15	0
Counterfeiting/Forgery	23	6	2	0
Fraud Offenses	33	8	1	0
Embezzlement	0	0	0	0
Extortion/Blackmail	1	0	0	0
Bribery	0	0	0	0
Stolen Property Offenses	25	22	9	1
Drug/Narcotic Violations	552	501	460	44
Drug Equipment Violations	601	549	90	5
Gambling Offenses	0	0	0	0
Pornography/Obscene Material	5	1	1	0
Prostitution Offenses	1	0	0	0
Weapons Law Violations	18	17	1	0
Total Group "A"	3,501	2,073	976	117

	Arrests		
Group "B" Arrests	Adult	Juvenile	
Runaway	0	45	
Bad Checks	1	0	
Curfew/Loitering/Vagrancy Violations	0	0	
Disorderly Conduct	71	1	
DUI	317	4	
Drunkenness	2	0	
Family Offenses, Nonviolent	37	0	
Liquor Law Violations	24	8	
Peeping Tom	0	0	
Trespass of Real Property	18	0	
All Other Offenses	1,910	114	
Total Group "B"	2,380	172	

Kootenai County Total

Offense Overview

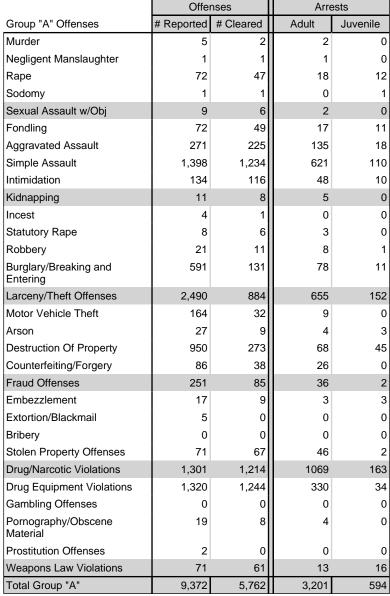
Population: 158,326 County: Kootenai

•	Offense Total	9,372
•	% change from 2016	-3.48%
•	# of cleared offenses	5,762
•	Percent Cleared	61.48%
•	Group "A" Crime Rate per 100,000 population	5,919.43
•	Summary based reporting crime rate per 100,000 populated is calculated for other state crime comparisons only.	2,299.69

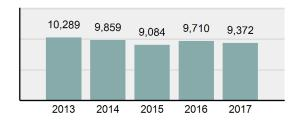
372		
8%		
'62		
8%		
.43		
.69		

Arrest Overview

•	Arrest Total	8,517
•	% change from 2016	11.45%
•	Adult Arrest total	7,393
•	Juvenile Arrest total	1,124
•	Arrest Rate per 100,000 population	5,379.41



Total Offenses - 5 year trend



7,381	7,426	7,386	7,642	8,517	
2013	2014	2015	2016	2017	

	Arrests		
Group "B" Arrests	Adult	Juvenile	
Runaway	0	167	
Bad Checks	8	0	
Curfew/Loitering/Vagrancy Violations	2	21	
Disorderly Conduct	193	14	
DUI	780	5	
Drunkenness	2	0	
Family Offenses, Nonviolent	136	2	
Liquor Law Violations	130	41	
Peeping Tom	0	0	
Trespass of Real Property	74	2	
All Other Offenses	2,867	278	
Total Group "B"	4,192	530	