CHUBBUCK Police Department

Population: 14,754
County: Bannock

Arrests

•	Offense Total	876
•	% change from 2016	-27.9%
•	# of cleared offenses	345
•	Percent Cleared	39.38%
•	Group "A" Crime Rate per 100,000 population	5,937.37
•	Summary based reporting crime rate per 100,000 populated is calculated for other state crime comparisons only.	3,287.24

Group "A" Offenses	# Reported	# Cleared	Adult	Juvenile
Murder	1	1	1	0
Negligent Manslaughter	0	0	0	0
Rape	1	0	0	0
Sodomy	0	0	0	0
Sexual Assault w/Obj	0	0	0	0
Fondling	2	1	0	0
Aggravated Assault	27	16	7	1
Simple Assault	122	54	17	2
Intimidation	13	3	2	0
Kidnapping	2	1	1	0
Incest	0	0	0	0
Statutory Rape	1	1	0	0
Robbery	3	1	0	0
Burglary/Breaking and Entering	46	7	2	0
Larceny/Theft Offenses	396	126	84	26
Motor Vehicle Theft	11	2	1	1
Arson	0	0	0	0
Destruction Of Property	43	12	5	3
Counterfeiting/Forgery	12	3	3	0
Fraud Offenses	54	11	8	0
Embezzlement	7	4	0	0
Extortion/Blackmail	0	0	0	0
Bribery	0	0	0	0
Stolen Property Offenses	4	3	5	0
Drug/Narcotic Violations	54	49	39	1
Drug Equipment Violations	61	49	12	2
Gambling Offenses	0	0	0	0
Pornography/Obscene Material	0	0	0	0
Prostitution Offenses	0	0	0	0
Weapons Law Violations	16	1	0	0
Total Group "A"	876	345	187	36

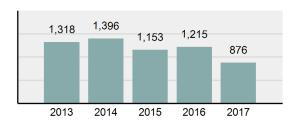
Offenses

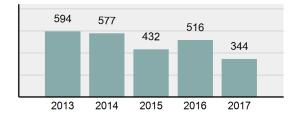
Arrest Overview

Offense Overview

•	Arrest Total	344
•	% change from 2016	-33.33%
•	Adult Arrest total	282
•	Juvenile Arrest total	62
•	Arrest Rate per 100,000 population	2,331.57

Total Offenses - 5 year trend





	Arrests	
Group "B" Arrests	Adult	Juvenile
Runaway	0	10
Bad Checks	0	0
Curfew/Loitering/Vagrancy Violations	0	1
Disorderly Conduct	6	2
DUI	20	0
Drunkenness	8	0
Family Offenses, Nonviolent	1	1
Liquor Law Violations	6	1
Peeping Tom	0	0
Trespass of Real Property	10	1
All Other Offenses	44	10
Total Group "B"	95	26

POCATELLO Police Department

Population: 54,814 County: Bannock

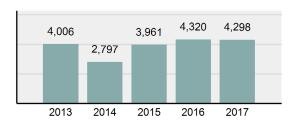
•	Offense Total	4,298
•	% change from 2016	-0.51%
•	# of cleared offenses	1,975
•	Percent Cleared	45.95%
•	Group "A" Crime Rate per 100,000 population	7,841.06
•	Summary based reporting crime rate per 100,000 populated is calculated for other state crime comparisons only.	3,440.73

Arrest Overview

Offense Overview

•	Arrest Total	2,861
•	% change from 2016	-4.6%
•	Adult Arrest total	2,277
•	Juvenile Arrest total	584
•	Arrest Rate per 100,000 population	5,219.47

Total Offenses - 5 year trend



2,739		2,940	2,999	2,861	
	906				
2013	2014	2015	2016	2017	

	Offenses		Arrests	
Group "A" Offenses	# Reported	# Cleared	Adult	Juvenile
Murder	1	1	2	0
Negligent Manslaughter	0	0	0	0
Rape	11	6	3	1
Sodomy	4	2	0	0
Sexual Assault w/Obj	0	0	0	0
Fondling	32	15	6	2
Aggravated Assault	216	157	81	4
Simple Assault	730	437	266	57
Intimidation	44	27	20	6
Kidnapping	9	9	8	0
Incest	0	0	0	0
Statutory Rape	3	1	1	0
Robbery	10	7	4	0
Burglary/Breaking and Entering	300	66	42	7
Larceny/Theft Offenses	1,217	328	254	59
Motor Vehicle Theft	124	25	13	6
Arson	7	2	2	0
Destruction Of Property	241	84	51	21
Counterfeiting/Forgery	87	31	27	0
Fraud Offenses	243	53	30	0
Embezzlement	9	6	4	0
Extortion/Blackmail	0	0	0	0
Bribery	0	0	0	0
Stolen Property Offenses	6	3	18	0
Drug/Narcotic Violations	514	373	304	37
Drug Equipment Violations	403	302	48	21
Gambling Offenses	0	0	0	0
Pornography/Obscene Material	17	4	1	0
Prostitution Offenses	0	0	0	0
Weapons Law Violations	70	36	14	11
Total Group "A"	4,298	1,975	1,199	232

	Arrests		
Group "B" Arrests	Adult	Juvenile	
Runaway	0	60	
Bad Checks	2	0	
Curfew/Loitering/Vagrancy Violations	0	26	
Disorderly Conduct	115	41	
DUI	248	3	
Drunkenness	20	0	
Family Offenses, Nonviolent	38	0	
Liquor Law Violations	24	24	
Peeping Tom	0	0	
Trespass of Real Property	64	3	
All Other Offenses	567	195	
Total Group "B"	1,078	352	

BANNOCK County Sheriff's Office

Population: 15,739 County: Bannock

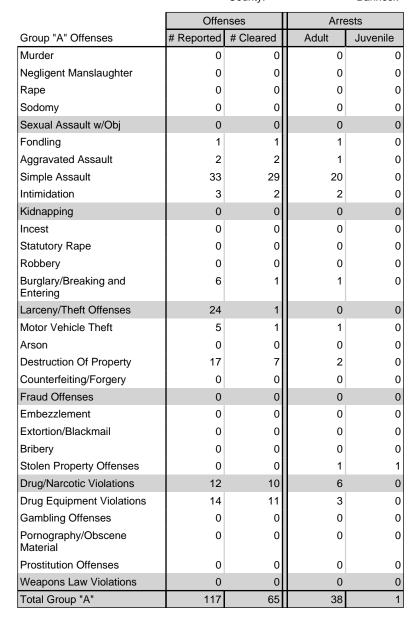
•	Offense Total	117
•	% change from 2016	-48.46%
•	# of cleared offenses	65
•	Percent Cleared	55.56%
•	Group "A" Crime Rate per 100,000 population	743.38
•	Summary based reporting crime rate per 100,000 populated is calculated for other state crime comparisons only.	235.08

117	
3.46%	
65	
5.56%	
43.38	
35.08	

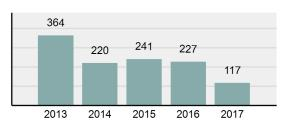
Arrest Overview

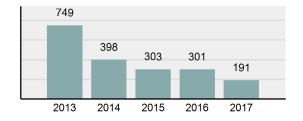
Offense Overview

•	Arrest Total	191
•	% change from 2016	-36.54%
•	Adult Arrest total	180
•	Juvenile Arrest total	11
•	Arrest Rate per 100,000 population	1,213.55



Total Offenses - 5 year trend





	Arrests		
Group "B" Arrests	Adult	Juvenile	
Runaway	0	0	
Bad Checks	0	0	
Curfew/Loitering/Vagrancy Violations	0	0	
Disorderly Conduct	6	2	
DUI	20	1	
Drunkenness	0	0	
Family Offenses, Nonviolent	0	0	
Liquor Law Violations	0	0	
Peeping Tom	0	0	
Trespass of Real Property	1	0	
All Other Offenses	115	7	
Total Group "B"	142	10	

Bannock County Total

Offense Overview

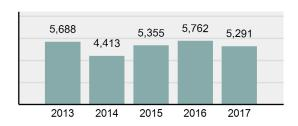
Population: 85,307
County: Bannock

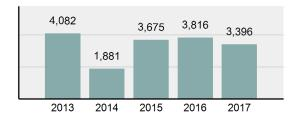
•	Offense Total	5,291
•	% change from 2016	-8.17%
•	# of cleared offenses	2,385
•	Percent Cleared	45.08%
•	Group "A" Crime Rate per 100,000 population	6,202.30
•	Summary based reporting crime rate per 100,000 populated is calculated for other state crime comparisons only.	2,822.75

Arrest Overview

•	Arrest Total	3,396
•	% change from 2016	-11.01%
•	Adult Arrest total	2,739
•	Juvenile Arrest total	657
•	Arrest Rate per 100,000 population	3,980.92

Total Offenses - 5 year trend





	Offenses		Arrests	
Group "A" Offenses	# Reported	# Cleared	Adult	Juvenile
Murder	2	2	3	0
Negligent Manslaughter	0	0	0	0
Rape	12	6	3	1
Sodomy	4	2	0	0
Sexual Assault w/Obj	0	0	0	0
Fondling	35	17	7	2
Aggravated Assault	245	175	89	5
Simple Assault	885	520	303	59
Intimidation	60	32	24	6
Kidnapping	11	10	9	0
Incest	0	0	0	0
Statutory Rape	4	2	1	0
Robbery	13	8	4	0
Burglary/Breaking and Entering	352	74	45	7
Larceny/Theft Offenses	1,637	455	338	85
Motor Vehicle Theft	140	28	15	7
Arson	7	2	2	0
Destruction Of Property	301	103	58	24
Counterfeiting/Forgery	99	34	30	0
Fraud Offenses	297	64	38	0
Embezzlement	16	10	4	0
Extortion/Blackmail	0	0	0	0
Bribery	0	0	0	0
Stolen Property Offenses	10	6	24	1
Drug/Narcotic Violations	580	432	349	38
Drug Equipment Violations	478	362	63	23
Gambling Offenses	0	0	0	0
Pornography/Obscene Material	17	4	1	0
Prostitution Offenses	0	0	0	0
Weapons Law Violations	86	37	14	11
Total Group "A"	5,291	2,385	1,424	269

	Arrests		
Group "B" Arrests	Adult	Juvenile	
Runaway	0	70	
Bad Checks	2	0	
Curfew/Loitering/Vagrancy Violations	0	27	
Disorderly Conduct	127	45	
DUI	288	4	
Drunkenness	28	0	
Family Offenses, Nonviolent	39	1	
Liquor Law Violations	30	25	
Peeping Tom	0	0	
Trespass of Real Property	75	4	
All Other Offenses	726	212	
Total Group "B"	1,315	388	