# **Agency 2017 Crime Report**

Group "A" Offenses

Negligent Manslaughter

Sexual Assault w/Obj

Murder

Rape

Sodomy

Fondling

# SALMON Police Department

Population: 3,040 County: Lemhi

Adult

Arrests

Juvenile

Offense Overview		
•	Offense Total	89
•	% change from 2016	74.51%
•	# of cleared offenses	46
•	Percent Cleared	51.69%
•	Group "A" Crime Rate per 100,000 population	2,927.63
•	Summary based reporting crime rate per 100,000 populated is calculated for other state crime comparisons only.	1,644.74

	89
2016	74.51%
enses	46
d	51.69%
e Rate per tion	2,927.63
d reporting 00,000 Iculated for e ally.	1,644.74

#### **Arrest Overview**

•	Arrest Total	51
•	% change from 2016	54.55%
•	Adult Arrest total	48
•	Juvenile Arrest total	3
•	Arrest Rate per 100,000 population	1,677.63

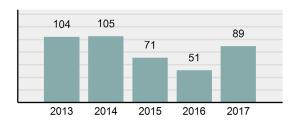
#### Aggravated Assault Simple Assault Intimidation Kidnapping Incest Statutory Rape Robbery Burglary/Breaking and Entering Larceny/Theft Offenses Motor Vehicle Theft Arson **Destruction Of Property** Counterfeiting/Forgery Fraud Offenses Embezzlement Extortion/Blackmail Bribery Stolen Property Offenses Drug/Narcotic Violations **Drug Equipment Violations** Gambling Offenses Pornography/Obscene Material **Prostitution Offenses**

Offenses

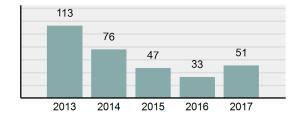
# Reported

# Cleared

### Total Offenses - 5 year trend



### Total Arrests - 5 year trend



	Arrests	
Group "B" Arrests	Adult	Juvenile
Runaway	0	0
Bad Checks	0	0
Curfew/Loitering/Vagrancy Violations	0	0
Disorderly Conduct	0	0
DUI	0	0
Drunkenness	0	0
Family Offenses, Nonviolent	0	0
Liquor Law Violations	0	0
Peeping Tom	0	0
Trespass of Real Property	0	0
All Other Offenses	0	0
Total Group "B"	0	0

Weapons Law Violations

Total Group "A"

# **Agency 2017 Crime Report**

# **LEMHI County Sheriff's Office**

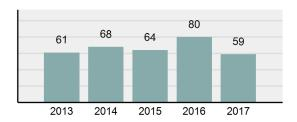
Population: 4,707 County: Lemhi

•	Offense Total	59
•	% change from 2016	-26.25%
•	# of cleared offenses	48
•	Percent Cleared	81.36%
•	Group "A" Crime Rate per 100,000 population	1,253.45
•	Summary based reporting crime rate per 100,000 populated is calculated for other state crime comparisons only.	361.16

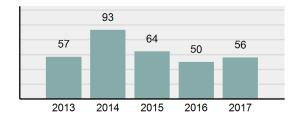
Offense Overview

•	Arrest Total	56
•	% change from 2016	12%
•	Adult Arrest total	56
•	Juvenile Arrest total	0
•	Arrest Rate per 100,000 population	1,189.72

## Total Offenses - 5 year trend



#### Total Arrests - 5 year trend



	Offenses		Arrests	
Group "A" Offenses	# Reported	# Cleared	Adult	Juvenile
Murder	0	0	0	0
Negligent Manslaughter	0	0	0	0
Rape	0	0	0	0
Sodomy	0	0	0	0
Sexual Assault w/Obj	0	0	0	0
Fondling	0	0	0	0
Aggravated Assault	4	4	4	0
Simple Assault	8	7	7	0
Intimidation	0	0	0	0
Kidnapping	0	0	0	0
Incest	0	0	0	0
Statutory Rape	0	0	0	0
Robbery	0	0	0	0
Burglary/Breaking and Entering	0	0	0	0
Larceny/Theft Offenses	11	1	1	0
Motor Vehicle Theft	1	1	1	0
Arson	1	1	1	0
Destruction Of Property	0	0	0	0
Counterfeiting/Forgery	0	0	0	0
Fraud Offenses	0	0	0	0
Embezzlement	0	0	0	0
Extortion/Blackmail	0	0	0	0
Bribery	0	0	0	0
Stolen Property Offenses	0	0	0	0
Drug/Narcotic Violations	16	16	16	0
Drug Equipment Violations	18	18	6	0
Gambling Offenses	0	0	0	0
Pornography/Obscene Material	0	0	0	0
Prostitution Offenses	0	0	0	0
Weapons Law Violations	0	0	0	0
Total Group "A"	59	48	36	0

	Arrests	
Group "B" Arrests	Adult	Juvenile
Runaway	0	0
Bad Checks	0	0
Curfew/Loitering/Vagrancy Violations	0	0
Disorderly Conduct	0	0
DUI	20	0
Drunkenness	0	0
Family Offenses, Nonviolent	0	0
Liquor Law Violations	0	0
Peeping Tom	0	0
Trespass of Real Property	0	0
All Other Offenses	0	0
Total Group "B"	20	0

# **Agency 2017 Crime Report**

# **Lemhi County Total**

Offense Overview

Population: 7,747 County: Lemhi

Adult

Arrests

Juvenile

Offenses

•	Offense Total	148
•	% change from 2016	12.98%
•	# of cleared offenses	94
•	Percent Cleared	63.51%
•	Group "A" Crime Rate per 100,000 population	1,910.42
•	Summary based reporting crime rate per 100,000 populated is calculated for other state crime comparisons only.	864.85

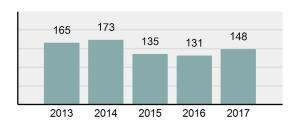
Group "A" Offenses	# Reported	# Cleared
Murder	0	0
Negligent Manslaughter	0	0
Rape	0	0
Sodomy	0	0
Sexual Assault w/Obj	0	0
Fondling	1	0
Aggravated Assault	29	20
Simple Assault	10	8
Intimidation	4	2
Kidnapping	0	0
Incest	0	0
Statutory Rape	0	0
Robbery	0	0
Burglary/Breaking and Entering	14	8
Larceny/Theft Offenses	21	2
Motor Vehicle Theft	2	1
Arson	1	1
Destruction Of Property	13	2
Counterfeiting/Forgery	1	0
Fraud Offenses	0	٥

#### **Arrest Overview**

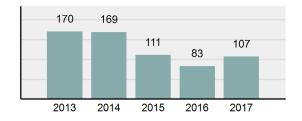
•	Arrest Total	107
•	% change from 2016	28.92%
•	Adult Arrest total	104
•	Juvenile Arrest total	3
•	Arrest Rate per 100,000 population	1,381.18

		Amente		
Total Group "A"	148	94	84	3
Weapons Law Violations	0	0	0	0
Prostitution Offenses	0	0	0	0
Pornography/Obscene Material	0	0	0	0
Gambling Offenses	0	0	0	0
Drug Equipment Violations	21	20	8	0
Drug/Narcotic Violations	30	30	32	0
Stolen Property Offenses	0	0	0	0
Bribery	0	0	0	0
Extortion/Blackmail	0	0	0	0
Embezzlement	1	0	0	0
Fraud Offenses	0	0	0	0
Counterfeiting/Forgery	1	0	0	0
Destruction Of Property	13	2	3	0
Arson	1	1	1	0
Motor Vehicle Theft	2	1	1	0
Larceny/Theft Offenses	21	2	2	0
Entering				

### Total Offenses - 5 year trend



#### Total Arrests - 5 year trend



	Arrests		
Group "B" Arrests	Adult	Juvenile	
Runaway	0	0	
Bad Checks	0	0	
Curfew/Loitering/Vagrancy Violations	0	0	
Disorderly Conduct	0	0	
DUI	20	0	
Drunkenness	0	0	
Family Offenses, Nonviolent	0	0	
Liquor Law Violations	0	0	
Peeping Tom	0	0	
Trespass of Real Property	0	0	
All Other Offenses	0	0	
Total Group "B"	20	0	