# **Agency 2017 Crime Report**

## **SHOSHONE Police Department**

Population: 1,506
County: Lincoln

Arrests

•	Offense Total	46
•	% change from 2016	-43.21%
•	# of cleared offenses	14
•	Percent Cleared	30.43%
•	Group "A" Crime Rate per 100,000 population	3,054.45
•	Summary based reporting crime rate per 100,000 populated is calculated for other state crime comparisons only.	1,261.62

Group "A" Offenses	# Reported	# Cleared	Adult	Juvenile
Murder	0	0	0	0
Negligent Manslaughter	0	0	0	0
Rape	0	0	0	0
Sodomy	0	0	0	0
Sexual Assault w/Obj	0	0	0	0
Fondling	0	0	0	0
Aggravated Assault	11	6	4	0
Simple Assault	7	1	1	0
Intimidation	2	0	0	0
Kidnapping	1	0	0	0
Incest	0	0	0	0
Statutory Rape	1	1	0	1
Robbery	0	0	0	0
Burglary/Breaking and Entering	4	0	0	0
Larceny/Theft Offenses	4	0	0	0
Motor Vehicle Theft	0	0	0	0
Arson	0	0	0	0
Destruction Of Property	3	1	0	0
Counterfeiting/Forgery	0	0	0	0
Fraud Offenses	0	0	0	0
Embezzlement	0	0	0	0
Extortion/Blackmail	0	0	0	0
Bribery	0	0	0	0
Stolen Property Offenses	0	0	0	0
Drug/Narcotic Violations	4	1	1	0
Drug Equipment Violations	8	4	3	0
Gambling Offenses	0	0	0	0
Pornography/Obscene Material	0	0	0	0
Prostitution Offenses	0	0	0	0
Weapons Law Violations	1	0	0	0
Total Group "A"	46	14	9	1

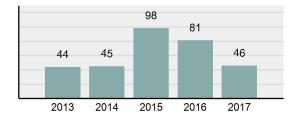
Offenses

#### **Arrest Overview**

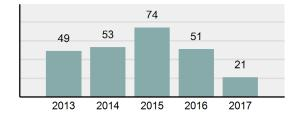
Offense Overview

•	Arrest Total	21
•	% change from 2016	-58.82%
•	Adult Arrest total	20
•	Juvenile Arrest total	1
•	Arrest Rate per 100,000 population	1,394.42

## Total Offenses - 5 year trend



### <u>Total Arrests - 5 year trend</u>



	Arrests		
Group "B" Arrests	Adult	Juvenile	
Runaway	0	0	
Bad Checks	0	0	
Curfew/Loitering/Vagrancy Violations	0	0	
Disorderly Conduct	0	0	
DUI	0	0	
Drunkenness	0	0	
Family Offenses, Nonviolent	0	0	
Liquor Law Violations	0	0	
Peeping Tom	0	0	
Trespass of Real Property	0	0	
All Other Offenses	11	0	
Total Group "B"	11	0	

# **Agency 2017 Crime Report**

## **Lincoln County Total**

Offense Overview

Population: 1,506 County: Lincoln

Arrests

•	Offense Total	46
•	% change from 2016	-67.83%
•	# of cleared offenses	14
•	Percent Cleared	30.43%
•	Group "A" Crime Rate per 100,000 population	3,054.45
•	Summary based reporting crime rate per 100,000 populated is calculated for other state crime comparisons only.	1,261.62

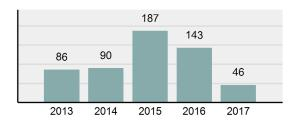
Group "A" Offenses	# Reported	# Cleared	Adult	Juvenile
Murder	0	0	0	0
Negligent Manslaughter	0	0	0	0
Rape	0	0	0	0
Sodomy	0	0	0	0
Sexual Assault w/Obj	0	0	0	0
Fondling	0	0	0	0
Aggravated Assault	11	6	4	0
Simple Assault	7	1	1	0
Intimidation	2	0	0	0
Kidnapping	1	0	0	0
Incest	0	0	0	0
Statutory Rape	1	1	0	1
Robbery	0	0	0	0
Burglary/Breaking and Entering	4	0	0	0
Larceny/Theft Offenses	4	0	0	0
Motor Vehicle Theft	0	0	0	0
Arson	0	0	0	0
Destruction Of Property	3	1	0	0
Counterfeiting/Forgery	0	0	0	0
Fraud Offenses	0	0	0	0
Embezzlement	0	0	0	0
Extortion/Blackmail	0	0	0	0
Bribery	0	0	0	0
Stolen Property Offenses	0	0	0	0
Drug/Narcotic Violations	4	1	1	0
Drug Equipment Violations	8	4	3	0
Gambling Offenses	0	0	0	0
Pornography/Obscene Material	0	0	0	0
Prostitution Offenses	0	0	0	0
Weapons Law Violations	1	0	0	0
Total Group "A"	46	14	9	1

Offenses

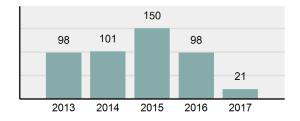
#### **Arrest Overview**

•	Arrest Total	21
•	% change from 2016	-78.57%
•	Adult Arrest total	20
•	Juvenile Arrest total	1
•	Arrest Rate per 100,000 population	1,394.42

## Total Offenses - 5 year trend



### Total Arrests - 5 year trend



	Arrests		
Group "B" Arrests	Adult	Juvenile	
Runaway	0	0	
Bad Checks	0	0	
Curfew/Loitering/Vagrancy Violations	0	0	
Disorderly Conduct	0	0	
DUI	0	0	
Drunkenness	0	0	
Family Offenses, Nonviolent	0	0	
Liquor Law Violations	0	0	
Peeping Tom	0	0	
Trespass of Real Property	0	0	
All Other Offenses	11	0	
Total Group "B"	11	0	