Agency 2017 Crime Report

LEWISTON Police Department

Population: 33,029
County: Nez Perce

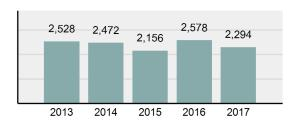
•	Offense Total	2,294
•	% change from 2016	-11.02%
•	# of cleared offenses	1,030
•	Percent Cleared	44.9%
•	Group "A" Crime Rate per 100,000 population	6,945.41
•	Summary based reporting crime rate per 100,000 populated is calculated for other state crime comparisons only.	3,360.68

Arrest Overview

Offense Overview

•	Arrest Total	1,960
•	% change from 2016	56.67%
•	Adult Arrest total	1,775
•	Juvenile Arrest total	185
•	Arrest Rate per 100,000 population	5,934.18

Total Offenses - 5 year trend



Total Arrests - 5 year trend

1,847	1,767			1,960	
		1,032	1,251		
2013	2014	2015	2016	2017	

	Offenses		Arrests	
Group "A" Offenses	# Reported	# Cleared	Adult	Juvenile
Murder	2	0	0	0
Negligent Manslaughter	0	0	0	0
Rape	11	6	4	0
Sodomy	0	0	0	0
Sexual Assault w/Obj	0	0	0	0
Fondling	28	7	3	2
Aggravated Assault	37	25	28	5
Simple Assault	272	222	144	45
Intimidation	3	3	2	1
Kidnapping	3	3	3	0
Incest	0	0	0	0
Statutory Rape	2	0	0	0
Robbery	7	1	0	0
Burglary/Breaking and Entering	198	58	60	19
Larceny/Theft Offenses	782	160	145	18
Motor Vehicle Theft	69	10	4	1
Arson	4	2	1	1
Destruction Of Property	268	59	29	15
Counterfeiting/Forgery	28	7	6	0
Fraud Offenses	92	4	1	2
Embezzlement	2	1	0	0
Extortion/Blackmail	0	0	0	0
Bribery	0	0	0	0
Stolen Property Offenses	11	6	0	0
Drug/Narcotic Violations	229	226	189	28
Drug Equipment Violations	220	218	90	6
Gambling Offenses	0	0	0	0
Pornography/Obscene Material	5	0	0	0
Prostitution Offenses	2	1	2	0
Weapons Law Violations	19	11	4	4
Total Group "A"	2,294	1,030	715	147

	Arrests		
Group "B" Arrests	Adult	Juvenile	
Runaway	0	0	
Bad Checks	1	0	
Curfew/Loitering/Vagrancy Violations	5	3	
Disorderly Conduct	57	5	
DUI	133	0	
Drunkenness	0	0	
Family Offenses, Nonviolent	22	0	
Liquor Law Violations	25	4	
Peeping Tom	0	0	
Trespass of Real Property	27	2	
All Other Offenses	790	24	
Total Group "B"	1,060	38	

Agency 2017 Crime Report

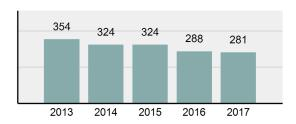
NEZ PERCE County Sheriff's Office

Population: 7,846
County: Nez Perce

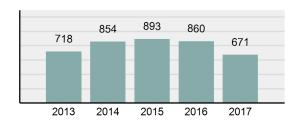
Offense Overview				
•	Offense Total	281		
•	% change from 2016	-2.43%		
•	# of cleared offenses	192		
•	Percent Cleared	68.33%		
•	Group "A" Crime Rate per 100,000 population	3,581.44		
•	Summary based reporting crime rate per 100,000 populated is calculated for other state crime comparisons only.	981.39		

•	Arrest Total	671
•	% change from 2016	-21.98%
•	Adult Arrest total	658
•	Juvenile Arrest total	13
•	Arrest Rate per 100,000 population	8,552.13

Total Offenses - 5 year trend



Total Arrests - 5 year trend



	Offenses		Arrests	
Group "A" Offenses	# Reported	# Cleared	Adult	Juvenile
Murder	0	0	0	0
Negligent Manslaughter	0	0	0	0
Rape	0	0	0	0
Sodomy	0	0	0	0
Sexual Assault w/Obj	0	0	0	0
Fondling	3	2	1	1
Aggravated Assault	6	6	8	0
Simple Assault	34	30	27	1
Intimidation	2	2	1	1
Kidnapping	0	0	0	0
Incest	0	0	0	0
Statutory Rape	1	1	0	0
Robbery	0	0	0	0
Burglary/Breaking and Entering	32	9	8	0
Larceny/Theft Offenses	38	7	10	0
Motor Vehicle Theft	1	0	0	0
Arson	0	0	0	0
Destruction Of Property	27	12	9	1
Counterfeiting/Forgery	2	0	0	0
Fraud Offenses	2	1	1	0
Embezzlement	0	0	0	0
Extortion/Blackmail	0	0	0	0
Bribery	0	0	0	0
Stolen Property Offenses	2	2	1	0
Drug/Narcotic Violations	64	59	55	1
Drug Equipment Violations	66	60	21	2
Gambling Offenses	0	0	0	0
Pornography/Obscene Material	0	0	0	0
Prostitution Offenses	0	0	0	0
Weapons Law Violations	1	1	1	0
Total Group "A"	281	192	143	7

	Arrests		
Group "B" Arrests	Adult	Juvenile	
Runaway	0	0	
Bad Checks	0	0	
Curfew/Loitering/Vagrancy Violations	0	0	
Disorderly Conduct	7	1	
DUI	44	0	
Drunkenness	0	0	
Family Offenses, Nonviolent	7	0	
Liquor Law Violations	4	2	
Peeping Tom	0	0	
Trespass of Real Property	3	1	
All Other Offenses	450	2	
Total Group "B"	515	6	

Agency 2017 Crime Report

Nez Perce County Total

Population: 40,875 County: Nez Perce

•	Offense Total	2,575
•	% change from 2016	-10.15%
•	# of cleared offenses	1,222
•	Percent Cleared	47.46%
•	Group "A" Crime Rate per 100,000 population	6,299.69
•	Summary based reporting crime rate per 100,000 populated is calculated for other state crime comparisons only.	2,903.98

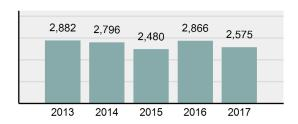
2,575
0.15%
1,222
7.46%
99.69
03.98

Arrest Overview

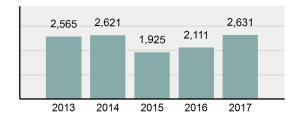
Offense Overview

•	Arrest Total	2,631
•	% change from 2016	24.63%
•	Adult Arrest total	2,433
•	Juvenile Arrest total	198
•	Arrest Rate per 100,000 population	6,436.70

Total Offenses - 5 year trend



Total Arrests - 5 year trend



	Offenses		Arrests	
Group "A" Offenses	# Reported	# Cleared	Adult	Juvenile
Murder	2	0	0	0
Negligent Manslaughter	0	0	0	0
Rape	11	6	4	0
Sodomy	0	0	0	0
Sexual Assault w/Obj	0	0	0	0
Fondling	31	9	4	3
Aggravated Assault	43	31	36	5
Simple Assault	306	252	171	46
Intimidation	5	5	3	2
Kidnapping	3	3	3	0
Incest	0	0	0	0
Statutory Rape	3	1	0	0
Robbery	7	1	0	0
Burglary/Breaking and Entering	230	67	68	19
Larceny/Theft Offenses	820	167	155	18
Motor Vehicle Theft	70	10	4	1
Arson	4	2	1	1
Destruction Of Property	295	71	38	16
Counterfeiting/Forgery	30	7	6	0
Fraud Offenses	94	5	2	2
Embezzlement	2	1	0	0
Extortion/Blackmail	0	0	0	0
Bribery	0	0	0	0
Stolen Property Offenses	13	8	1	0
Drug/Narcotic Violations	293	285	244	29
Drug Equipment Violations	286	278	111	8
Gambling Offenses	0	0	0	0
Pornography/Obscene Material	5	0	0	0
Prostitution Offenses	2	1	2	0
Weapons Law Violations	20	12	5	4
Total Group "A"	2,575	1,222	858	154

	Arrests		
Group "B" Arrests	Adult	Juvenile	
Runaway	0	0	
Bad Checks	1	0	
Curfew/Loitering/Vagrancy Violations	5	3	
Disorderly Conduct	64	6	
DUI	177	0	
Drunkenness	0	0	
Family Offenses, Nonviolent	29	0	
Liquor Law Violations	29	6	
Peeping Tom	0	0	
Trespass of Real Property	30	3	
All Other Offenses	1,240	26	
Total Group "B"	1,575	44	