### FRUITLAND Police Department

#### Offense Overview

	Department	Population:	5,205
*****			******

County:

5,205

Payette

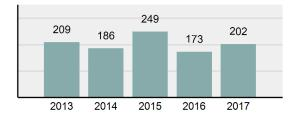
liens	e over view	
•	Offense Total	202
•	% change from 2016	16.76%
•	# of cleared offenses	81
•	Percent Cleared	40.1%
•	Group "A" Crime Rate per 100,000 population	3,880.88
•	Summary based reporting crime rate per 100,000 populated is calculated for other state crime comparisons only.	1,306.44

### Arrest Overview

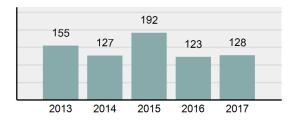
•	Arrest Total	128
•	% change from 2016	4.07%
•	Adult Arrest total	123
•	Juvenile Arrest total	5

2,459.17 Arrest Rate per 100,000 • population

### Total Offenses - 5 year trend



### Total Arrests - 5 year trend



	Offe	nses	Arre	ests
Group "A" Offenses	# Reported	# Cleared	Adult	Juvenile
Murder	0	0	0	0
Negligent Manslaughter	0	0	0	0
Rape	1	0	0	0
Sodomy	1	0	0	0
Sexual Assault w/Obj	0	0	0	0
Fondling	2	0	0	0
Aggravated Assault	3	1	1	0
Simple Assault	3	1	0	1
Intimidation	0	0	0	0
Kidnapping	0	0	0	0
Incest	0	0	0	0
Statutory Rape	0	0	0	0
Robbery	0	0	0	0
Burglary/Breaking and Entering	27	1	2	0
Larceny/Theft Offenses	35	1	1	0
Motor Vehicle Theft	2	0	0	0
Arson	0	0	0	0
Destruction Of Property	32	1	0	0
Counterfeiting/Forgery	5	1	2	0
Fraud Offenses	13	1	0	0
Embezzlement	0	0	0	0
Extortion/Blackmail	0	0	0	0
Bribery	0	0	0	0
Stolen Property Offenses	0	0	0	0
Drug/Narcotic Violations	36	35	33	2
Drug Equipment Violations	39	36	12	0
Gambling Offenses	0	0	0	0
Pornography/Obscene Material	0	0	0	0
Prostitution Offenses	0	0	0	0
Weapons Law Violations	3	3	2	0
Total Group "A"	202	81	53	3

	Arre	ests
Group "B" Arrests	Adult	Juvenile
Runaway	0	0
Bad Checks	0	0
Curfew/Loitering/Vagrancy Violations	0	0
Disorderly Conduct	0	0
DUI	11	0
Drunkenness	0	0
Family Offenses, Nonviolent	0	0
Liquor Law Violations	3	0
Peeping Tom	0	0
Trespass of Real Property	0	0
All Other Offenses	56	2
Total Group "B"	70	2

## **PAYETTE Police Department**

Offense Overview

*****	***********	*****	> <b>**************</b> **********************	********

Population:

County:

Γ

7,405 Payette

Offenses		Arre	ests	
orted	# Cleared	Adult	Juvenile	
0	0	0		
0	0	0		
3	2	3		
0	0	0		
0	0	0		

•	Offense Total	604
•	% change from 2016	15.71%
•	# of cleared offenses	399
•	Percent Cleared	66.06%
•	Group "A" Crime Rate per 100,000 population	8,156.65
•	Summary based reporting crime rate per 100,000 populated is calculated for other state crime comparisons only.	2,444.29
Arrest	Overview	

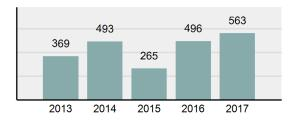
•	Arrest Total	563
•	% change from 2016	13.51%
•	Adult Arrest total	514
•	Juvenile Arrest total	49

- Juvenile Arrest total
- 7,602.97 Arrest Rate per 100,000 population

### Total Offenses - 5 year trend



### Total Arrests - 5 year trend



	Olle	1363	Alle	5313
Group "A" Offenses	# Reported	# Cleared	Adult	Juvenile
Murder	0	0	0	0
Negligent Manslaughter	0	0	0	0
Rape	3	2	3	0
Sodomy	0	0	0	0
Sexual Assault w/Obj	0	0	0	0
Fondling	5	1	0	0
Aggravated Assault	16	12	10	0
Simple Assault	76	57	26	8
Intimidation	2	1	0	0
Kidnapping	1	1	1	0
Incest	0	0	0	0
Statutory Rape	3	2	1	0
Robbery	0	0	0	0
Burglary/Breaking and Entering	24	5	2	3
Larceny/Theft Offenses	114	29	18	4
Motor Vehicle Theft	20	10	2	4
Arson	4	3	3	0
Destruction Of Property	33	5	1	2
Counterfeiting/Forgery	4	3	1	0
Fraud Offenses	18	3	0	0
Embezzlement	0	0	0	0
Extortion/Blackmail	0	0	0	0
Bribery	0	0	0	0
Stolen Property Offenses	4	1	0	0
Drug/Narcotic Violations	148	140	153	10
Drug Equipment Violations	121	117	24	1
Gambling Offenses	0	0	0	0
Pornography/Obscene Material	1	1	0	0
Prostitution Offenses	0	0	0	0
Weapons Law Violations	7	6	3	1
Total Group "A"	604	399	248	33

	Arre	ests
Group "B" Arrests	Adult	Juvenile
Runaway	0	2
Bad Checks	0	0
Curfew/Loitering/Vagrancy Violations	0	0
Disorderly Conduct	8	3
DUI	25	0
Drunkenness	0	0
Family Offenses, Nonviolent	4	0
Liquor Law Violations	6	0
Peeping Tom	0	0
Trespass of Real Property	0	0
All Other Offenses	223	11
Total Group "B"	266	16

## **PAYETTE County Sheriff's Office**

### Offense Overview

•	Offense Total	252
•	% change from 2016	-20%
•	# of cleared offenses	155
•	Percent Cleared	61.51%
•	Group "A" Crime Rate per 100,000 population	2,361.76
•	Summary based reporting crime rate per 100,000 populated is calculated for other state crime comparisons only.	852.86

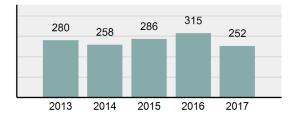
#### Arrest Overview

•	Arrest Total	602
•	% change from 2016	-5.49%
•	Adult Arrest total	593

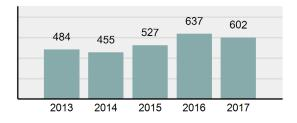
9

- Juvenile Arrest total
- Arrest Rate per 100,000 5,641.99
   population

### Total Offenses - 5 year trend



#### Total Arrests - 5 year trend



	Offenses		Arrests		
Group "A" Offenses	# Reported	# Cleared	Adult	Juvenile	
Murder	0	0	0	0	
Negligent Manslaughter	0	0	0	0	
Rape	1	0	0	0	
Sodomy	0	0	0	0	
Sexual Assault w/Obj	0	0	0	0	
Fondling	1	0	0	0	
Aggravated Assault	13	10	5	1	
Simple Assault	39	37	13	2	
Intimidation	1	0	0	0	
Kidnapping	2	1	0	0	
Incest	0	0	0	0	
Statutory Rape	1	0	0	0	
Robbery	0	0	0	0	
Burglary/Breaking and Entering	14	3	4	0	
Larceny/Theft Offenses	50	8	2	0	
Motor Vehicle Theft	13	4	1	1	
Arson	0	0	0	0	
Destruction Of Property	12	7	2	1	
Counterfeiting/Forgery	3	0	0	0	
Fraud Offenses	16	2	0	0	
Embezzlement	0	0	0	0	
Extortion/Blackmail	0	0	0	0	
Bribery	0	0	0	0	
Stolen Property Offenses	1	1	0	0	
Drug/Narcotic Violations	43	41	42	1	
Drug Equipment Violations	39	39	16	0	
Gambling Offenses	0	0	0	0	
Pornography/Obscene Material	1	0	0	0	
Prostitution Offenses	0	0	0	0	
Weapons Law Violations	2	2	0	0	
Total Group "A"	252	155	85	6	

Population:

County:

10,670

Payette

	Arrests		
Group "B" Arrests	Adult	Juvenile	
Runaway	0	0	
Bad Checks	1	0	
Curfew/Loitering/Vagrancy Violations	0	0	
Disorderly Conduct	4	0	
DUI	28	0	
Drunkenness	0	0	
Family Offenses, Nonviolent	0	0	
Liquor Law Violations	3	1	
Peeping Tom	0	0	
Trespass of Real Property	1	0	
All Other Offenses	471	2	
Total Group "B"	508	3	

## **Payette County Total**

### 

23,280

Population:

Pay	ette County Total				County:		Payette
Offense Overview			Offenses		Arrests		
•	Offense Total	1,058	Group "A" Offenses	# Reported	# Cleared	Adult	Juvenile
		4.75%	Murder	0	0	0	0
•	% change from 2016	4.75%	Negligent Manslaughter	0	0	0	0
•	# of cleared offenses	635	Rape	5	2	3	0
•	Percent Cleared	60.02%	Sodomy	1	0	0	0
•	Group "A" Crime Rate per	4,544.67	Sexual Assault w/Obj	0	0	0	0
<ul> <li>Group "A" Crime Rate per 100,000 population</li> </ul>		,	Fondling	8	1	0	0
	Summary based reporting	1,460.48	Aggravated Assault	32	23	16	1
	crime rate per 100,000	.,	Simple Assault	118	95	39	11
	populated is calculated for		Intimidation	3	1	0	0
	other state crime comparisons only.		Kidnapping	3	2	1	0
			Incest	0	0	0	0
A	Overview		Statutory Rape	4	2	1	0
Arrest	Overview		Robbery	0	0	0	0
•	Arrest Total	1,293	Burglary/Breaking and	65	9	8	3
•	% change from 2016	2.95%	Entering				
•	Adult Arrest total	1,230	Larceny/Theft Offenses	199	38	21	4
			Motor Vehicle Theft	35	14	3	5
•	Juvenile Arrest total	63	Arson	4	3	3	0
•	Arrest Rate per 100,000	5,554.12	Destruction Of Property	77	13	3	3
	population		Counterfeiting/Forgery	12	4	3	0
			Fraud Offenses	47	6	0	0
			Embezzlement	0	0	0	0
			Extortion/Blackmail	0	0	0	0
			Bribery	0	0	0	0

Stolen Property Offenses

Drug/Narcotic Violations

Gambling Offenses

Material

Pornography/Obscene

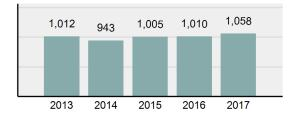
**Prostitution Offenses** 

Total Group "A"

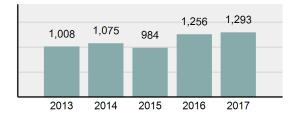
Weapons Law Violations

Drug Equipment Violations

### Total Offenses - 5 year trend



#### Total Arrests - 5 year trend



	,			
		Arrests		
Group "B" Arrests		Adult	Juvenile	
Runaway		0	2	
Bad Checks		1	0	
Curfew/Loitering/Vagrancy Viola	tions	0	0	
Disorderly Conduct		12	3	
DUI		64	0	
Drunkenness		0	0	
Family Offenses, Nonviolent		4	0	
Liquor Law Violations		12	1	
Peeping Tom		0	0	
Trespass of Real Property		1	0	
All Other Offenses		750	15	
Total Group "B"		844	21	

1,058