Agency 2017 Crime Report

MONTPELIER Police Department

Population: 2,492 County: Bear Lake

Arrests

•	Offense Total	155
•	% change from 2016	-8.28%
•	# of cleared offenses	77
•	Percent Cleared	49.68%
•	Group "A" Crime Rate per 100,000 population	6,219.90
•	Summary based reporting crime rate per 100,000 populated is calculated for other state crime comparisons only.	2,808.99

155
-8.28%
77
49.68%
6,219.90
2,808.99

Arrest Overview

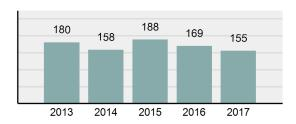
Offense Overview

•	Arrest Total	86
•	% change from 2016	-28.93%
•	Adult Arrest total	69
•	Juvenile Arrest total	17
•	Arrest Rate per 100,000 population	3,451.04

Group "A" Offenses # Reported # Cleared Adult Juvenile Murder Negligent Manslaughter Rape Sodomy Sexual Assault w/Obj Fondling Aggravated Assault Simple Assault Intimidation Kidnapping Incest Statutory Rape Robbery Burglary/Breaking and Entering Larceny/Theft Offenses Motor Vehicle Theft **Destruction Of Property** Counterfeiting/Forgery Fraud Offenses Embezzlement Extortion/Blackmail Bribery Stolen Property Offenses Drug/Narcotic Violations **Drug Equipment Violations Gambling Offenses** Pornography/Obscene Material **Prostitution Offenses** Weapons Law Violations

Offenses

Total Offenses - 5 year trend



Runaway **Bad Checks** Curfew/Loitering/Vagrancy Violations **Disorderly Conduct** DUI Drunkenness Family Offenses, Nonviolent Liquor Law Violations Peeping Tom Trespass of Real Property

Adult

Juvenile

Arrests

Total Arrests - 5 year trend

141 121 86	
2013 2014 2015 2016 2017	

All Other Offenses

Total Group "B"

Total Group "A"

Group "B" Arrests

Agency 2017 Crime Report

BEAR LAKE County Sheriff's Office

Population: 3,496 County: Bear Lake

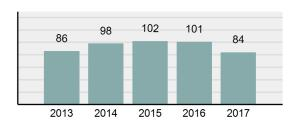
Offense Overview				
•	Offense Total	84		
•	% change from 2016	-16.83%		
•	# of cleared offenses	14		
•	Percent Cleared	16.67%		
•	Group "A" Crime Rate per 100,000 population	2,402.75		
•	Summary based reporting crime rate per 100,000 populated is calculated for other state crime	1,258.58		

•	Offense Total	84
•	% change from 2016	-16.83%
•	# of cleared offenses	14
•	Percent Cleared	16.67%
•	Group "A" Crime Rate per 100,000 population	2,402.75
•	Summary based reporting crime rate per 100,000 populated is calculated for other state crime comparisons only.	1,258.58

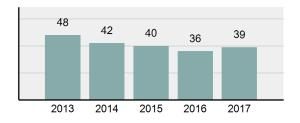
Arrest Overview

•	Arrest Total	39
•	% change from 2016	8.33%
•	Adult Arrest total	32
•	Juvenile Arrest total	7
•	Arrest Rate per 100,000	1,115.56

Total Offenses - 5 year trend



Total Arrests - 5 year trend



	Offer	nses	Arre	ests
Group "A" Offenses	# Reported	# Cleared	Adult	Juvenile
Murder	0	0	0	0
Negligent Manslaughter	0	0	0	0
Rape	0	0	0	0
Sodomy	0	0	0	0
Sexual Assault w/Obj	0	0	0	0
Fondling	3	0	0	0
Aggravated Assault	0	0	0	0
Simple Assault	8	4	2	2
Intimidation	0	0	0	0
Kidnapping	0	0	0	0
Incest	0	0	0	0
Statutory Rape	0	0	0	0
Robbery	0	0	0	0
Burglary/Breaking and Entering	16	3	3	0
Larceny/Theft Offenses	24	1	1	0
Motor Vehicle Theft	4	2	0	2
Arson	0	0	0	0
Destruction Of Property	19	2	1	0
Counterfeiting/Forgery	2	2	2	1
Fraud Offenses	7	0	0	0
Embezzlement	0	0	0	0
Extortion/Blackmail	0	0	0	0
Bribery	0	0	0	0
Stolen Property Offenses	0	0	0	0
Drug/Narcotic Violations	0	0	0	0
Drug Equipment Violations	0	0	0	0
Gambling Offenses	0	0	0	0
Pornography/Obscene Material	1	0	0	0
Prostitution Offenses	0	0	0	0
Weapons Law Violations	0	0	0	0
Total Group "A"	84	14	9	5

	Arrests	
Group "B" Arrests	Adult	Juvenile
Runaway	0	0
Bad Checks	0	0
Curfew/Loitering/Vagrancy Violations	0	0
Disorderly Conduct	0	0
DUI	10	0
Drunkenness	1	0
Family Offenses, Nonviolent	0	0
Liquor Law Violations	4	2
Peeping Tom	0	0
Trespass of Real Property	0	0
All Other Offenses	8	0
Total Group "B"	23	2

Agency 2017 Crime Report

Bear Lake County Total

Offense Overview

Population: 5,988
County: Bear Lake

Arrests

•	Offense Total	239
•	% change from 2016	-11.48%
•	# of cleared offenses	91
•	Percent Cleared	38.08%
•	Group "A" Crime Rate per 100,000 population	3,991.32
•	Summary based reporting crime rate per 100,000 populated is calculated for other state crime comparisons only.	1,903.81

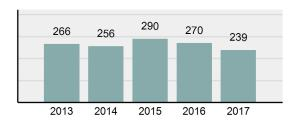
Group "A" Offenses	# Reported	# Cleared	Adult	Juvenile
Murder	0	0	0	0
Negligent Manslaughter	0	0	0	0
Rape	4	3	1	0
Sodomy	1	1	0	0
Sexual Assault w/Obj	0	0	0	0
Fondling	9	6	1	2
Aggravated Assault	2	2	2	0
Simple Assault	36	27	9	4
Intimidation	0	0	0	0
Kidnapping	0	0	0	0
Incest	0	0	0	0
Statutory Rape	0	0	0	0
Robbery	0	0	0	0
Burglary/Breaking and Entering	20	5	3	3
Larceny/Theft Offenses	80	15	6	4
Motor Vehicle Theft	8	5	1	4
Arson	0	0	0	0
Destruction Of Property	33	3	1	0
Counterfeiting/Forgery	4	2	2	1
Fraud Offenses	13	2	2	0
Embezzlement	0	0	0	0
Extortion/Blackmail	0	0	0	0
Bribery	0	0	0	0
Stolen Property Offenses	2	0	0	0
Drug/Narcotic Violations	16	14	8	1
Drug Equipment Violations	8	5	2	1
Gambling Offenses	0	0	0	0
Pornography/Obscene Material	1	0	0	0
Prostitution Offenses	0	0	0	0
Weapons Law Violations	2	1	1	0
Total Group "A"	239	91	39	20

Offenses

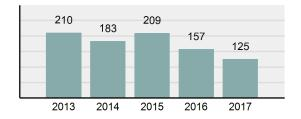
Arrest Overview

•	Arrest Total	125
•	% change from 2016	-20.38%
•	Adult Arrest total	101
•	Juvenile Arrest total	24
•	Arrest Rate per 100,000 population	2,087.51

Total Offenses - 5 year trend



Total Arrests - 5 year trend



	Arrests	
Group "B" Arrests	Adult	Juvenile
Runaway	0	0
Bad Checks	2	0
Curfew/Loitering/Vagrancy Violations	0	1
Disorderly Conduct	4	0
DUI	18	0
Drunkenness	1	0
Family Offenses, Nonviolent	0	0
Liquor Law Violations	11	2
Peeping Tom	0	0
Trespass of Real Property	1	0
All Other Offenses	25	1
Total Group "B"	62	4