KELLOGG Police Department

Population: 2,074
County: Shoshone

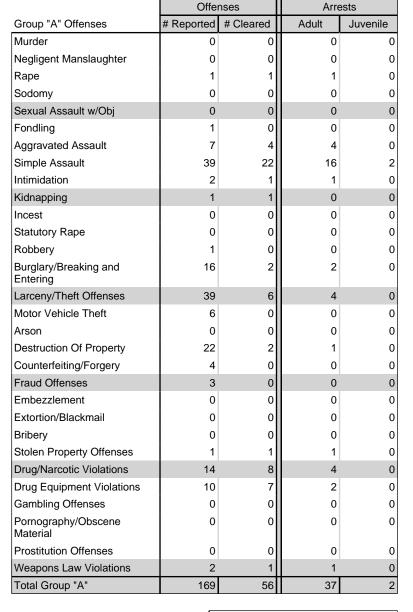
•	Offense Total	169
•	% change from 2016	4.32%
•	# of cleared offenses	56
•	Percent Cleared	33.14%
•	Group "A" Crime Rate per 100,000 population	8,148.51
•	Summary based reporting crime rate per 100,000 populated is calculated for other state crime comparisons only.	3,375.12

169	
.32%	
56	
.14%	
48.51	
75.12	
04	

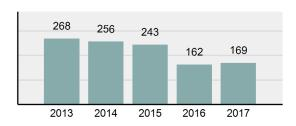
Arrest Overview

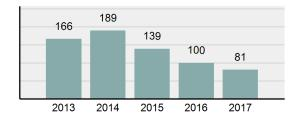
Offense Overview

•	Arrest Total	81
•	% change from 2016	-19%
•	Adult Arrest total	76
•	Juvenile Arrest total	5
•	Arrest Rate per 100,000 population	3,905.50



Total Offenses - 5 year trend





	Arrests		
Group "B" Arrests	Adult	Juvenile	
Runaway	0	0	
Bad Checks	0	0	
Curfew/Loitering/Vagrancy Violations	0	0	
Disorderly Conduct	3	0	
DUI	11	0	
Drunkenness	1	0	
Family Offenses, Nonviolent	0	1	
Liquor Law Violations	0	1	
Peeping Tom	0	0	
Trespass of Real Property	0	0	
All Other Offenses	24	1	
Total Group "B"	39	3	

OSBURN Police Department

Population: 1,500 County: Shoshone

Arrests

Offense Overview			
•	Offense Total	77	
•	% change from 2016	-18.95%	
•	# of cleared offenses	36	
•	Percent Cleared	46.75%	
•	Group "A" Crime Rate per 100,000 population	5,133.33	
•	Summary based reporting crime rate per 100,000 populated is calculated for other state crime comparisons only.	2,200.00	

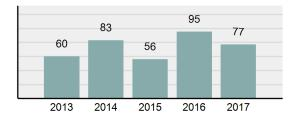
Group "A" Offenses	# Reported	# Cleared	Adult	Juvenile
Murder	0	0	0	0
Negligent Manslaughter	0	0	0	0
Rape	2	2	1	0
Sodomy	1	0	0	0
Sexual Assault w/Obj	0	0	0	0
Fondling	0	0	0	0
Aggravated Assault	5	5	3	0
Simple Assault	9	8	3	0
Intimidation	6	0	0	0
Kidnapping	0	0	0	0
Incest	0	0	0	0
Statutory Rape	0	0	0	0
Robbery	0	0	0	0
Burglary/Breaking and Entering	12	2	1	0
Larceny/Theft Offenses	12	1	1	0
Motor Vehicle Theft	2	2	1	0
Arson	0	0	0	0
Destruction Of Property	4	1	0	0
Counterfeiting/Forgery	1	0	1	0
Fraud Offenses	3	0	0	0
Embezzlement	0	0	0	0
Extortion/Blackmail	0	0	0	0
Bribery	0	0	0	0
Stolen Property Offenses	1	1	0	0
Drug/Narcotic Violations	10	8	4	0
Drug Equipment Violations	9	6	0	0
Gambling Offenses	0	0	0	0
Pornography/Obscene Material	0	0	0	0
Prostitution Offenses	0	0	0	0
Weapons Law Violations	0	0	0	0
Total Group "A"	77	36	15	0

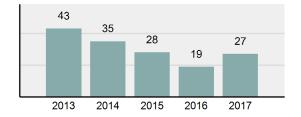
Offenses

Arrest Overview

•	Arrest Total	27
•	% change from 2016	42.11%
•	Adult Arrest total	27
•	Juvenile Arrest total	0
•	Arrest Rate per 100,000 population	1,800.00

Total Offenses - 5 year trend





	Arrests		
Group "B" Arrests	Adult	Juvenile	
Runaway	0	0	
Bad Checks	0	0	
Curfew/Loitering/Vagrancy Violations	0	0	
Disorderly Conduct	2	0	
DUI	2	0	
Drunkenness	0	0	
Family Offenses, Nonviolent	0	0	
Liquor Law Violations	0	0	
Peeping Tom	0	0	
Trespass of Real Property	3	0	
All Other Offenses	5	0	
Total Group "B"	12	0	

PINEHURST Police Department

Population: 1,571 County: Shoshone

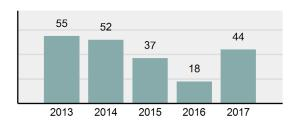
Offense Overview			
•	Offense Total	44	
•	% change from 2016	144.44%	
•	# of cleared offenses	24	
•	Percent Cleared	54.55%	
•	Group "A" Crime Rate per 100,000 population	2,800.76	
•	Summary based reporting crime rate per 100,000 populated is calculated for other state crime comparisons only.	572.88	

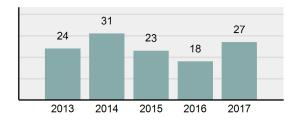
ense Total	44
change from 2016	144.44%
f cleared offenses	24
rcent Cleared	54.55%
oup "A" Crime Rate per 0,000 population	2,800.76
mmary based reporting me rate per 100,000 bulated is calculated for ler state crime mparisons only.	572.88
rview	

Arrest Overview

•	Arrest Total	27
•	% change from 2016	50%
•	Adult Arrest total	25
•	Juvenile Arrest total	2
•	Arrest Rate per 100,000 population	1,718.65

Total Offenses - 5 year trend





	Offenses		Arrests	
Group "A" Offenses	# Reported	# Cleared	Adult	Juvenile
Murder	0	0	0	0
Negligent Manslaughter	0	0	0	0
Rape	2	2	1	0
Sodomy	0	0	0	0
Sexual Assault w/Obj	1	1	0	0
Fondling	1	1	1	0
Aggravated Assault	2	2	2	0
Simple Assault	2	2	1	1
Intimidation	1	0	0	0
Kidnapping	0	0	0	0
Incest	0	0	0	0
Statutory Rape	0	0	0	0
Robbery	0	0	0	0
Burglary/Breaking and Entering	3	1	1	0
Larceny/Theft Offenses	2	0	0	0
Motor Vehicle Theft	0	0	0	0
Arson	0	0	0	0
Destruction Of Property	5	0	0	0
Counterfeiting/Forgery	1	0	0	0
Fraud Offenses	1	0	0	0
Embezzlement	0	0	0	0
Extortion/Blackmail	0	0	0	0
Bribery	0	0	0	0
Stolen Property Offenses	2	0	0	0
Drug/Narcotic Violations	8	7	7	0
Drug Equipment Violations	12	8	3	0
Gambling Offenses	0	0	0	0
Pornography/Obscene Material	0	0	0	0
Prostitution Offenses	0	0	0	0
Weapons Law Violations	1	0	0	0
Total Group "A"	44	24	16	1

	Arrests		
Group "B" Arrests	Adult	Juvenile	
Runaway	0	0	
Bad Checks	0	0	
Curfew/Loitering/Vagrancy Violations	0	0	
Disorderly Conduct	1	0	
DUI	1	0	
Drunkenness	0	0	
Family Offenses, Nonviolent	0	0	
Liquor Law Violations	1	1	
Peeping Tom	0	0	
Trespass of Real Property	3	0	
All Other Offenses	3	0	
Total Group "B"	9	1	

SHOSHONE County Sheriff's Office

Population: 7,360 County: Shoshone

Arrests

0

0

0

0

5

0

0

0

0

154

Offense Overview				
•	Offense Total	565		
•	% change from 2016	-0.53%		
•	# of cleared offenses	272		
•	Percent Cleared	48.14%		
•	Group "A" Crime Rate per 100,000 population	7,676.63		
•	Summary based reporting crime rate per 100,000 populated is calculated for other state crime comparisons only.	3,070.65		

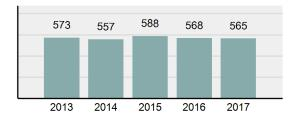
Group "A" Offenses	# Reported	# Cleared	Adult	Juvenile
Murder	0	0	0	0
Negligent Manslaughter	0	0	0	0
Rape	8	6	5	0
Sodomy	0	0	0	0
Sexual Assault w/Obj	0	0	0	0
Fondling	7	7	2	1
Aggravated Assault	32	24	15	0
Simple Assault	100	71	44	3
Intimidation	9	4	2	0
Kidnapping	1	1	0	0
Incest	0	0	0	0
Statutory Rape	0	0	0	0
Robbery	1	0	0	0
Burglary/Breaking and Entering	52	7	4	0
Larceny/Theft Offenses	113	24	17	1
Motor Vehicle Theft	18	3	2	0
Arson	2	0	0	0
Destruction Of Property	61	6	2	0
Counterfeiting/Forgery	2	0	0	0
Fraud Offenses	10	2	0	0
Embezzlement	1	0	0	0
Extortion/Blackmail	0	0	0	0
Bribery	0	0	0	0
Stolen Property Offenses	11	9	5	0
Drug/Narcotic Violations	68	55	46	0
Drug Equipment Violations	66	53	10	0

Offenses

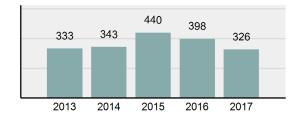
Arrest Overview

•	Arrest Total	326
•	% change from 2016	-18.09%
•	Adult Arrest total	313
•	Juvenile Arrest total	13
•	Arrest Rate per 100,000 population	4,429.35

<u>Total Offenses - 5 year trend</u>



Total Arrests - 5 year trend



	Arrests		
Group "B" Arrests	Adult	Juvenile	
Runaway	0	0	
Bad Checks	0	0	
Curfew/Loitering/Vagrancy Violations	0	0	
Disorderly Conduct	6	0	
DUI	46	1	
Drunkenness	1	0	
Family Offenses, Nonviolent	0	4	
Liquor Law Violations	2	1	
Peeping Tom	0	0	
Trespass of Real Property	7	0	
All Other Offenses	97	2	
Total Group "B"	159	8	

0

0

0

3

565

0

0

272

Gambling Offenses

Material

Pornography/Obscene

Prostitution Offenses

Total Group "A"

Weapons Law Violations

Shoshone County Total

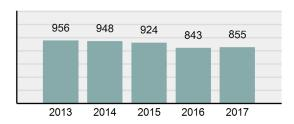
Offense Overview

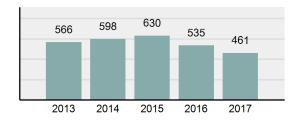
Population: 12,505 County: Shoshone

•	Offense Total	855
•	% change from 2016	1.42%
•	# of cleared offenses	388
•	Percent Cleared	45.38%
•	Group "A" Crime Rate per 100,000 population	6,837.27
•	Summary based reporting crime rate per 100,000 populated is calculated for other state crime comparisons only.	2,702.92

•	Arrest Total	461
•	% change from 2016	-13.83%
•	Adult Arrest total	441
•	Juvenile Arrest total	20
•	Arrest Rate per 100,000 population	3,686.53

Total Offenses - 5 year trend





	Offe	nses	Arre	ests
Group "A" Offenses	# Reported	# Cleared	Adult	Juvenile
Murder	0	0	0	0
Negligent Manslaughter	0	0	0	0
Rape	13	11	8	0
Sodomy	1	0	0	0
Sexual Assault w/Obj	1	1	0	0
Fondling	9	8	3	1
Aggravated Assault	46	35	24	0
Simple Assault	150	103	64	6
Intimidation	18	5	3	0
Kidnapping	2	2	0	0
Incest	0	0	0	0
Statutory Rape	0	0	0	0
Robbery	2	0	0	0
Burglary/Breaking and Entering	83	12	8	0
Larceny/Theft Offenses	166	31	22	1
Motor Vehicle Theft	26	5	3	0
Arson	2	0	0	0
Destruction Of Property	92	9	3	0
Counterfeiting/Forgery	8	0	1	0
Fraud Offenses	17	2	0	0
Embezzlement	1	0	0	0
Extortion/Blackmail	0	0	0	0
Bribery	0	0	0	0
Stolen Property Offenses	15	11	6	0
Drug/Narcotic Violations	100	78	61	0
Drug Equipment Violations	97	74	15	0
Gambling Offenses	0	0	0	0
Pornography/Obscene Material	0	0	0	0
Prostitution Offenses	0	0	0	0
Weapons Law Violations	6	1	1	0
Total Group "A"	855	388	222	8

	Arrests		
Group "B" Arrests	Adult	Juvenile	
Runaway	0	0	
Bad Checks	0	0	
Curfew/Loitering/Vagrancy Violations	0	0	
Disorderly Conduct	12	0	
DUI	60	1	
Drunkenness	2	0	
Family Offenses, Nonviolent	0	5	
Liquor Law Violations	3	3	
Peeping Tom	0	0	
Trespass of Real Property	13	0	
All Other Offenses	129	3	
Total Group "B"	219	12	