BUHL Police Department

Population: 4,326 County: Twin Falls

Arrests

0

0

0

0

14

0

0

0

2

70

Offense Overview			
•	Offense Total	254	
•	% change from 2016	-9.61%	
•	# of cleared offenses	114	
•	Percent Cleared	44.88%	
•	Group "A" Crime Rate per 100,000 population	5,871.47	
•	Summary based reporting crime rate per 100,000 populated is calculated for other state crime comparisons only.	2,057.33	

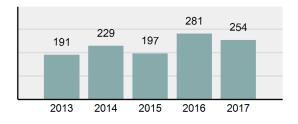
Group "A" Offenses	# Reported	# Cleared	Adult	Juvenile
Murder	0	0	0	0
Negligent Manslaughter	0	0	0	0
Rape	1	0	0	0
Sodomy	0	0	0	0
Sexual Assault w/Obj	0	0	0	0
Fondling	2	0	0	1
Aggravated Assault	13	10	4	0
Simple Assault	46	26	16	3
Intimidation	0	0	0	0
Kidnapping	1	0	0	0
Incest	0	0	0	0
Statutory Rape	4	1	0	0
Robbery	0	0	0	0
Burglary/Breaking and Entering	21	3	6	0
Larceny/Theft Offenses	43	9	4	4
Motor Vehicle Theft	9	3	0	1
Arson	2	0	0	0
Destruction Of Property	26	8	5	2
Counterfeiting/Forgery	7	1	1	0
Fraud Offenses	12	1	0	2
Embezzlement	2	0	0	0
Extortion/Blackmail	0	0	0	0
Bribery	0	0	0	0
Stolen Property Offenses	0	0	0	0
Drug/Narcotic Violations	27	24	29	1
Drug Equipment Violations	29	25	3	0

Offenses

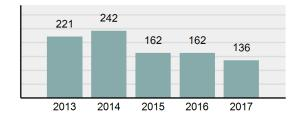
Arrest Overview

•	Arrest Total	136
•	% change from 2016	-16.05%
•	Adult Arrest total	110
•	Juvenile Arrest total	26
•	Arrest Rate per 100,000 population	3,143.78

Total Offenses - 5 year trend



Total Arrests - 5 year trend



	Arrests	
Group "B" Arrests	Adult	Juvenile
Runaway	0	8
Bad Checks	0	0
Curfew/Loitering/Vagrancy Violations	0	2
Disorderly Conduct	3	0
DUI	12	0
Drunkenness	0	0
Family Offenses, Nonviolent	0	0
Liquor Law Violations	0	0
Peeping Tom	0	0
Trespass of Real Property	1	0
All Other Offenses	24	2
Total Group "B"	40	12

0

2

1

6

254

0

0

3

114

Gambling Offenses

Material

Pornography/Obscene

Prostitution Offenses

Total Group "A"

Weapons Law Violations

FILER Police Department

Population: 2,757
County: Twin Falls

Arrests

Offense Total	22
% change from 2016	-35.29%
# of cleared offenses	20
Percent Cleared	90.91%
Group "A" Crime Rate per 100,000 population	797.97
Summary based reporting crime rate per 100,000 populated is calculated for other state crime comparisons only.	108.81
	% change from 2016 # of cleared offenses Percent Cleared Group "A" Crime Rate per 100,000 population Summary based reporting crime rate per 100,000 populated is calculated for other state crime

Group "A" Offenses	# Reported	# Cleared	Adult	Juvenile
Murder	0	0	0	
Negligent Manslaughter	0	0	0	
Rape	0	0	0	
Sodomy	0	0	0	
Sexual Assault w/Obj	0	0	0	
Fondling	0	0	0	
Aggravated Assault	2	1	1	
Simple Assault	12	12	5	
Intimidation	0	0	0	
Kidnapping	0	0	0	
Incest	0	0	0	
Statutory Rape	0	0	0	
Robbery	0	0	0	
Burglary/Breaking and Entering	0	0	0	
Larceny/Theft Offenses	1	1	1	
Motor Vehicle Theft	0	0	0	
Arson	0	0	0	
Destruction Of Property	4	3	0	
Counterfeiting/Forgery	0	0	0	
Fraud Offenses	0	0	0	
Embezzlement	0	0	0	
Extortion/Blackmail	0	0	0	
Bribery	0	0	0	
Stolen Property Offenses	0	0	0	
Drug/Narcotic Violations	1	1	0	

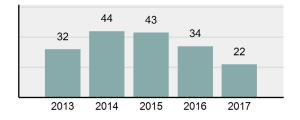
Offenses

Arrest Overview

Offense Overview

•	Arrest Total	61
•	% change from 2016	17.31%
•	Adult Arrest total	50
•	Juvenile Arrest total	11
•	Arrest Rate per 100,000 population	2,212.55

Total Offenses - 5 year trend



Total Arrests - 5 year trend

	59	65	52	61	
37					
201	3 2014	2015	5 2016	2017	

	Arre	ests
Group "B" Arrests	Adult	Juvenile
Runaway	0	0
Bad Checks	0	0
Curfew/Loitering/Vagrancy Violations	0	0
Disorderly Conduct	0	0
DUI	12	1
Drunkenness	0	0
Family Offenses, Nonviolent	2	0
Liquor Law Violations	3	0
Peeping Tom	0	0
Trespass of Real Property	0	0
All Other Offenses	25	5
Total Group "B"	42	6

Drug Equipment Violations

Gambling Offenses

Material

Pornography/Obscene

Prostitution Offenses

Total Group "A"

Weapons Law Violations

KIMBERLY-HANSEN Police Department

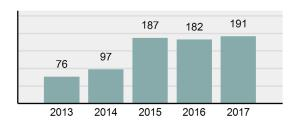
Population: 3,812 County: Twin Falls

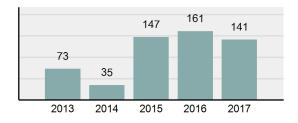
Offens	se Overview	
•	Offense Total	191
•	% change from 2016	4.95%
•	# of cleared offenses	115
•	Percent Cleared	60.21%
•	Group "A" Crime Rate per 100,000 population	5,010.49
•	Summary based reporting crime rate per 100,000 populated is calculated for other state crime comparisons only.	1,364.11

_	
Arrest	Overview

•	Arrest Total	141
•	% change from 2016	-12.42%
•	Adult Arrest total	108
•	Juvenile Arrest total	33
•	Arrest Rate per 100,000 population	3,698.85

Total Offenses - 5 year trend





	Offenses		Arrests	
Group "A" Offenses	# Reported	# Cleared	Adult	Juvenile
Murder	0	0	0	0
Negligent Manslaughter	0	0	0	0
Rape	1	0	0	0
Sodomy	0	0	0	0
Sexual Assault w/Obj	0	0	0	0
Fondling	0	0	0	0
Aggravated Assault	3	2	2	1
Simple Assault	24	20	13	3
Intimidation	0	0	2	0
Kidnapping	1	1	0	0
Incest	0	0	0	0
Statutory Rape	5	2	0	0
Robbery	0	0	0	0
Burglary/Breaking and Entering	21	1	2	0
Larceny/Theft Offenses	22	6	3	3
Motor Vehicle Theft	4	1	1	3
Arson	1	0	0	0
Destruction Of Property	15	2	2	0
Counterfeiting/Forgery	4	1	0	0
Fraud Offenses	3	0	0	0
Embezzlement	0	0	0	0
Extortion/Blackmail	0	0	0	0
Bribery	0	0	0	0
Stolen Property Offenses	0	0	0	0
Drug/Narcotic Violations	46	40	28	5
Drug Equipment Violations	40	38	11	5
Gambling Offenses	0	0	0	0
Pornography/Obscene Material	0	0	0	0
Prostitution Offenses	0	0	0	0
Weapons Law Violations	1	1	0	0
Total Group "A"	191	115	64	20

	Arrests		
Group "B" Arrests	Adult	Juvenile	
Runaway	0	0	
Bad Checks	0	0	
Curfew/Loitering/Vagrancy Violations	0	0	
Disorderly Conduct	0	0	
DUI	22	0	
Drunkenness	0	0	
Family Offenses, Nonviolent	0	0	
Liquor Law Violations	6	2	
Peeping Tom	0	0	
Trespass of Real Property	0	0	
All Other Offenses	16	11	
Total Group "B"	44	13	

TWIN FALLS Police Department

Population: 48,912 County: Twin Falls

Offense Overview			
•	Offense Total	4,157	
•	% change from 2016	33.88%	
•	# of cleared offenses	1,865	
•	Percent Cleared	44.86%	
•	Group "A" Crime Rate per 100,000 population	8,498.94	
•	Summary based reporting crime rate per 100,000 populated is calculated for other state crime comparisons only.	3,158.73	

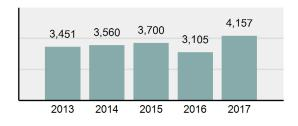
4,157
3.88%
1,865
4.86%
98.94
58.73

Arrest Overview

•	Arrest Total	2,495
•	% change from 2016	24.56%
•	Adult Arrest total	2,107
•	Juvenile Arrest total	388
•	Arrest Rate per 100,000 population	5,101.00

Offenses Arrests # Cleared Group "A" Offenses # Reported Adult Juvenile Murder Negligent Manslaughter Rape Sodomy Sexual Assault w/Obj Fondling Aggravated Assault Simple Assault Intimidation Kidnapping Incest Statutory Rape Robbery Burglary/Breaking and Entering Larceny/Theft Offenses 1,028 Motor Vehicle Theft **Destruction Of Property** Counterfeiting/Forgery Fraud Offenses Embezzlement Extortion/Blackmail Bribery Stolen Property Offenses Drug/Narcotic Violations **Drug Equipment Violations** Gambling Offenses Pornography/Obscene Material **Prostitution Offenses** Weapons Law Violations 1,027 Total Group "A" 4,157 1,865

Total Offenses - 5 year trend



2,286	2,215	2,116	2,003	2,495	
2013	2014	2015	2016	2017	

	Arrests		
Group "B" Arrests	Adult	Juvenile	
Runaway	0	36	
Bad Checks	3	0	
Curfew/Loitering/Vagrancy Violations	0	3	
Disorderly Conduct	35	3	
DUI	210	1	
Drunkenness	5	0	
Family Offenses, Nonviolent	20	5	
Liquor Law Violations	16	1	
Peeping Tom	0	0	
Trespass of Real Property	38	0	
All Other Offenses	753	87	
Total Group "B"	1,080	136	

TWIN FALLS County Sheriff's Office

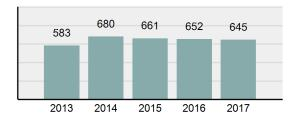
Population: 25,437 County: Twin Falls

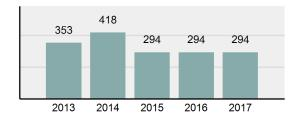
Offense Overview				
•	Offense Total	645		
•	% change from 2016	-1.07%		
•	# of cleared offenses	226		
•	Percent Cleared	35.04%		
•	Group "A" Crime Rate per 100,000 population	2,535.68		
•	Summary based reporting crime rate per 100,000 populated is calculated for other state crime comparisons only.	1,088.96		

Arrest	Overview

•	Arrest Total	294
•	% change from 2016	0%
•	Adult Arrest total	266
•	Juvenile Arrest total	28
•	Arrest Rate per 100,000 population	1,155.80

Total Offenses - 5 year trend





	Offenses		Arrests	
Group "A" Offenses	# Reported	# Cleared	Adult	Juvenile
Murder	0	0	0	0
Negligent Manslaughter	0	0	0	0
Rape	6	0	0	0
Sodomy	0	0	0	0
Sexual Assault w/Obj	0	0	0	0
Fondling	17	3	0	2
Aggravated Assault	49	29	16	0
Simple Assault	43	21	14	2
Intimidation	6	2	0	1
Kidnapping	4	2	2	0
Incest	0	0	0	0
Statutory Rape	1	0	0	0
Robbery	4	0	0	0
Burglary/Breaking and Entering	107	9	5	0
Larceny/Theft Offenses	79	4	3	0
Motor Vehicle Theft	30	6	2	4
Arson	2	0	0	0
Destruction Of Property	57	9	4	2
Counterfeiting/Forgery	10	0	0	0
Fraud Offenses	40	0	0	0
Embezzlement	1	0	0	0
Extortion/Blackmail	0	0	0	0
Bribery	0	0	0	0
Stolen Property Offenses	8	3	2	0
Drug/Narcotic Violations	97	71	81	4
Drug Equipment Violations	70	56	12	3
Gambling Offenses	0	0	0	0
Pornography/Obscene Material	1	0	0	0
Prostitution Offenses	0	0	0	0
Weapons Law Violations	13	11	3	1
Total Group "A"	645	226	144	19

	Arrests		
Group "B" Arrests	Adult	Juvenile	
Runaway	0	2	
Bad Checks	0	0	
Curfew/Loitering/Vagrancy Violations	0	0	
Disorderly Conduct	3	0	
DUI	58	1	
Drunkenness	0	0	
Family Offenses, Nonviolent	4	0	
Liquor Law Violations	7	1	
Peeping Tom	0	0	
Trespass of Real Property	5	0	
All Other Offenses	45	5	
Total Group "B"	122	9	

Twin Falls County Total

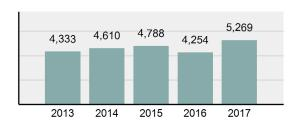
Population: 85,244
County: Twin Falls

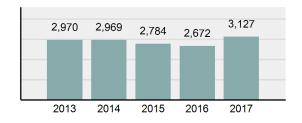
Offense Overview			
•	Offense Total	5,269	
•	% change from 2016	23.86%	
•	# of cleared offenses	2,340	
•	Percent Cleared	44.41%	
•	Group "A" Crime Rate per 100,000 population	6,181.08	
•	Summary based reporting crime rate per 100,000 populated is calculated for other state crime comparisons only.	2,306.32	

WILEST CACINICA	Arrest	Over	view
-----------------	--------	------	------

•	Arrest Total	3,127
•	% change from 2016	17.03%
•	Adult Arrest total	2,641
•	Juvenile Arrest total	486
•	Arrest Rate per 100,000 population	3,668.29

Total Offenses - 5 year trend





	Offe	nses	Arre	ests
Group "A" Offenses	# Reported	# Cleared	Adult	Juvenile
Murder	0	0	0	0
Negligent Manslaughter	3	3	2	0
Rape	47	11	1	3
Sodomy	4	3	2	0
Sexual Assault w/Obj	4	1	0	0
Fondling	87	30	6	7
Aggravated Assault	237	162	99	4
Simple Assault	851	530	155	40
Intimidation	84	37	9	3
Kidnapping	21	9	3	0
Incest	0	0	1	0
Statutory Rape	15	7	3	0
Robbery	17	5	7	2
Burglary/Breaking and Entering	349	39	39	10
Larceny/Theft Offenses	1,173	316	171	100
Motor Vehicle Theft	131	24	8	13
Arson	12	1	1	0
Destruction Of Property	623	100	29	16
Counterfeiting/Forgery	84	23	11	0
Fraud Offenses	319	57	18	5
Embezzlement	5	1	0	0
Extortion/Blackmail	2	0	0	0
Bribery	0	0	0	0
Stolen Property Offenses	36	23	14	4
Drug/Narcotic Violations	794	662	653	73
Drug Equipment Violations	271	228	59	14
Gambling Offenses	1	1	0	0
Pornography/Obscene Material	6	1	0	0
Prostitution Offenses	9	8	7	0
Weapons Law Violations	84	58	15	16
Total Group "A"	5,269	2,340	1,313	310

	Arrests		
Group "B" Arrests	Adult	Juvenile	
Runaway	0	46	
Bad Checks	3	0	
Curfew/Loitering/Vagrancy Violations	0	5	
Disorderly Conduct	41	3	
DUI	314	3	
Drunkenness	5	0	
Family Offenses, Nonviolent	26	5	
Liquor Law Violations	32	4	
Peeping Tom	0	0	
Trespass of Real Property	44	0	
All Other Offenses	863	110	
Total Group "B"	1,328	176	