Agency 2017 Crime Report

WEISER Police Department

Population: 5,383 County: Washington

•	Offense Total	138
•	% change from 2016	-26.6%
•	# of cleared offenses	87
•	Percent Cleared	63.04%
•	Group "A" Crime Rate per 100,000 population	2,563.63
•	Summary based reporting crime rate per 100,000 populated is calculated for other state crime comparisons only.	817.39

8	(
	ľ
6	1
7	111111111111111111111111111111111111111
6	,
3	,
	F
9	,
	,
	I
	ŀ
	I
	F
	F

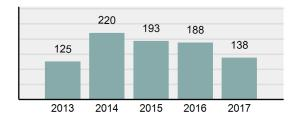
Arrest Overview

Offense Overview

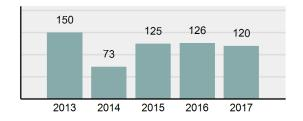
•	Arrest Total	120
•	% change from 2016	-4.76%
•	Adult Arrest total	104
•	Juvenile Arrest total	16
•	Arrest Rate per 100,000 population	2,229.24

Offenses Arrests # Cleared Group "A" Offenses # Reported Adult Juvenile Murder Negligent Manslaughter Rape Sodomy Sexual Assault w/Obj Fondling Aggravated Assault Simple Assault ntimidation Kidnapping Incest Statutory Rape Robbery Burglary/Breaking and Entering Larceny/Theft Offenses Motor Vehicle Theft Arson **Destruction Of Property** Counterfeiting/Forgery Fraud Offenses Embezzlement Extortion/Blackmail Bribery Stolen Property Offenses Drug/Narcotic Violations **Drug Equipment Violations** Gambling Offenses Pornography/Obscene Material **Prostitution Offenses** Weapons Law Violations Total Group "A"

Total Offenses - 5 year trend



Total Arrests - 5 year trend



	Arre	ests
Group "B" Arrests	Adult	Juvenile
Runaway	0	0
Bad Checks	0	0
Curfew/Loitering/Vagrancy Violations	0	0
Disorderly Conduct	8	1
DUI	21	0
Drunkenness	2	0
Family Offenses, Nonviolent	5	0
Liquor Law Violations	0	2
Peeping Tom	0	0
Trespass of Real Property	3	0
All Other Offenses	14	2
Total Group "B"	53	5

Agency 2017 Crime Report

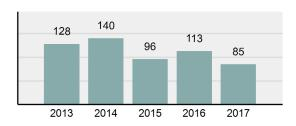
WASHINGTON County Sheriff's Office

Population: 4,869 County: Washington

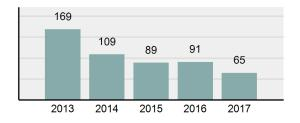
Offens	e Overview	
•	Offense Total	85
•	% change from 2016	-24.78%
•	# of cleared offenses	61
•	Percent Cleared	71.76%
•	Group "A" Crime Rate per 100,000 population	1,745.74
•	Summary based reporting crime rate per 100,000 populated is calculated for other state crime comparisons only.	575.07

•	Arrest Total	65
•	% change from 2016	-28.57%
•	Adult Arrest total	65
•	Juvenile Arrest total	0
•	Arrest Rate per 100,000 population	1,334.98

Total Offenses - 5 year trend



Total Arrests - 5 year trend



	Offenses		Arrests	
Group "A" Offenses	# Reported	# Cleared	Adult	Juvenile
Murder	0	0	0	0
Negligent Manslaughter	0	0	0	0
Rape	5	1	1	0
Sodomy	0	0	0	0
Sexual Assault w/Obj	0	0	0	0
Fondling	0	0	0	0
Aggravated Assault	10	7	5	0
Simple Assault	10	10	6	0
Intimidation	4	4	1	0
Kidnapping	1	1	1	0
Incest	0	0	0	0
Statutory Rape	1	0	0	0
Robbery	0	0	0	0
Burglary/Breaking and Entering	4	2	1	0
Larceny/Theft Offenses	9	2	3	0
Motor Vehicle Theft	0	0	0	0
Arson	0	0	0	0
Destruction Of Property	5	4	1	0
Counterfeiting/Forgery	0	0	0	0
Fraud Offenses	4	0	0	0
Embezzlement	0	0	0	0
Extortion/Blackmail	0	0	0	0
Bribery	0	0	0	0
Stolen Property Offenses	0	0	0	0
Drug/Narcotic Violations	19	18	17	0
Drug Equipment Violations	13	12	4	0
Gambling Offenses	0	0	0	0
Pornography/Obscene Material	0	0	0	0
Prostitution Offenses	0	0	0	0
Weapons Law Violations	0	0	0	0
Total Group "A"	85	61	40	0

	Arrests	
Group "B" Arrests	Adult	Juvenile
Runaway	0	0
Bad Checks	0	0
Curfew/Loitering/Vagrancy Violations	0	0
Disorderly Conduct	3	0
DUI	7	0
Drunkenness	0	0
Family Offenses, Nonviolent	3	0
Liquor Law Violations	1	0
Peeping Tom	0	0
Trespass of Real Property	0	0
All Other Offenses	11	0
Total Group "B"	25	0

Agency 2017 Crime Report

Washington County Total

Population: 10,252 County: Washington

Offense	Overvi	ew		

•	Offense Total	223
•	% change from 2016	-25.91%
•	# of cleared offenses	148
•	Percent Cleared	66.37%
•	Group "A" Crime Rate per 100,000 population	2,175.19

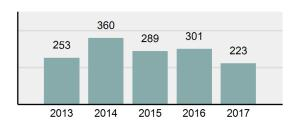
702.30

 Summary based reporting crime rate per 100,000 populated is calculated for other state crime comparisons only.

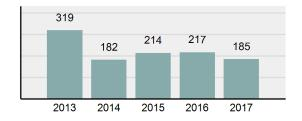
Arrest Overview

•	Arrest Total	185
•	% change from 2016	-14.75%
•	Adult Arrest total	169
•	Juvenile Arrest total	16
•	Arrest Rate per 100,000 population	1,804.53

Total Offenses - 5 year trend



Total Arrests - 5 year trend



	Offenses		Arrests	
Group "A" Offenses	# Reported	# Cleared	Adult	Juvenile
Murder	0	0	0	0
Negligent Manslaughter	0	0	0	0
Rape	6	1	1	0
Sodomy	0	0	0	0
Sexual Assault w/Obj	0	0	0	0
Fondling	4	0	0	0
Aggravated Assault	26	16	11	1
Simple Assault	33	20	11	1
Intimidation	9	8	2	0
Kidnapping	1	1	1	0
Incest	0	0	0	0
Statutory Rape	1	0	0	0
Robbery	0	0	0	0
Burglary/Breaking and Entering	9	4	2	3
Larceny/Theft Offenses	28	10	7	4
Motor Vehicle Theft	3	2	0	2
Arson	0	0	0	0
Destruction Of Property	11	6	2	0
Counterfeiting/Forgery	0	0	0	0
Fraud Offenses	6	1	0	0
Embezzlement	0	0	0	0
Extortion/Blackmail	0	0	0	0
Bribery	0	0	0	0
Stolen Property Offenses	0	0	0	0
Drug/Narcotic Violations	44	42	38	0
Drug Equipment Violations	39	35	14	0
Gambling Offenses	0	0	0	0
Pornography/Obscene Material	0	0	0	0
Prostitution Offenses	0	0	0	0
Weapons Law Violations	3	2	2	0
Total Group "A"	223	148	91	11

	Arrests		
Group "B" Arrests	Adult	Juvenile	
Runaway	0	0	
Bad Checks	0	0	
Curfew/Loitering/Vagrancy Violations	0	0	
Disorderly Conduct	11	1	
DUI	28	0	
Drunkenness	2	0	
Family Offenses, Nonviolent	8	0	
Liquor Law Violations	1	2	
Peeping Tom	0	0	
Trespass of Real Property	3	0	
All Other Offenses	25	2	
Total Group "B"	78	5	