### **BELLEVUE MARSHAL**

### Offense Overview

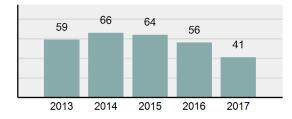
| • | Offense Total  | 41       |
|---|--|----------|
| • | % change from 2016   | -26.79%  |
| • | # of cleared offenses  | 31       |
| • | Percent Cleared  | 75.61%   |
| • | Group "A" Crime Rate per 100,000 population  | 1,771.06 |
| • | Summary based reporting<br>crime rate per 100,000<br>populated is calculated for<br>other state crime<br>comparisons only. | 475.16   |

#### Arrest Overview

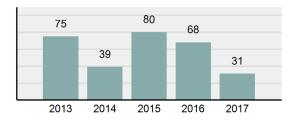
| • | Arrest Total          | 31      |
|---|-----------------------|---------|
| • | % change from 2016    | -54.41% |
| • | Adult Arrest total    | 29      |
| • | Juvenile Arrest total | 2       |

- Juvenile Arrest total .
- 1,339.09 Arrest Rate per 100,000 population

### Total Offenses - 5 year trend



### Total Arrests - 5 year trend



|                                 | Offenses   |           | Arrests |          |
|---------------------------------|------------|-----------|---------|----------|
| Group "A" Offenses              | # Reported | # Cleared | Adult   | Juvenile |
| Murder                          | 0          | 0         | 0       | 0        |
| Negligent Manslaughter          | 0          | 0         | 0       | 0        |
| Rape                            | 0          | 0         | 0       | 0        |
| Sodomy                          | 0          | 0         | 0       | 0        |
| Sexual Assault w/Obj            | 0          | 0         | 0       | 0        |
| Fondling                        | 1          | 1         | 0       | 0        |
| Aggravated Assault              | 2          | 2         | 1       | 0        |
| Simple Assault                  | 6          | 5         | 5       | 0        |
| Intimidation                    | 0          | 0         | 0       | 0        |
| Kidnapping                      | 1          | 1         | 0       | 0        |
| Incest                          | 0          | 0         | 0       | 0        |
| Statutory Rape                  | 0          | 0         | 0       | 0        |
| Robbery                         | 0          | 0         | 0       | 0        |
| Burglary/Breaking and Entering  | 4          | 1         | 1       | 0        |
| Larceny/Theft Offenses          | 5          | 2         | 2       | 0        |
| Motor Vehicle Theft             | 0          | 0         | 0       | 0        |
| Arson                           | 0          | 0         | 0       | 0        |
| Destruction Of Property         | 8          | 7         | 1       | 1        |
| Counterfeiting/Forgery          | 1          | 0         | 0       | 0        |
| Fraud Offenses                  | 0          | 0         | 0       | 0        |
| Embezzlement                    | 0          | 0         | 0       | 0        |
| Extortion/Blackmail             | 0          | 0         | 0       | 0        |
| Bribery                         | 0          | 0         | 0       | 0        |
| Stolen Property Offenses        | 0          | 0         | 0       | 0        |
| Drug/Narcotic Violations        | 9          | 8         | 7       | 0        |
| Drug Equipment Violations       | 4          | 4         | 1       | 0        |
| Gambling Offenses               | 0          | 0         | 0       | 0        |
| Pornography/Obscene<br>Material | 0          | 0         | 0       | 0        |
| Prostitution Offenses           | 0          | 0         | 0       | 0        |
| Weapons Law Violations          | 0          | 0         | 0       | 0        |
| Total Group "A"                 | 41         | 31        | 18      | 1        |

Population:

County:

2,315

|                                      | Arrests |          |  |
|--------------------------------------|---------|----------|--|
| Group "B" Arrests                    | Adult   | Juvenile |  |
| Runaway                              | 0       | 0        |  |
| Bad Checks                           | 0       | 0        |  |
| Curfew/Loitering/Vagrancy Violations | 0       | 0        |  |
| Disorderly Conduct                   | 0       | 0        |  |
| DUI                                  | 7       | 0        |  |
| Drunkenness                          | 0       | 0        |  |
| Family Offenses, Nonviolent          | 0       | 0        |  |
| Liquor Law Violations                | 1       | 1        |  |
| Peeping Tom                          | 0       | 0        |  |
| Trespass of Real Property            | 1       | 0        |  |
| All Other Offenses                   | 2       | 0        |  |
| Total Group "B"                      | 11      | 1        |  |

## HAILEY Police Department

### Offense Overview

| • | Offense Total  | 152      |
|---|--|----------|
| • | % change from 2016   | -26.92%  |
| • | # of cleared offenses  | 104      |
| • | Percent Cleared  | 68.42%   |
| • | Group "A" Crime Rate per 100,000 population  | 1,838.64 |
| • | Summary based reporting<br>crime rate per 100,000<br>populated is calculated for<br>other state crime<br>comparisons only. | 725.78   |

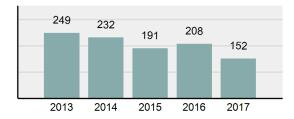
#### Arrest Overview

| • | Arrest Total       | 224    |
|---|--------------------|--------|
| • | % change from 2016 | -21.4% |
| • | Adult Arrest total | 182    |

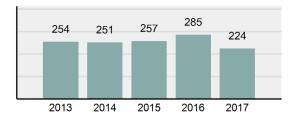
42

- Juvenile Arrest total
- Arrest Rate per 100,000 2,709.57
   population

### Total Offenses - 5 year trend



### Total Arrests - 5 year trend



|                                 | Offenses   |           | Arrests |          |
|---------------------------------|------------|-----------|---------|----------|
|                                 |            |           | Arre    |          |
| Group "A" Offenses              | # Reported | # Cleared |         | Juvenile |
| Murder                          | 0          | 0         | 0       | 0        |
| Negligent Manslaughter          | 0          | 0         | 0       | 0        |
| Rape                            | 0          | 0         | 0       | 0        |
| Sodomy                          | 0          | 0         | 0       | 0        |
| Sexual Assault w/Obj            | 0          | 0         | 0       | 0        |
| Fondling                        | 0          | 0         | 0       | 0        |
| Aggravated Assault              | 14         | 14        | 10      | 2        |
| Simple Assault                  | 33         | 31        | 24      | 0        |
| Intimidation                    | 2          | 2         | 0       | 0        |
| Kidnapping                      | 0          | 0         | 1       | 0        |
| Incest                          | 0          | 0         | 0       | 0        |
| Statutory Rape                  | 0          | 0         | 0       | 0        |
| Robbery                         | 1          | 1         | 1       | 0        |
| Burglary/Breaking and Entering  | 14         | 5         | 3       | 3        |
| Larceny/Theft Offenses          | 27         | 9         | 4       | 3        |
| Motor Vehicle Theft             | 3          | 1         | 0       | 0        |
| Arson                           | 1          | 0         | 0       | 0        |
| Destruction Of Property         | 24         | 9         | 4       | 0        |
| Counterfeiting/Forgery          | 0          | 0         | 0       | 0        |
| Fraud Offenses                  | 1          | 1         | 1       | 0        |
| Embezzlement                    | 0          | 0         | 0       | 0        |
| Extortion/Blackmail             | 0          | 0         | 1       | 0        |
| Bribery                         | 0          | 0         | 0       | 0        |
| Stolen Property Offenses        | 1          | 0         | 0       | 0        |
| Drug/Narcotic Violations        | 18         | 18        | 8       | 8        |
| Drug Equipment Violations       | 9          | 9         | 5       | 0        |
| Gambling Offenses               | 0          | 0         | 0       | 0        |
| Pornography/Obscene<br>Material | 0          | 0         | 0       | 0        |
| Prostitution Offenses           | 0          | 0         | 0       | 0        |
| Weapons Law Violations          | 4          | 4         | 4       | 0        |
| Total Group "A"                 | 152        | 104       | 66      | 16       |

Population:

County:

8,267

|                                      | Arrests |          |  |
|--------------------------------------|---------|----------|--|
| Group "B" Arrests                    | Adult   | Juvenile |  |
| Runaway                              | 0       | 0        |  |
| Bad Checks                           | 0       | 0        |  |
| Curfew/Loitering/Vagrancy Violations | 0       | 1        |  |
| Disorderly Conduct                   | 3       | 0        |  |
| DUI                                  | 48      | 0        |  |
| Drunkenness                          | 0       | 0        |  |
| Family Offenses, Nonviolent          | 1       | 0        |  |
| Liquor Law Violations                | 9       | 6        |  |
| Peeping Tom                          | 0       | 0        |  |
| Trespass of Real Property            | 8       | 0        |  |
| All Other Offenses                   | 47      | 19       |  |
| Total Group "B"                      | 116     | 26       |  |

## **KETCHUM** Police Department

### Offense Overview

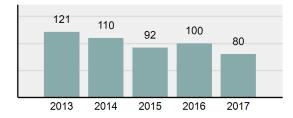
| • | Offense Total  | 80       |
|---|--|----------|
| • | % change from 2016   | -20%     |
| • | # of cleared offenses  | 40       |
| • | Percent Cleared  | 50%      |
| • | Group "A" Crime Rate per 100,000 population  | 2,898.55 |
| • | Summary based reporting<br>crime rate per 100,000<br>populated is calculated for<br>other state crime<br>comparisons only. | 1,268.12 |

#### Arrest Overview

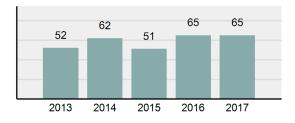
| • | Arrest Total          | 65 |
|---|-----------------------|----|
| • | % change from 2016    | 0% |
| • | Adult Arrest total    | 63 |
| • | Juvenile Arrest total | 2  |

Arrest Rate per 100,000 2,355.07
 population

### Total Offenses - 5 year trend



### Total Arrests - 5 year trend



|                                   | Offe       | Offenses  |       | Arrests  |  |
|-----------------------------------|------------|-----------|-------|----------|--|
| Group "A" Offenses                | # Reported | # Cleared | Adult | Juvenile |  |
| Murder                            | 0          | 0         | 0     | 0        |  |
| Negligent Manslaughter            | 0          | 0         | 0     | 0        |  |
| Rape                              | 2          | 2         | 1     | 0        |  |
| Sodomy                            | 0          | 0         | 0     | 0        |  |
| Sexual Assault w/Obj              | 0          | 0         | 0     | 0        |  |
| Fondling                          | 0          | 0         | 0     | 0        |  |
| Aggravated Assault                | 3          | 2         | 0     | 0        |  |
| Simple Assault                    | 6          | 6         | 5     | 0        |  |
| Intimidation                      | 1          | 0         | 0     | 0        |  |
| Kidnapping                        | 0          | 0         | 0     | 0        |  |
| Incest                            | 0          | 0         | 0     | 0        |  |
| Statutory Rape                    | 0          | 0         | 0     | 0        |  |
| Robbery                           | 0          | 0         | 0     | 0        |  |
| Burglary/Breaking and<br>Entering | 1          | 0         | 0     | 0        |  |
| Larceny/Theft Offenses            | 24         | 7         | 4     | 0        |  |
| Motor Vehicle Theft               | 5          | 3         | 1     | 0        |  |
| Arson                             | 0          | 0         | 0     | 0        |  |
| Destruction Of Property           | 16         | 1         | 1     | 0        |  |
| Counterfeiting/Forgery            | 1          | 0         | 0     | 0        |  |
| Fraud Offenses                    | 2          | 1         | 0     | 0        |  |
| Embezzlement                      | 0          | 0         | 0     | 0        |  |
| Extortion/Blackmail               | 0          | 0         | 0     | 0        |  |
| Bribery                           | 0          | 0         | 0     | 0        |  |
| Stolen Property Offenses          | 3          | 2         | 0     | 0        |  |
| Drug/Narcotic Violations          | 8          | 8         | 4     | 2        |  |
| Drug Equipment Violations         | 8          | 8         | 1     | 0        |  |
| Gambling Offenses                 | 0          | 0         | 0     | 0        |  |
| Pornography/Obscene<br>Material   | 0          | 0         | 0     | 0        |  |
| Prostitution Offenses             | 0          | 0         | 0     | 0        |  |
| Weapons Law Violations            | 0          | 0         | 0     | 0        |  |
| Total Group "A"                   | 80         | 40        | 17    | 2        |  |

Population:

County:

2,760

|                                      | Arrests |          |  |
|--------------------------------------|---------|----------|--|
| Group "B" Arrests                    | Adult   | Juvenile |  |
| Runaway                              | 0       | 0        |  |
| Bad Checks                           | 0       | 0        |  |
| Curfew/Loitering/Vagrancy Violations | 0       | 0        |  |
| Disorderly Conduct                   | 2       | 0        |  |
| DUI                                  | 38      | 0        |  |
| Drunkenness                          | 0       | 0        |  |
| Family Offenses, Nonviolent          | 0       | 0        |  |
| Liquor Law Violations                | 1       | 0        |  |
| Peeping Tom                          | 0       | 0        |  |
| Trespass of Real Property            | 1       | 0        |  |
| All Other Offenses                   | 4       | 0        |  |
| Total Group "B"                      | 46      | 0        |  |

### SUN VALLEY Police Department

### Offense Overview

| • | Offense Total  | 22       |
|---|--|----------|
| • | % change from 2016   | -26.67%  |
| • | # of cleared offenses  | 9        |
| • | Percent Cleared  | 40.91%   |
| • | Group "A" Crime Rate per 100,000 population  | 1,526.72 |
| • | Summary based reporting<br>crime rate per 100,000<br>populated is calculated for<br>other state crime<br>comparisons only. | 624.57   |

#### Arrest Overview

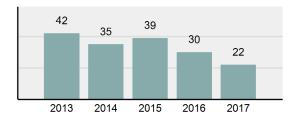
| • | Arrest Total       | 13      |
|---|--------------------|---------|
| • | % change from 2016 | -51.85% |
| • | Adult Arrest total | 13      |

0

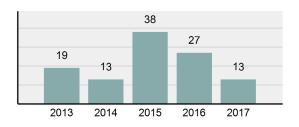
902.15

- Adult Arrest total
- Juvenile Arrest total
- Arrest Rate per 100,000 . population

Total Offenses - 5 year trend



### Total Arrests - 5 year trend



|                                 | Offenses   |           | Arrests |          |
|---------------------------------|------------|-----------|---------|----------|
| Group "A" Offenses              | # Reported | # Cleared | Adult   | Juvenile |
| Murder                          | 0          | 0         | 0       | 0        |
| Negligent Manslaughter          | 0          | 0         | 0       | 0        |
| Rape                            | 1          | 1         | 1       | 0        |
| Sodomy                          | 0          | 0         | 0       | 0        |
| Sexual Assault w/Obj            | 0          | 0         | 0       | 0        |
| Fondling                        | 0          | 0         | 0       | 0        |
| Aggravated Assault              | 1          | 1         | 2       | 0        |
| Simple Assault                  | 1          | 1         | 0       | 0        |
| Intimidation                    | 0          | 0         | 0       | 0        |
| Kidnapping                      | 0          | 0         | 0       | 0        |
| Incest                          | 0          | 0         | 0       | 0        |
| Statutory Rape                  | 0          | 0         | 0       | 0        |
| Robbery                         | 0          | 0         | 0       | 0        |
| Burglary/Breaking and Entering  | 3          | 0         | 0       | 0        |
| Larceny/Theft Offenses          | 4          | 0         | 0       | 0        |
| Motor Vehicle Theft             | 0          | 0         | 0       | 0        |
| Arson                           | 0          | 0         | 0       | 0        |
| Destruction Of Property         | 5          | 1         | 1       | 0        |
| Counterfeiting/Forgery          | 0          | 0         | 0       | 0        |
| Fraud Offenses                  | 1          | 0         | 0       | 0        |
| Embezzlement                    | 0          | 0         | 0       | 0        |
| Extortion/Blackmail             | 0          | 0         | 0       | 0        |
| Bribery                         | 0          | 0         | 0       | 0        |
| Stolen Property Offenses        | 0          | 0         | 0       | 0        |
| Drug/Narcotic Violations        | 2          | 2         | 0       | 0        |
| Drug Equipment Violations       | 4          | 3         | 2       | 0        |
| Gambling Offenses               | 0          | 0         | 0       | 0        |
| Pornography/Obscene<br>Material | 0          | 0         | 0       | 0        |
| Prostitution Offenses           | 0          | 0         | 0       | 0        |
| Weapons Law Violations          | 0          | 0         | 0       | 0        |
| Total Group "A"                 | 22         | 9         | 6       | 0        |

Population:

County:

1,441

|                                      | Arrests |          |  |  |
|--------------------------------------|---------|----------|--|--|
| Group "B" Arrests                    | Adult   | Juvenile |  |  |
| Runaway                              | 0       | 0        |  |  |
| Bad Checks                           | 0       | 0        |  |  |
| Curfew/Loitering/Vagrancy Violations | 0       | 0        |  |  |
| Disorderly Conduct                   | 0       | 0        |  |  |
| DUI                                  | 2       | 0        |  |  |
| Drunkenness                          | 0       | 0        |  |  |
| Family Offenses, Nonviolent          | 0       | 0        |  |  |
| Liquor Law Violations                | 0       | 0        |  |  |
| Peeping Tom                          | 0       | 0        |  |  |
| Trespass of Real Property            | 1       | 0        |  |  |
| All Other Offenses                   | 4       | 0        |  |  |
| Total Group "B"                      | 7       | 0        |  |  |

## **BLAINE County Sheriff's Office**

### Offense Overview

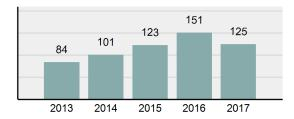
| • | Offense Total  | 125      |
|---|--|----------|
| • | % change from 2016   | -17.22%  |
| • | # of cleared offenses  | 86       |
| • | Percent Cleared  | 68.8%    |
| • | Group "A" Crime Rate per 100,000 population  | 1,719.63 |
| • | Summary based reporting<br>crime rate per 100,000<br>populated is calculated for<br>other state crime<br>comparisons only. | 426.47   |

#### Arrest Overview

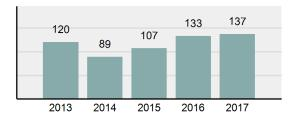
| • | Arrest Total          | 137   |
|---|-----------------------|-------|
| • | % change from 2016    | 3.01% |
| • | Adult Arrest total    | 126   |
| • | Juvenile Arrest total | 11    |

Arrest Rate per 100,000
 1,884.72
 population

### Total Offenses - 5 year trend



### Total Arrests - 5 year trend



|                                 | Offenses   |           | Arrests |          |
|---------------------------------|------------|-----------|---------|----------|
| Group "A" Offenses              | # Reported | # Cleared | Adult   | Juvenile |
| Murder                          | 0          | 0         | 0       | 0        |
| Negligent Manslaughter          | 0          | 0         | 0       | 0        |
| Rape                            | 0          | 0         | 0       | 0        |
| Sodomy                          | 0          | 0         | 0       | 0        |
| Sexual Assault w/Obj            | 0          | 0         | 0       | 0        |
| Fondling                        | 0          | 0         | 0       | 0        |
| Aggravated Assault              | 5          | 5         | 7       | 1        |
| Simple Assault                  | 16         | 14        | 9       | 0        |
| Intimidation                    | 5          | 5         | 4       | 0        |
| Kidnapping                      | 1          | 1         | 0       | 0        |
| Incest                          | 0          | 0         | 0       | 0        |
| Statutory Rape                  | 0          | 0         | 0       | 0        |
| Robbery                         | 0          | 0         | 0       | 0        |
| Burglary/Breaking and Entering  | 9          | 0         | 1       | 0        |
| Larceny/Theft Offenses          | 15         | 3         | 0       | 0        |
| Motor Vehicle Theft             | 2          | 0         | 0       | 0        |
| Arson                           | 0          | 0         | 0       | 0        |
| Destruction Of Property         | 12         | 5         | 3       | 0        |
| Counterfeiting/Forgery          | 0          | 0         | 0       | 0        |
| Fraud Offenses                  | 7          | 1         | 0       | 0        |
| Embezzlement                    | 2          | 2         | 2       | 0        |
| Extortion/Blackmail             | 0          | 0         | 0       | 0        |
| Bribery                         | 0          | 0         | 0       | 0        |
| Stolen Property Offenses        | 0          | 0         | 1       | 0        |
| Drug/Narcotic Violations        | 34         | 33        | 21      | 1        |
| Drug Equipment Violations       | 16         | 16        | 4       | 0        |
| Gambling Offenses               | 0          | 0         | 0       | 0        |
| Pornography/Obscene<br>Material | 0          | 0         | 0       | 0        |
| Prostitution Offenses           | 0          | 0         | 0       | 0        |
| Weapons Law Violations          | 1          | 1         | 1       | 0        |
| Total Group "A"                 | 125        | 86        | 53      | 2        |

Population:

County:

7,269

|                                      | Arrests |          |  |  |
|--------------------------------------|---------|----------|--|--|
| Group "B" Arrests                    | Adult   | Juvenile |  |  |
| Runaway                              | 0       | 0        |  |  |
| Bad Checks                           | 0       | 0        |  |  |
| Curfew/Loitering/Vagrancy Violations | 0       | 0        |  |  |
| Disorderly Conduct                   | 0       | 0        |  |  |
| DUI                                  | 36      | 1        |  |  |
| Drunkenness                          | 0       | 0        |  |  |
| Family Offenses, Nonviolent          | 0       | 0        |  |  |
| Liquor Law Violations                | 8       | 2        |  |  |
| Peeping Tom                          | 0       | 0        |  |  |
| Trespass of Real Property            | 3       | 0        |  |  |
| All Other Offenses                   | 26      | 6        |  |  |
| Total Group "B"                      | 73      | 9        |  |  |

## **Blaine County Total**

### 

Juvenile

Arrests

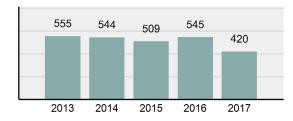
Adult

Population: County:

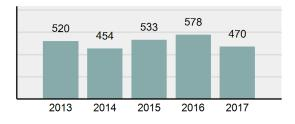
22,052 Blaine

| Offens | se Overview  |          |                         | Offe       | nses      |
|--------|--|----------|-------------------------|------------|-----------|
| •      | Offense Total  | 420      | Group "A" Offenses      | # Reported | # Cleared |
|        |  |          | Murder                  | 0          | 0         |
| •      | % change from 2016   | -22.94%  | Negligent Manslaughter  | 0          | 0         |
| •      | # of cleared offenses  | 270      | Rape                    | 3          | 3         |
| •      | Percent Cleared  | 64.29%   | Sodomy                  | 0          | 0         |
| •      | Group "A" Crime Rate per   | 1,904.59 | Sexual Assault w/Obj    | 0          | 0         |
|        | 100,000 population   |          | Fondling                | 1          | 1         |
| •      | Summary based reporting  | 662.07   | Aggravated Assault      | 25         | 24        |
| -      | <ul> <li>Summary based reporting<br/>crime rate per 100,000</li> </ul> | 002.07   | Simple Assault          | 62         | 57        |
|        | populated is calculated for  |          | Intimidation            | 8          | 7         |
|        | other state crime<br>comparisons only.                                 |          | Kidnapping              | 2          | 2         |
|        |  |          | Incest                  | 0          | 0         |
| A      | Overview   |          | Statutory Rape          | 0          | 0         |
| Afrest | Overview   |          | Robbery                 | 1          | 1         |
| •      | Arrest Total   | 470      | Burglary/Breaking and   | 31         | 6         |
| •      | % change from 2016   | -18.69%  | Entering                |            |           |
| •      | Adult Arrest total   | 413      | Larceny/Theft Offenses  | 75         | 21        |
|        |  | -        | Motor Vehicle Theft     | 10         | 4         |
| •      | Juvenile Arrest total  | 57       | Arson                   | 1          | 0         |
| •      | Arrest Rate per 100,000  | 2,131.33 | Destruction Of Property | 65         | 23        |
|        | population   |          | Counterfeiting/Forgery  | 2          | 0         |

### Total Offenses - 5 year trend



### Total Arrests - 5 year trend



| Simple Assault                    | 6  | 2 | 57    |      | 43  | 0            |
|-----------------------------------|----|---|-------|------|-----|--------------|
| Intimidation                      |    | 8 | 7     |      | 4   | 0            |
| Kidnapping                        |    | 2 | 2     |      | 1   | 0            |
| Incest                            |    | 0 | 0     |      | 0   | 0            |
| Statutory Rape                    |    | 0 | 0     |      | 0   | 0            |
| Robbery                           |    | 1 | 1     |      | 1   | 0            |
| Burglary/Breaking and<br>Entering | 3  | 1 | 6     |      | 5   | 3            |
| Larceny/Theft Offenses            | 7  | 5 | 21    |      | 10  | 3            |
| Motor Vehicle Theft               | 1  | 0 | 4     |      | 1   | 0            |
| Arson                             |    | 1 | 0     |      | 0   | 0            |
| Destruction Of Property           | 6  | 5 | 23    |      | 10  | 1            |
| Counterfeiting/Forgery            |    | 2 | 0     |      | 0   | 0            |
| Fraud Offenses                    | 1  | 1 | 3     |      | 1   | 0            |
| Embezzlement                      |    | 2 | 2     |      | 2   | 0            |
| Extortion/Blackmail               |    | 0 | 0     |      | 1   | 0            |
| Bribery                           |    | 0 | 0     |      | 0   | 0            |
| Stolen Property Offenses          |    | 4 | 2     |      | 1   | 0            |
| Drug/Narcotic Violations          | 7  | 1 | 69    |      | 40  | 11           |
| Drug Equipment Violations         | 4  | 1 | 40    |      | 13  | 0            |
| Gambling Offenses                 |    | 0 | 0     |      | 0   | 0            |
| Pornography/Obscene<br>Material   |    | 0 | 0     |      | 0   | 0            |
| Prostitution Offenses             |    | 0 | 0     |      | 0   | 0            |
| Weapons Law Violations            |    | 5 | 5     |      | 5   | 0            |
| Total Group "A"                   | 42 | 0 | 270   |      | 160 | 21           |
|                                   | 1  |   |       | A    |     |              |
| Croup "P" Arrooto                 |    |   | Adult | Arre |     | ivenile      |
| Group "B" Arrests                 |    | _ | Adult | 0    | JL  | ivenile<br>0 |
| Runaway                           |    |   |       | U    |     | 0            |

| Group "B" Arrests                    | Adult | Juvenile |
|--------------------------------------|-------|----------|
| Runaway                              | 0     | 0        |
| Bad Checks                           | 0     | 0        |
| Curfew/Loitering/Vagrancy Violations | 0     | 1        |
| Disorderly Conduct                   | 5     | 0        |
| DUI                                  | 131   | 1        |
| Drunkenness                          | 0     | 0        |
| Family Offenses, Nonviolent          | 1     | 0        |
| Liquor Law Violations                | 19    | 9        |
| Peeping Tom                          | 0     | 0        |
| Trespass of Real Property            | 14    | 0        |
| All Other Offenses                   | 83    | 25       |
| Total Group "B"                      | 253   | 36       |