# **Agency 2017 Crime Report**

### **IDAHO CITY Police Department**

Population: County: Boise

Offense Overview			
•	Offense Total	41	
•	% change from 2016	115.79%	
•	# of cleared offenses	30	
•	Percent Cleared	73.17%	
•	Group "A" Crime Rate per 100,000 population	9,297.05	
•	Summary based reporting crime rate per 100,000 populated is calculated for other state crime comparisons only.	1,133.79	

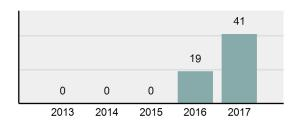
41	
5.79%	
30	
3.17%	
97.05	
33.79	

### **Arrest Overview**

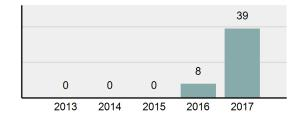
•	Arrest Total	39
•	% change from 2016	387.5%
•	Adult Arrest total	36
•	Juvenile Arrest total	3
•	Arrest Rate per 100,000 population	8,843.54

### Offenses Arrests Group "A" Offenses # Cleared Adult # Reported Juvenile Murder Negligent Manslaughter Rape Sodomy Sexual Assault w/Obj Fondling Aggravated Assault Simple Assault Intimidation Kidnapping Incest Statutory Rape Robbery Burglary/Breaking and Entering Larceny/Theft Offenses Motor Vehicle Theft Arson **Destruction Of Property** Counterfeiting/Forgery Fraud Offenses Embezzlement Extortion/Blackmail Bribery Stolen Property Offenses Drug/Narcotic Violations **Drug Equipment Violations** Gambling Offenses Pornography/Obscene Material **Prostitution Offenses** Weapons Law Violations Total Group "A"

### Total Offenses - 5 year trend



### Total Arrests - 5 year trend



	Arrests	
Group "B" Arrests	Adult	Juvenile
Runaway	0	0
Bad Checks	0	0
Curfew/Loitering/Vagrancy Violations	0	0
Disorderly Conduct	0	0
DUI	2	0
Drunkenness	0	0
Family Offenses, Nonviolent	0	0
Liquor Law Violations	0	0
Peeping Tom	0	0
Trespass of Real Property	1	0
All Other Offenses	13	0
Total Group "B"	16	0

# **Agency 2017 Crime Report**

# **BOISE County Sheriff's Office**

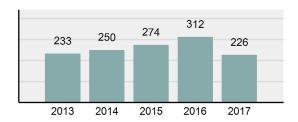
Population: 6,762 County: Boise

Offense Overview			
•	Offense Total	226	
•	% change from 2016	-27.56%	
•	# of cleared offenses	97	
•	Percent Cleared	42.92%	
•	Group "A" Crime Rate per 100,000 population	3,342.21	
•	Summary based reporting crime rate per 100,000 populated is calculated for other state crime	1,094.35	

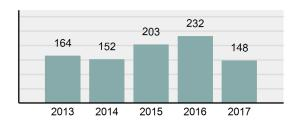
•	Group "A" Crime Rate per 100,000 population	3,342.2
•	Summary based reporting crime rate per 100,000 populated is calculated for other state crime comparisons only.	1,094.3
Arrest	Overview	

•	Arrest Total	148
•	% change from 2016	-36.21%
•	Adult Arrest total	145
•	Juvenile Arrest total	3
•	Arrest Rate per 100,000 population	2,188.70

### Total Offenses - 5 year trend



### Total Arrests - 5 year trend



	Offe	nses	Arre	ests
Group "A" Offenses	# Reported	# Cleared	Adult	Juvenile
Murder	0	0	0	0
Negligent Manslaughter	0	0	0	0
Rape	3	0	0	0
Sodomy	0	0	0	0
Sexual Assault w/Obj	0	0	0	0
Fondling	1	0	0	0
Aggravated Assault	11	1	1	0
Simple Assault	42	14	11	0
Intimidation	0	0	0	0
Kidnapping	0	0	0	0
Incest	0	0	0	0
Statutory Rape	0	0	0	0
Robbery	0	0	0	0
Burglary/Breaking and Entering	17	2	3	0
Larceny/Theft Offenses	32	5	1	0
Motor Vehicle Theft	9	1	0	0
Arson	2	2	1	0
Destruction Of Property	20	3	2	0
Counterfeiting/Forgery	0	0	0	0
Fraud Offenses	8	0	0	0
Embezzlement	0	0	0	0
Extortion/Blackmail	0	0	0	0
Bribery	0	0	0	0
Stolen Property Offenses	2	1	0	0
Drug/Narcotic Violations	42	34	23	2
Drug Equipment Violations	37	34	8	0
Gambling Offenses	0	0	0	0
Pornography/Obscene Material	0	0	0	0
Prostitution Offenses	0	0	0	0
Weapons Law Violations	0	0	0	0
Total Group "A"	226	97	50	2

	Arrests	
Group "B" Arrests	Adult	Juvenile
Runaway	0	0
Bad Checks	0	0
Curfew/Loitering/Vagrancy Violations	0	0
Disorderly Conduct	1	0
DUI	68	0
Drunkenness	0	0
Family Offenses, Nonviolent	0	0
Liquor Law Violations	4	0
Peeping Tom	0	0
Trespass of Real Property	0	0
All Other Offenses	22	1
Total Group "B"	95	1

# **Agency 2017 Crime Report**

## **Boise County Total**

Offense Overview

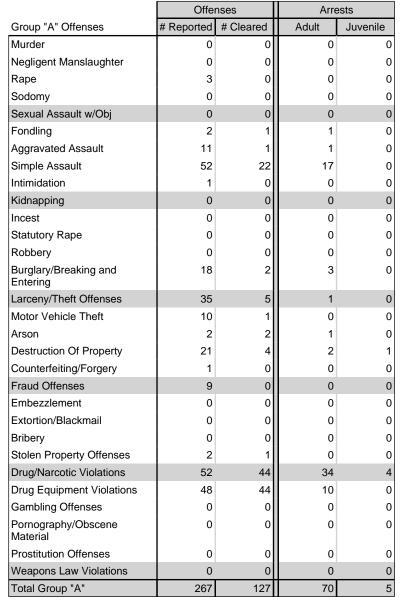
Population: 7,203 County: Boise

•	Offense Total	267
•	% change from 2016	-19.34%
•	# of cleared offenses	127
•	Percent Cleared	47.57%
•	Group "A" Crime Rate per 100,000 population	3,706.79
•	Summary based reporting crime rate per 100,000 populated is calculated for other state crime comparisons only.	1,096.77

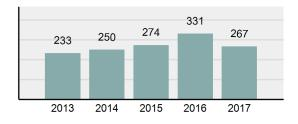
19.34%	
127	
47.57%	
706.79	
096.77	

### **Arrest Overview**

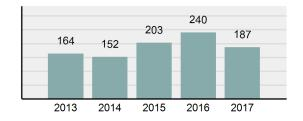
•	Arrest Total	187
•	% change from 2016	-22.08%
•	Adult Arrest total	181
•	Juvenile Arrest total	6
•	Arrest Rate per 100,000 population	2,596.14



### Total Offenses - 5 year trend



# Total Arrests - 5 year trend



	Arrests	
Group "B" Arrests	Adult	Juvenile
Runaway	0	0
Bad Checks	0	0
Curfew/Loitering/Vagrancy Violations	0	0
Disorderly Conduct	1	0
DUI	70	0
Drunkenness	0	0
Family Offenses, Nonviolent	0	0
Liquor Law Violations	4	0
Peeping Tom	0	0
Trespass of Real Property	1	0
All Other Offenses	35	1
Total Group "B"	111	1