BOISE Police Department

Population: 229,265 County: Ada

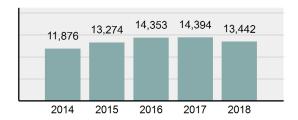
| Offens | e Overview | |
|--------|--|----------|
| • | Offense Total | 13,442 |
| • | % change from 2017 | -6.61% |
| • | # of cleared offenses | 5,725 |
| • | Percent Cleared | 42.59% |
| • | Group "A" Crime Rate per 100,000 population | 5,863.08 |
| • | Summary based reporting crime rate per 100,000 populated is calculated for other state crime comparisons only. | 2,327.87 |

| • | Offense Total | 13,442 |
|---|--|----------|
| • | % change from 2017 | -6.61% |
| • | # of cleared offenses | 5,725 |
| • | Percent Cleared | 42.59% |
| • | Group "A" Crime Rate per 100,000 population | 5,863.08 |
| • | Summary based reporting crime rate per 100,000 populated is calculated for other state crime comparisons only. | 2,327.87 |

Arrest Overview

| • | Arrest Total | 6,391 |
|---|------------------------------------|----------|
| • | % change from 2017 | 1.3% |
| • | Adult Arrest total | 5,310 |
| • | Juvenile Arrest total | 1,081 |
| • | Arrest Rate per 100,000 population | 2,787.60 |

Total Offenses - 5 year trend



| 6,073 | 6,741 | 6,795 | 6,309 | 6,391 | |
|-------|-------|-------|-------|-------|--|
| | | | | | |
| | | | | | |
| 2014 | 2015 | 2016 | 2017 | 2018 | |

| | Offer | nses | Arre | ests |
|--|------------|-----------|-------|----------|
| Group "A" Offenses | # Reported | # Cleared | Adult | Juvenile |
| Murder | 1 | 1 | 1 | 0 |
| Negligent Manslaughter | 1 | 1 | 0 | 0 |
| Rape | 123 | 60 | 19 | 7 |
| Sodomy | 47 | 23 | 3 | 7 |
| Sexual Assault w/Obj | 42 | 24 | 3 | 8 |
| Fondling | 78 | 43 | 5 | 8 |
| Aggravated Assault | 411 | 255 | 146 | 22 |
| Simple Assault | 1,834 | 1,342 | 501 | 150 |
| Intimidation | 364 | 159 | 51 | 29 |
| Kidnapping | 34 | 20 | 8 | 0 |
| Incest | 0 | 0 | 0 | 0 |
| Statutory Rape | 3 | 1 | 1 | 0 |
| Human Trafficking, Commercial Sex Acts | 0 | 0 | 0 | 0 |
| Human Trafficking, Involuntary Servitude | 0 | 0 | 0 | 0 |
| Robbery | 54 | 26 | 26 | 7 |
| Burglary/Breaking and Entering | 642 | 56 | 39 | 20 |
| Larceny/Theft Offenses | 3,793 | 711 | 432 | 156 |
| Motor Vehicle Theft | 272 | 55 | 19 | 13 |
| Arson | 41 | 10 | 2 | 12 |
| Destruction Of Property | 1,190 | 209 | 53 | 50 |
| Counterfeiting/Forgery | 218 | 29 | 14 | 1 |
| Fraud Offenses | 1,183 | 130 | 78 | 10 |
| Embezzlement | 65 | 18 | 10 | 3 |
| Extortion/Blackmail | 27 | 3 | 1 | 0 |
| Bribery | 0 | 0 | 0 | 0 |
| Stolen Property Offenses | 65 | 46 | 17 | 4 |
| Drug/Narcotic Violations | 1,428 | 1,195 | 1078 | 128 |
| Drug Equipment Violations | 1,327 | 1,193 | 316 | 35 |
| Gambling Offenses | 0 | 0 | 0 | 0 |
| Pornography/Obscene Material | 48 | 14 | 5 | 6 |
| Prostitution Offenses | 2 | 0 | 0 | 0 |
| Weapons Law Violations | 149 | 101 | 29 | 13 |
| Animal Cruelty | 0 | 0 | 0 | 0 |
| Total Group "A" | 13,442 | 5,725 | 2,857 | 689 |

| | Arrests | |
|--------------------------------------|---------|----------|
| Group "B" Arrests | Adult | Juvenile |
| Bad Checks | 3 | 0 |
| Curfew/Loitering/Vagrancy Violations | 0 | 18 |
| Disorderly Conduct | 236 | 33 |
| DUI | 842 | 8 |
| Drunkenness | 72 | 0 |
| Family Offenses, Nonviolent | 38 | 0 |
| Liquor Law Violations | 141 | 45 |
| Peeping Tom | 0 | 0 |
| Trespass of Real Property | 195 | 16 |
| All Other Offenses | 926 | 272 |
| Total Group "B" | 2,453 | 392 |

GARDEN CITY Police Department

Population: 12,025 County: Ada

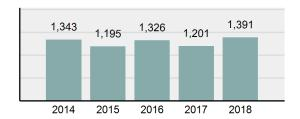
| • | Offense Total | 1,391 |
|---|--|-----------|
| • | % change from 2017 | 15.82% |
| • | # of cleared offenses | 763 |
| • | Percent Cleared | 54.85% |
| • | Group "A" Crime Rate per 100,000 population | 11,567.57 |
| • | Summary based reporting crime rate per 100,000 populated is calculated for other state crime comparisons only. | 4,000.00 |

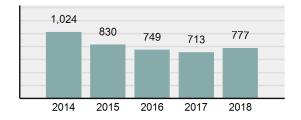
Arrest Overview

Offense Overview

| • | Arrest Total | 777 |
|---|------------------------------------|----------|
| • | % change from 2017 | 8.98% |
| • | Adult Arrest total | 739 |
| • | Juvenile Arrest total | 38 |
| • | Arrest Rate per 100,000 population | 6,461.54 |

Total Offenses - 5 year trend





| | Offer | nses | Arre | ests |
|--|------------|-----------|-------|----------|
| Group "A" Offenses | # Reported | # Cleared | Adult | Juvenile |
| Murder | 0 | 0 | 0 | 0 |
| Negligent Manslaughter | 0 | 0 | 0 | 0 |
| Rape | 13 | 3 | 0 | 0 |
| Sodomy | 2 | 0 | 0 | 0 |
| Sexual Assault w/Obj | 0 | 0 | 0 | 0 |
| Fondling | 13 | 2 | 0 | 0 |
| Aggravated Assault | 67 | 49 | 15 | 0 |
| Simple Assault | 213 | 159 | 49 | 3 |
| Intimidation | 12 | 7 | 1 | 0 |
| Kidnapping | 3 | 1 | 0 | 0 |
| Incest | 0 | 0 | 0 | 0 |
| Statutory Rape | 0 | 0 | 0 | 0 |
| Human Trafficking, Commercial Sex Acts | 0 | 0 | 0 | 0 |
| Human Trafficking, Involuntary Servitude | 0 | 0 | 0 | 0 |
| Robbery | 8 | 5 | 4 | 0 |
| Burglary/Breaking and Entering | 78 | 16 | 8 | 2 |
| Larceny/Theft Offenses | 273 | 72 | 40 | 11 |
| Motor Vehicle Theft | 33 | 10 | 4 | 0 |
| Arson | 9 | 2 | 2 | 0 |
| Destruction Of Property | 131 | 31 | 9 | 1 |
| Counterfeiting/Forgery | 19 | 2 | 0 | 0 |
| Fraud Offenses | 66 | 12 | 5 | 0 |
| Embezzlement | 10 | 4 | 1 | 0 |
| Extortion/Blackmail | 1 | 0 | 0 | 0 |
| Bribery | 0 | 0 | 0 | 0 |
| Stolen Property Offenses | 16 | 9 | 5 | 0 |
| Drug/Narcotic Violations | 205 | 187 | 105 | 0 |
| Drug Equipment Violations | 199 | 181 | 123 | 5 |
| Gambling Offenses | 0 | 0 | 0 | 0 |
| Pornography/Obscene Material | 1 | 1 | 1 | 0 |
| Prostitution Offenses | 1 | 0 | 0 | 0 |
| Weapons Law Violations | 18 | 10 | 1 | 0 |
| Animal Cruelty | 0 | 0 | 0 | 0 |
| Total Group "A" | 1,391 | 763 | 373 | 22 |

| | Arrests | |
|--------------------------------------|---------|----------|
| Group "B" Arrests | Adult | Juvenile |
| Bad Checks | 1 | 0 |
| Curfew/Loitering/Vagrancy Violations | 0 | 0 |
| Disorderly Conduct | 10 | 0 |
| DUI | 56 | 0 |
| Drunkenness | 4 | 0 |
| Family Offenses, Nonviolent | 12 | 0 |
| Liquor Law Violations | 10 | 1 |
| Peeping Tom | 0 | 0 |
| Trespass of Real Property | 16 | 0 |
| All Other Offenses | 257 | 15 |
| Total Group "B" | 366 | 16 |

MERIDIAN Police Department

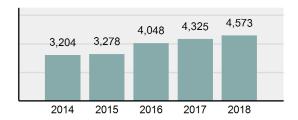
Population: 103,774 County: Ada

| Offens | se Overview | |
|--------|--|----------|
| • | Offense Total | 4,573 |
| • | % change from 2017 | 5.73% |
| • | # of cleared offenses | 2,154 |
| • | Percent Cleared | 47.1% |
| • | Group "A" Crime Rate per 100,000 population | 4,406.69 |
| • | Summary based reporting crime rate per 100,000 populated is calculated for other state crime comparisons only. | 1,410.76 |

| Arrest | |
|--------|--|
| | |

| • | Arrest Total | 2,433 |
|---|------------------------------------|----------|
| • | % change from 2017 | 0.37% |
| • | Adult Arrest total | 1,842 |
| • | Juvenile Arrest total | 591 |
| • | Arrest Rate per 100,000 population | 2,344.52 |

Total Offenses - 5 year trend



| 2 | ,104 | 2,288 | 2,231 | 2,424 | 2,433 |
|---|------|-------|-------|-------|-------|
| | | | | | |
| 2 | 014 | 2015 | 2016 | 2017 | 2018 |

| | Offenses | | Arrests | |
|---|------------|-----------|---------|----------|
| Group "A" Offenses | # Reported | # Cleared | Adult | Juvenile |
| Murder | 2 | 2 | 0 | 0 |
| Negligent Manslaughter | 0 | 0 | 0 | 0 |
| Rape | 31 | 5 | 3 | 1 |
| Sodomy | 11 | 1 | 0 | 1 |
| Sexual Assault w/Obj | 3 | 2 | 1 | 1 |
| Fondling | 49 | 26 | 5 | 8 |
| Aggravated Assault | 107 | 70 | 36 | 11 |
| Simple Assault | 577 | 313 | 174 | 65 |
| Intimidation | 104 | 33 | 11 | 10 |
| Kidnapping | 13 | 7 | 1 | 0 |
| Incest | 0 | 0 | 0 | 0 |
| Statutory Rape | 12 | 6 | 3 | 1 |
| Human Trafficking, Commercial Sex Acts | 0 | 0 | 0 | 0 |
| Human Trafficking, Involuntary Servitude | 0 | 0 | 0 | 0 |
| Robbery | 15 | 5 | 4 | 2 |
| Burglary/Breaking and Entering | 180 | 24 | 16 | 8 |
| Larceny/Theft Offenses | 1,067 | 227 | 136 | 69 |
| Motor Vehicle Theft | 52 | 9 | 1 | 6 |
| Arson | 10 | 1 | 1 | 0 |
| Destruction Of Property | 269 | 62 | 13 | 13 |
| Counterfeiting/Forgery | 60 | 9 | 6 | 3 |
| Fraud Offenses | 495 | 41 | 28 | 3 |
| Embezzlement | 26 | 13 | 4 | 4 |
| Extortion/Blackmail | 9 | 0 | 0 | 0 |
| Bribery | 0 | 0 | 0 | 0 |
| Stolen Property Offenses | 44 | 22 | 9 | 0 |
| Drug/Narcotic Violations | 642 | 577 | 502 | 132 |
| Drug Equipment Violations | 709 | 640 | 190 | 49 |
| Gambling Offenses | 0 | 0 | 0 | 0 |
| Pornography/Obscene Material | 21 | 12 | 1 | 10 |
| Prostitution Offenses | 2 | 1 | 0 | 1 |
| Weapons Law Violations | 63 | 46 | 7 | 10 |
| Animal Cruelty | 0 | 0 | 0 | 0 |
| Total Group "A" | 4,573 | 2,154 | 1,152 | 408 |

| | Arrests | | |
|--------------------------------------|---------|----------|--|
| Group "B" Arrests | Adult | Juvenile | |
| Bad Checks | 0 | 0 | |
| Curfew/Loitering/Vagrancy Violations | 0 | 12 | |
| Disorderly Conduct | 27 | 11 | |
| DUI | 335 | 4 | |
| Drunkenness | 14 | 0 | |
| Family Offenses, Nonviolent | 7 | 0 | |
| Liquor Law Violations | 21 | 11 | |
| Peeping Tom | 0 | 0 | |
| Trespass of Real Property | 10 | 19 | |
| All Other Offenses | 276 | 126 | |
| Total Group "B" | 690 | 183 | |

ADA County Sheriff's Office

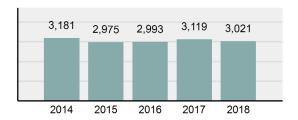
Population: 125,623 County: Ada

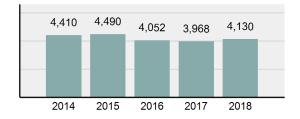
| • | Offense Total | 3,021 |
|---|--|----------|
| • | % change from 2017 | -3.14% |
| • | # of cleared offenses | 1,788 |
| • | Percent Cleared | 59.19% |
| • | Group "A" Crime Rate per 100,000 population | 2,404.81 |
| • | Summary based reporting crime rate per 100,000 populated is calculated for other state crime comparisons only. | 722.00 |

Offense Overview

| • | Arrest Total | 4,130 |
|---|------------------------------------|----------|
| • | % change from 2017 | 4.08% |
| • | Adult Arrest total | 3,879 |
| • | Juvenile Arrest total | 251 |
| • | Arrest Rate per 100,000 population | 3,287.61 |

Total Offenses - 5 year trend





| | Offenses | | Arrests | |
|---|------------|----------------------|---------|----------|
| Group "A" Offenses | # Reported | # Reported # Cleared | | Juvenile |
| Murder | 0 | 0 | 0 | 0 |
| Negligent Manslaughter | 0 | 0 | 0 | 0 |
| Rape | 26 | 13 | 3 | 1 |
| Sodomy | 10 | 7 | 2 | 1 |
| Sexual Assault w/Obj | 7 | 1 | 0 | 0 |
| Fondling | 25 | 12 | 2 | 3 |
| Aggravated Assault | 175 | 134 | 101 | 8 |
| Simple Assault | 485 | 318 | 127 | 18 |
| Intimidation | 88 | 35 | 12 | 0 |
| Kidnapping | 8 | 7 | 1 | 1 |
| Incest | 0 | 0 | 1 | 0 |
| Statutory Rape | 1 | 0 | 0 | 0 |
| Human Trafficking, Commercial Sex Acts | 0 | 0 | 0 | 0 |
| Human Trafficking, Involuntary Servitude | 0 | 0 | 0 | 0 |
| Robbery | 5 | 1 | 0 | 0 |
| Burglary/Breaking and Entering | 125 | 30 | 23 | 1 |
| Larceny/Theft Offenses | 520 | 171 | 73 | 21 |
| Motor Vehicle Theft | 50 | 18 | 6 | 2 |
| Arson | 6 | 2 | 0 | 2 |
| Destruction Of Property | 184 | 67 | 10 | 7 |
| Counterfeiting/Forgery | 29 | 16 | 6 | 0 |
| Fraud Offenses | 61 | 29 | 10 | 4 |
| Embezzlement | 4 | 3 | 3 | 0 |
| Extortion/Blackmail | 5 | 0 | 0 | 0 |
| Bribery | 0 | 0 | 0 | 0 |
| Stolen Property Offenses | 32 | 27 | 11 | 1 |
| Drug/Narcotic Violations | 570 | 434 | 403 | 49 |
| Drug Equipment Violations | 571 | 445 | 104 | 14 |
| Gambling Offenses | 0 | 0 | 0 | 0 |
| Pornography/Obscene Material | 6 | 2 | 1 | 0 |
| Prostitution Offenses | 0 | 0 | 0 | 0 |
| Weapons Law Violations | 28 | 16 | 7 | 2 |
| Animal Cruelty | 0 | 0 | 0 | 0 |
| Total Group "A" | 3,021 | 1,788 | 906 | 135 |

| | Arrests | | |
|--------------------------------------|---------|----------|--|
| Group "B" Arrests | Adult | Juvenile | |
| Bad Checks | 3 | 0 | |
| Curfew/Loitering/Vagrancy Violations | 0 | 6 | |
| Disorderly Conduct | 19 | 3 | |
| DUI | 364 | 8 | |
| Drunkenness | 0 | 0 | |
| Family Offenses, Nonviolent | 9 | 0 | |
| Liquor Law Violations | 21 | 29 | |
| Peeping Tom | 0 | 0 | |
| Trespass of Real Property | 9 | 4 | |
| All Other Offenses | 2,548 | 66 | |
| Total Group "B" | 2,973 | 116 | |

Ada County Total

Offense Overview

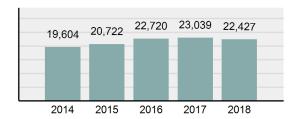
Population: 470,687 County: Ada

| • | Offense Total | 22,427 |
|---|--|----------|
| • | % change from 2017 | -2.66% |
| • | # of cleared offenses | 10,430 |
| • | Percent Cleared | 46.51% |
| • | Group "A" Crime Rate per 100,000 population | 4,764.74 |
| • | Summary based reporting crime rate per 100,000 populated is calculated for other state crime comparisons only. | 1,739.80 |

Arrest Overview

| • | Arrest Total | 13,731 |
|---|------------------------------------|----------|
| • | % change from 2017 | 2.36% |
| • | Adult Arrest total | 11,770 |
| • | Juvenile Arrest total | 1,961 |
| • | Arrest Rate per 100,000 population | 2,917.23 |

Total Offenses - 5 year trend



| 13,611 | 14,349 | 13,827 | 13,414 | 13,731 | |
|--------|--------|--------|--------|--------|--|
| | | | | | |
| | | | | | |
| | | | | | |
| 2014 | 2015 | 2016 | 2017 | 2018 | |

| | Offenses | | Arrests | |
|--|------------|-----------|---------|----------|
| Group "A" Offenses | # Reported | # Cleared | Adult | Juvenile |
| Murder | 3 | 3 | 1 | 0 |
| Negligent Manslaughter | 1 | 1 | 0 | 0 |
| Rape | 193 | 81 | 25 | 9 |
| Sodomy | 70 | 31 | 5 | 9 |
| Sexual Assault w/Obj | 52 | 27 | 4 | 9 |
| Fondling | 165 | 83 | 12 | 19 |
| Aggravated Assault | 760 | 508 | 298 | 41 |
| Simple Assault | 3,109 | 2,132 | 851 | 236 |
| Intimidation | 568 | 234 | 75 | 39 |
| Kidnapping | 58 | 35 | 10 | 1 |
| Incest | 0 | 0 | 1 | 0 |
| Statutory Rape | 16 | 7 | 4 | 1 |
| Human Trafficking, Commercial Sex Acts | 0 | 0 | 0 | 0 |
| Human Trafficking, Involuntary Servitude | 0 | 0 | 0 | 0 |
| Robbery | 82 | 37 | 34 | 9 |
| Burglary/Breaking and Entering | 1,025 | 126 | 86 | 31 |
| Larceny/Theft Offenses | 5,653 | 1,181 | 681 | 257 |
| Motor Vehicle Theft | 407 | 92 | 30 | 21 |
| Arson | 66 | 15 | 5 | 14 |
| Destruction Of Property | 1,774 | 369 | 85 | 71 |
| Counterfeiting/Forgery | 326 | 56 | 26 | 4 |
| Fraud Offenses | 1,805 | 212 | 121 | 17 |
| Embezzlement | 105 | 38 | 18 | 7 |
| Extortion/Blackmail | 42 | 3 | 1 | 0 |
| Bribery | 0 | 0 | 0 | 0 |
| Stolen Property Offenses | 157 | 104 | 42 | 5 |
| Drug/Narcotic Violations | 2,845 | 2,393 | 2088 | 309 |
| Drug Equipment Violations | 2,806 | 2,459 | 733 | 103 |
| Gambling Offenses | 0 | 0 | 0 | 0 |
| Pornography/Obscene Material | 76 | 29 | 8 | 16 |
| Prostitution Offenses | 5 | 1 | 0 | 1 |
| Weapons Law Violations | 258 | 173 | 44 | 25 |
| Animal Cruelty | 0 | 0 | 0 | 0 |
| Total Group "A" | 22,427 | 10,430 | 5,288 | 1,254 |

| | Arrests | | |
|--------------------------------------|---------|----------|--|
| Group "B" Arrests | Adult | Juvenile | |
| Bad Checks | 7 | 0 | |
| Curfew/Loitering/Vagrancy Violations | 0 | 36 | |
| Disorderly Conduct | 292 | 47 | |
| DUI | 1,597 | 20 | |
| Drunkenness | 90 | 0 | |
| Family Offenses, Nonviolent | 66 | 0 | |
| Liquor Law Violations | 193 | 86 | |
| Peeping Tom | 0 | 0 | |
| Trespass of Real Property | 230 | 39 | |
| All Other Offenses | 4,007 | 479 | |
| Total Group "B" | 6,482 | 707 | |