CALDWELL Police Department

Population: 55,936 County: Canyon

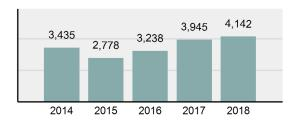
•	Offense Total	4,142
•	% change from 2017	4.99%
•	# of cleared offenses	2,194
•	Percent Cleared	52.97%
•	Group "A" Crime Rate per 100,000 population	7,404.89
•	Summary based reporting crime rate per 100,000 populated is calculated for other state crime comparisons only.	2,576.16

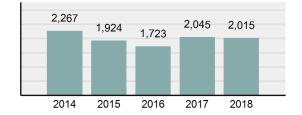
Arrest	

Offense Overview

•	Arrest Total	2,015
•	% change from 2017	-1.47%
•	Adult Arrest total	1,838
•	Juvenile Arrest total	177
•	Arrest Rate per 100,000 population	3,602.33

Total Offenses - 5 year trend





	Offenses		Arrests	
Group "A" Offenses	# Reported	# Cleared	Adult	Juvenile
Murder	0	0	0	0
Negligent Manslaughter	1	1	0	0
Rape	5	2	1	0
Sodomy	1	1	0	0
Sexual Assault w/Obj	4	2	1	0
Fondling	19	8	1	1
Aggravated Assault	168	133	70	9
Simple Assault	508	418	194	31
Intimidation	31	19	6	1
Kidnapping	7	6	1	0
Incest	0	0	0	0
Statutory Rape	1	1	0	0
Human Trafficking, Commercial Sex Acts	0	0	0	0
Human Trafficking, Involuntary Servitude	0	0	0	0
Robbery	11	7	5	3
Burglary/Breaking and Entering	241	52	44	7
Larceny/Theft Offenses	872	202	137	31
Motor Vehicle Theft	137	17	3	1
Arson	7	2	2	0
Destruction Of Property	562	94	22	11
Counterfeiting/Forgery	42	5	1	0
Fraud Offenses	192	11	1	1
Embezzlement	6	2	0	0
Extortion/Blackmail	1	0	0	0
Bribery	0	0	0	0
Stolen Property Offenses	49	21	8	0
Drug/Narcotic Violations	587	552	327	19
Drug Equipment Violations	627	589	329	16
Gambling Offenses	0	0	0	0
Pornography/Obscene Material	0	0	0	0
Prostitution Offenses	11	10	6	0
Weapons Law Violations	52	39	8	2
Animal Cruelty	0	0	0	0
Total Group "A"	4,142	2,194	1,167	133

	Arrests	
Group "B" Arrests	Adult	Juvenile
Bad Checks	0	0
Curfew/Loitering/Vagrancy Violations	0	0
Disorderly Conduct	163	6
DUI	133	4
Drunkenness	13	4
Family Offenses, Nonviolent	60	2
Liquor Law Violations	5	1
Peeping Tom	0	0
Trespass of Real Property	17	1
All Other Offenses	280	26
Total Group "B"	671	44

MIDDLETON Police Department

Population: 7,762 County: Canyon

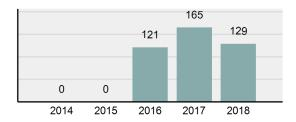
•	Offense Total	129
•	% change from 2017	-21.82%
•	# of cleared offenses	11
•	Percent Cleared	8.53%
•	Group "A" Crime Rate per 100,000 population	1,661.94
•	Summary based reporting crime rate per 100,000 populated is calculated for other state crime comparisons only.	631.28

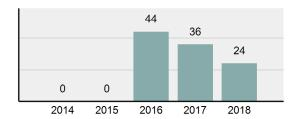
	" of olcarea offerioes	* *
•	Percent Cleared	8.53%
•	Group "A" Crime Rate per 100,000 population	1,661.94
•	Summary based reporting crime rate per 100,000 populated is calculated for other state crime comparisons only.	631.28
Arrest Overview		

Offense Overview

•	Arrest Total	24
•	% change from 2017	-33.33%
•	Adult Arrest total	21
•	Juvenile Arrest total	3
•	Arrest Rate per 100,000	309.20

Total Offenses - 5 year trend





	Offenses		Arrests	
Group "A" Offenses	# Reported	# Cleared	Adult	Juvenile
Murder	0	0	0	0
Negligent Manslaughter	0	0	0	0
Rape	2	0	0	0
Sodomy	0	0	0	0
Sexual Assault w/Obj	1	0	0	0
Fondling	2	0	0	0
Aggravated Assault	8	1	1	0
Simple Assault	23	0	1	0
Intimidation	3	2	0	0
Kidnapping	0	0	0	0
Incest	0	0	0	0
Statutory Rape	0	0	0	0
Human Trafficking, Commercial Sex Acts	0	0	0	0
Human Trafficking, Involuntary Servitude	0	0	0	0
Robbery	0	0	0	0
Burglary/Breaking and Entering	11	1	0	0
Larceny/Theft Offenses	23	1	0	0
Motor Vehicle Theft	5	0	0	0
Arson	0	0	0	0
Destruction Of Property	12	1	1	0
Counterfeiting/Forgery	1	0	0	0
Fraud Offenses	12	0	0	0
Embezzlement	0	0	0	0
Extortion/Blackmail	0	0	0	0
Bribery	0	0	0	0
Stolen Property Offenses	1	0	0	0
Drug/Narcotic Violations	11	2	1	1
Drug Equipment Violations	13	3	1	0
Gambling Offenses	0	0	0	0
Pornography/Obscene Material	0	0	0	0
Prostitution Offenses	1	0	0	0
Weapons Law Violations	0	0	0	0
Animal Cruelty	0	0	0	0
Total Group "A"	129	11	5	1

	Arrests	
Group "B" Arrests	Adult	Juvenile
Bad Checks	0	0
Curfew/Loitering/Vagrancy Violations	0	0
Disorderly Conduct	1	1
DUI	12	1
Drunkenness	0	0
Family Offenses, Nonviolent	2	0
Liquor Law Violations	0	0
Peeping Tom	0	0
Trespass of Real Property	1	0
All Other Offenses	0	0
Total Group "B"	16	2

NAMPA Police Department

Population: 95,386 County: Canyon

	5 G 1 G 1 1 G 1 1	
•	Offense Total	6,577
•	% change from 2017	0%
•	# of cleared offenses	3,039
•	Percent Cleared	46.21%
•	Group "A" Crime Rate per 100,000 population	6,895.14
•	Summary based reporting crime rate per 100,000 populated is calculated for other state crime comparisons only.	2,884.07

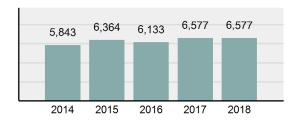
•	Offense Total	6,577
•	% change from 2017	0%
•	# of cleared offenses	3,039
•	Percent Cleared	46.21%
•	Group "A" Crime Rate per 100,000 population	6,895.14
•	Summary based reporting crime rate per 100,000 populated is calculated for other state crime comparisons only.	2,884.07
	•	

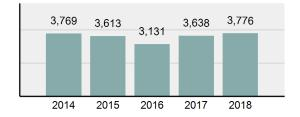
Arrest Overview

Offense Overview

•	Arrest Total	3,776
•	% change from 2017	3.79%
•	Adult Arrest total	3,366
•	Juvenile Arrest total	410
•	Arrest Rate per 100,000 population	3,958.65

Total Offenses - 5 year trend





	Offe	nses	Arre	ests
Group "A" Offenses	# Reported	# Cleared	Adult	Juvenile
Murder	5	3	1	1
Negligent Manslaughter	1	1	0	0
Rape	71	14	2	0
Sodomy	5	2	0	0
Sexual Assault w/Obj	6	1	1	0
Fondling	135	39	16	2
Aggravated Assault	174	114	96	10
Simple Assault	620	346	133	66
Intimidation	69	22	5	3
Kidnapping	12	10	10	2
Incest	0	0	0	0
Statutory Rape	6	3	0	0
Human Trafficking, Commercial Sex Acts	0	0	0	0
Human Trafficking, Involuntary Servitude	0	0	0	0
Robbery	12	4	6	4
Burglary/Breaking and Entering	440	81	66	10
Larceny/Theft Offenses	1,782	451	379	103
Motor Vehicle Theft	258	24	3	2
Arson	9	2	1	0
Destruction Of Property	360	75	25	11
Counterfeiting/Forgery	109	16	3	0
Fraud Offenses	488	36	5	0
Embezzlement	5	2	0	0
Extortion/Blackmail	1	0	0	0
Bribery	0	0	0	0
Stolen Property Offenses	22	13	9	2
Drug/Narcotic Violations	913	831	695	86
Drug Equipment Violations	961	875	243	23
Gambling Offenses	0	0	0	0
Pornography/Obscene Material	24	4	2	0
Prostitution Offenses	2	1	0	0
Weapons Law Violations	87	69	24	16
Animal Cruelty	0	0	0	0
Total Group "A"	6,577	3,039	1,725	341

	Arrests		
Group "B" Arrests	Adult	Juvenile	
Bad Checks	0	0	
Curfew/Loitering/Vagrancy Violations	0	13	
Disorderly Conduct	108	6	
DUI	395	4	
Drunkenness	4	1	
Family Offenses, Nonviolent	104	1	
Liquor Law Violations	14	7	
Peeping Tom	0	0	
Trespass of Real Property	31	2	
All Other Offenses	985	35	
Total Group "B"	1,641	69	

PARMA Police Department

Population: 2,123 County: Canyon

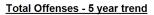
•	Offense Total	135
•	% change from 2017	62.65%
•	# of cleared offenses	58
•	Percent Cleared	42.96%
•	Group "A" Crime Rate per 100,000 population	6,358.93
•	Summary based reporting crime rate per 100,000 populated is calculated for other state crime comparisons only.	2,826.19

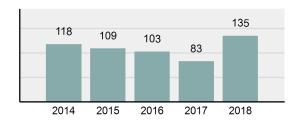
135	
2.65%	
58	
2.96%	
358.93	
326.19	
101	

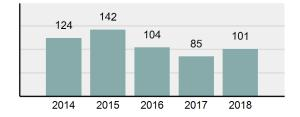
Arrest Overview

Offense Overview

•	Arrest Total	101
•	% change from 2017	18.82%
•	Adult Arrest total	92
•	Juvenile Arrest total	9
•	Arrest Rate per 100,000	4,757.42







	Offer	nses	Arre	ests
Group "A" Offenses	# Reported	# Cleared	Adult	Juvenile
Murder	0	0	0	0
Negligent Manslaughter	0	0	0	0
Rape	1	1	1	0
Sodomy	0	0	0	0
Sexual Assault w/Obj	0	0	0	0
Fondling	0	0	0	0
Aggravated Assault	6	3	3	0
Simple Assault	9	4	2	1
Intimidation	5	2	1	0
Kidnapping	0	0	0	0
Incest	0	0	0	0
Statutory Rape	0	0	0	0
Human Trafficking, Commercial Sex Acts	0	0	0	0
Human Trafficking, Involuntary Servitude	0	0	0	0
Robbery	1	1	1	0
Burglary/Breaking and Entering	25	3	7	0
Larceny/Theft Offenses	25	4	4	0
Motor Vehicle Theft	2	0	0	0
Arson	0	0	0	0
Destruction Of Property	5	1	0	1
Counterfeiting/Forgery	2	1	1	0
Fraud Offenses	13	4	2	0
Embezzlement	0	0	0	0
Extortion/Blackmail	0	0	0	0
Bribery	0	0	0	0
Stolen Property Offenses	0	0	0	0
Drug/Narcotic Violations	22	18	17	1
Drug Equipment Violations	19	16	4	0
Gambling Offenses	0	0	0	0
Pornography/Obscene Material	0	0	0	0
Prostitution Offenses	0	0	0	0
Weapons Law Violations	0	0	0	0
Animal Cruelty	0	0	0	0
Total Group "A"	135	58	43	3

	Arrests	
Group "B" Arrests	Adult	Juvenile
Bad Checks	1	0
Curfew/Loitering/Vagrancy Violations	1	4
Disorderly Conduct	1	0
DUI	5	0
Drunkenness	0	0
Family Offenses, Nonviolent	0	0
Liquor Law Violations	1	0
Peeping Tom	0	0
Trespass of Real Property	2	0
All Other Offenses	38	2
Total Group "B"	49	6

WILDER Police Department

Population: 1,748 County: Canyon

Arrests

Juvenile

Offenses

•	Offense Total	40
•	% change from 2017	-45.95%
•	# of cleared offenses	0
•	Percent Cleared	0%
•	Group "A" Crime Rate per 100,000 population	2,288.33
•	Summary based reporting crime rate per 100,000 populated is calculated for other state crime comparisons only.	514.87

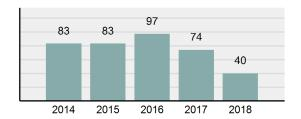
	0.101	1000	l '
Group "A" Offenses	# Reported	# Cleared	Adult
Murder	0	0	
Negligent Manslaughter	0	0	
Rape	0	0	
Sodomy	0	0	
Sexual Assault w/Obj	0	0	
Fondling	0	0	
Aggravated Assault	2	0	
Simple Assault	5	0	
Intimidation	0	0	
Kidnapping	0	0	
Incest	0	0	
Statutory Rape	0	0	
Human Trafficking, Commercial Sex Acts	0	0	
Human Trafficking, Involuntary Servitude	0	0	
Robbery	0	0	
Burglary/Breaking and Entering	2	0	
Larceny/Theft Offenses	4	0	
Motor Vehicle Theft	1	0	
Arson	0	0	
Destruction Of Property	1	0	

Arrest Overview

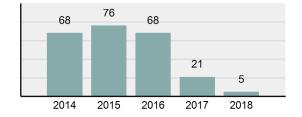
Offense Overview

•	Arrest Total	5
•	% change from 2017	-76.19%
•	Adult Arrest total	5
•	Juvenile Arrest total	0
•	Arrest Rate per 100,000	286.04

<u>Total Offenses - 5 year trend</u>



Total Arrests - 5 year trend



	Arrests	
Group "B" Arrests	Adult	Juvenile
Bad Checks	0	0
Curfew/Loitering/Vagrancy Violations	0	0
Disorderly Conduct	0	0
DUI	4	0
Drunkenness	0	0
Family Offenses, Nonviolent	0	0
Liquor Law Violations	0	0
Peeping Tom	0	0
Trespass of Real Property	0	0
All Other Offenses	1	0
Total Group "B"	5	0

Counterfeiting/Forgery

Fraud Offenses

Embezzlement

Bribery

Extortion/Blackmail

Gambling Offenses

Prostitution Offenses

Animal Cruelty

Total Group "A"

Weapons Law Violations

Stolen Property Offenses

Drug/Narcotic Violations

Drug Equipment Violations

Pornography/Obscene Material

CANYON County Sheriff's Office

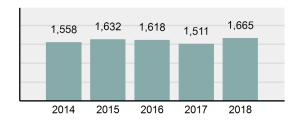
Population: 59,843 County: Canyon

•	Offense Total	1,665
•	% change from 2017	10.19%
•	# of cleared offenses	795
•	Percent Cleared	47.75%
•	Group "A" Crime Rate per 100,000 population	2,782.28
•	Summary based reporting crime rate per 100,000 populated is calculated for other state crime comparisons only.	1,082.83

Offense Overview

•	Arrest Total	815
•	% change from 2017	6.54%
•	Adult Arrest total	737
•	Juvenile Arrest total	78
•	Arrest Rate per 100,000 population	1,361.90

Total Offenses - 5 year trend



870	873	812	765	815	
2014	2015	2016	2017	2018	

	Offer	nses	Arre	ests
Group "A" Offenses	# Reported	# Cleared	Adult	Juvenile
Murder	1	1	0	0
Negligent Manslaughter	0	0	0	0
Rape	15	8	0	0
Sodomy	0	0	0	0
Sexual Assault w/Obj	14	6	1	1
Fondling	45	22	9	5
Aggravated Assault	92	75	40	2
Simple Assault	262	200	109	9
Intimidation	31	17	11	0
Kidnapping	7	7	1	0
Incest	0	0	0	0
Statutory Rape	1	0	0	0
Human Trafficking, Commercial Sex Acts	0	0	0	0
Human Trafficking, Involuntary Servitude	0	0	0	0
Robbery	3	1	1	0
Burglary/Breaking and Entering	179	30	21	2
Larceny/Theft Offenses	262	26	17	2
Motor Vehicle Theft	92	7	0	0
Arson	4	2	2	0
Destruction Of Property	119	25	11	2
Counterfeiting/Forgery	17	4	0	0
Fraud Offenses	128	4	1	0
Embezzlement	4	3	0	0
Extortion/Blackmail	0	0	0	0
Bribery	0	0	0	0
Stolen Property Offenses	16	15	4	0
Drug/Narcotic Violations	216	195	163	20
Drug Equipment Violations	145	140	26	1
Gambling Offenses	0	0	0	0
Pornography/Obscene Material	4	2	0	0
Prostitution Offenses	0	0	0	0
Weapons Law Violations	8	5	0	2
Animal Cruelty	0	0	0	0
Total Group "A"	1,665	795	417	46

	Arrests		
Group "B" Arrests	Adult	Juvenile	
Bad Checks	1	0	
Curfew/Loitering/Vagrancy Violations	0	0	
Disorderly Conduct	25	1	
DUI	160	5	
Drunkenness	1	2	
Family Offenses, Nonviolent	38	0	
Liquor Law Violations	1	0	
Peeping Tom	0	0	
Trespass of Real Property	7	0	
All Other Offenses	87	24	
Total Group "B"	320	32	

Canyon County Total

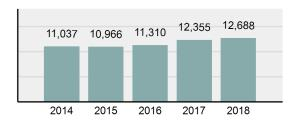
Population: 222,798 County: Canyon

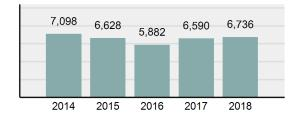
Offense Overview				
•	Offense Total	12,688		
•	% change from 2017	2.7%		
•	# of cleared offenses	6,097		
•	Percent Cleared	48.05%		
•	Group "A" Crime Rate per 100,000 population	5,694.84		
•	Summary based reporting crime rate per 100,000 populated is calculated for other state crime comparisons only.	2,225.33		

Arrest Overview

•	Arrest Total	6,736
•	% change from 2017	2.22%
•	Adult Arrest total	6,059
•	Juvenile Arrest total	677
•	Arrest Rate per 100,000 population	3,023.37

Total Offenses - 5 year trend





	Offer	nses	Arre	ests
Group "A" Offenses	# Reported	# Cleared	Adult	Juvenile
Murder	6	4	1	1
Negligent Manslaughter	2	2	0	0
Rape	94	25	4	0
Sodomy	6	3	0	0
Sexual Assault w/Obj	25	9	3	1
Fondling	201	69	26	8
Aggravated Assault	450	326	210	21
Simple Assault	1,427	968	439	107
Intimidation	139	62	23	4
Kidnapping	26	23	12	2
Incest	0	0	0	0
Statutory Rape	8	4	0	0
Human Trafficking, Commercial Sex Acts	0	0	0	0
Human Trafficking, Involuntary Servitude	0	0	0	0
Robbery	27	13	13	7
Burglary/Breaking and Entering	898	167	138	19
Larceny/Theft Offenses	2,968	684	537	136
Motor Vehicle Theft	495	48	6	3
Arson	20	6	5	0
Destruction Of Property	1,059	196	59	25
Counterfeiting/Forgery	171	26	5	0
Fraud Offenses	835	55	9	1
Embezzlement	15	7	0	0
Extortion/Blackmail	2	0	0	0
Bribery	0	0	0	0
Stolen Property Offenses	88	49	21	2
Drug/Narcotic Violations	1,766	1,598	1203	127
Drug Equipment Violations	1,771	1,623	603	40
Gambling Offenses	0	0	0	0
Pornography/Obscene Material	28	6	2	0
Prostitution Offenses	14	11	6	0
Weapons Law Violations	147	113	32	20
Animal Cruelty	0	0	0	0
Total Group "A"	12,688	6,097	3,357	524

	Arrests		
Group "B" Arrests	Adult	Juvenile	
Bad Checks	2	0	
Curfew/Loitering/Vagrancy Violations	1	17	
Disorderly Conduct	298	14	
DUI	709	14	
Drunkenness	18	7	
Family Offenses, Nonviolent	204	3	
Liquor Law Violations	21	8	
Peeping Tom	0	0	
Trespass of Real Property	58	3	
All Other Offenses	1,391	87	
Total Group "B"	2,702	153	