Agency 2018 Crime Report

MOUNTAIN HOME Police Department

Offense Overview

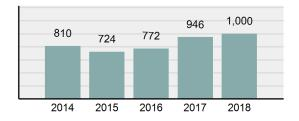
•	Offense Total	1,000
•	% change from 2017	5.71%
•	# of cleared offenses	406
•	Percent Cleared	40.6%
•	Group "A" Crime Rate per 100,000 population	7,032.35
•	Summary based reporting crime rate per 100,000 populated is calculated for other state crime comparisons only.	2,109.70

Arrest Overview

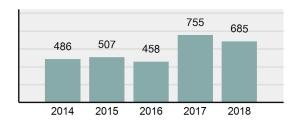
•	Arrest Total	685
•	% change from 2017	-9.27%
•	Adult Arrest total	644
•	Juvenile Arrest total	41

Arrest Rate per 100,000 4,817.16 • population

Total Offenses - 5 year trend



Total Arrests - 5 year trend



				F 1-1,220	
		County:	Elmore		
	Offe		Arrests		
Group "A" Offenses	# Reported	# Cleared	Adult	Juvenile	
Murder	0	0	1	(
Negligent Manslaughter	0	0	0		
Rape	7	2	1		
Sodomy	2	0	0		
Sexual Assault w/Obj	0	0	0		
Fondling	25	2	1		
Aggravated Assault	30	22	20		
Simple Assault	177	104	82		
Intimidation	11	5	0		
Kidnapping	0	0	0		
Incest	0	0	0		
Statutory Rape	4	1	1		
Human Trafficking, Commercial Sex Acts	0	0	0		
Human Trafficking, Involuntary Servitude	0	0	0		
Robbery	0	0	1		
Burglary/Breaking and Entering	47	18	15		
Larceny/Theft Offenses	194	27	20		
Motor Vehicle Theft	21	3	4		
Arson	1	0	0		
Destruction Of Property	173	15	5		
Counterfeiting/Forgery	19	3	1		
Fraud Offenses	49	1	1		
Embezzlement	0	0	0		
Extortion/Blackmail	0	0	0		
Bribery	0	0	0		
Stolen Property Offenses	4	3	1		
Drug/Narcotic Violations	116	100	96		
Drug Equipment Violations	115	98	27		
Gambling Offenses	0	0	0		
Pornography/Obscene Material	0	0	0		
Prostitution Offenses	1	0	0		
Weapons Law Violations	4	2	0		
Animal Cruelty	0	0	0		
Total Group "A"	1,000	406	277	1	

Population:

14,220

	Arrests		
Group "B" Arrests	Adult	Juvenile	
Bad Checks	0	0	
Curfew/Loitering/Vagrancy Violations	1	0	
Disorderly Conduct	4	0	
DUI	63	0	
Drunkenness	0	1	
Family Offenses, Nonviolent	3	0	
Liquor Law Violations	4	0	
Peeping Tom	0	0	
Trespass of Real Property	4	0	
All Other Offenses	288	30	
Total Group "B"	367	31	

Agency 2018 Crime Report

ELMORE County Sheriff's Office

Offense Overview

•	Offense Total	262
•	% change from 2017	-7.75%
•	# of cleared offenses	145
•	Percent Cleared	55.34%
•	Group "A" Crime Rate per 100,000 population	2,047.99
•	Summary based reporting crime rate per 100,000 populated is calculated for other state crime comparisons only.	703.51

Arrest Overview

•	Arrest Total	222
•	% change from 2017	20.65%
•	Adult Arrest total	218

4

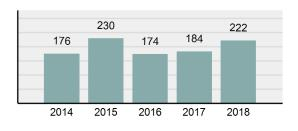
1,735.32

- Juvenile Arrest total •
- Arrest Rate per 100,000 population

Total Offenses - 5 year trend



Total Arrests - 5 year trend



	(County:	Elmore		
	Offe	nses	Arrests		
Group "A" Offenses	# Reported	# Cleared	Adult	Juvenile	
Murder	0	0	2	1	
Negligent Manslaughter	0	0	0	0	
Rape	4	2	1	0	
Sodomy	0	0	0	0	
Sexual Assault w/Obj	0	0	0	0	
Fondling	6	3	2	0	
Aggravated Assault	23	17	15	0	
Simple Assault	59	42	31	1	
Intimidation	5	3	1	0	
Kidnapping	2	1	1	0	
Incest	0	0	0	0	
Statutory Rape	0	0	0	0	
Human Trafficking, Commercial Sex Acts	0	0	0	0	
Human Trafficking, Involuntary Servitude	0	0	0	0	
Robbery	0	0	0	0	
Burglary/Breaking and Entering	19	1	1	0	
Larceny/Theft Offenses	37	3	2	0	
Motor Vehicle Theft	5	2	0	0	
Arson	2	0	0	0	
Destruction Of Property	15	7	4	0	
Counterfeiting/Forgery	1	0	0	0	
Fraud Offenses	7	0	0	0	
Embezzlement	1	0	0	0	
Extortion/Blackmail	0	0	0	0	
Bribery	0	0	0	0	
Stolen Property Offenses	3	1	1	0	
Drug/Narcotic Violations	42	36	41	0	
Drug Equipment Violations	29	25	6	0	
Gambling Offenses	0	0	0	0	
Pornography/Obscene Material	0	0	0	0	
Prostitution Offenses	0	0	0	0	
Weapons Law Violations	2	2	0	0	
Animal Cruelty	0	0	0	0	
Total Group "A"	262	145	108	2	

Population:

12,793

	Arrests		
Group "B" Arrests	Adult	Juvenile	
Bad Checks	0	0	
Curfew/Loitering/Vagrancy Violations	0	0	
Disorderly Conduct	2	0	
DUI	41	0	
Drunkenness	0	0	
Family Offenses, Nonviolent	7	0	
Liquor Law Violations	4	0	
Peeping Tom	0	0	
Trespass of Real Property	3	0	
All Other Offenses	53	2	
Total Group "B"	110	2	

159

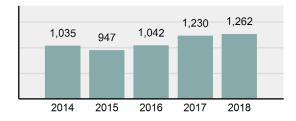
Г

Agency 2018 Crime Report

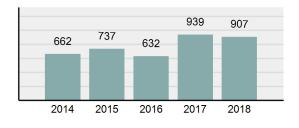
Elmore County Total

Emore County Total			County:			Elmore
Offense Overview			Offe	-	Arre	
		Group "A" Offenses	# Reported		Adult	Juvenile
Offense Total	1,262	Murder	0	0	3	1
% change from 2017	2.6%	Negligent Manslaughter	0	0	0	0
# of cleared offenses	551	Rape	11	4	2	1
Percent Cleared	43.66%	Sodomy	2	0	0	0
Group "A" Crime Rate per	4,671.82	Sexual Assault w/Obj	0	0	0	0
100,000 population		Fondling	31	5	3	0
Summary based reporting	1,443.75	Aggravated Assault	53	39	35	0
crime rate per 100,000	,	Simple Assault	236	146	113	2
 % change from 2017 # of cleared offenses Percent Cleared Group "A" Crime Rate per 100,000 population Summary based reporting 		Intimidation	16	8	1	0
		Kidnapping	2	1	1	0
		Incest	0	0	0	0
Arrest Overview		Statutory Rape	4	1	1	0
	907	Human Trafficking, Commercial Sex Acts	0	0	0	0
• % change from 2017	-3.41%	Human Trafficking, Involuntary Servitude	0	0	0	0
Adult Arrest total	862	Robbery	0	0	1	0
Juvenile Arrest total	45	Burglary/Breaking and Entering	66	19	16	2
Arrest Rate per 100,000	3,357.64	Larceny/Theft Offenses	231	30	22	2
		Motor Vehicle Theft	26	5	4	0
		Arson	3	0	0	0
		Destruction Of Property	188	22	9	1
		Counterfeiting/Forgery	20	3	1	0
		Fraud Offenses	56	1	1	0
		Embezzlement	1	0	0	0
		Extortion/Blackmail	0	0	0	0
		Bribery	0	0	0	0

Total Offenses - 5 year trend



Total Arrests - 5 year trend



Servitude			Ŭ		Ŭ	0
Robbery		0	0		1	0
Burglary/Breaking and Entering	6	6	19		16	2
Larceny/Theft Offenses	23	31	30		22	2
Motor Vehicle Theft	2	26	5		4	0
Arson		3	0		0	0
Destruction Of Property	18	88	22		9	1
Counterfeiting/Forgery	2	20	3		1	0
Fraud Offenses	5	6	1		1	0
Embezzlement		1	0		0	0
Extortion/Blackmail		0	0		0	0
Bribery		0	0		0	0
Stolen Property Offenses		7	4		2	0
Drug/Narcotic Violations	15	8	136		137	3
Drug Equipment Violations	14	4	123		33	0
Gambling Offenses		0	0		0	0
Pornography/Obscene Material		0	0		0	0
Prostitution Offenses		1	0		0	0
Weapons Law Violations		6	4		0	0
Animal Cruelty		0	0		0	0
Total Group "A"	1,26	52	551		385	12
	ſ	Arrests				
Group "B" Arrests			Adult Juvenile			ivenile
Bad Checks		0			0	
Curfew/Loitering/Vagrancy Violations		1			0	
Disorderly Conduct		6			0	
DUI		104			0	

Population:

27,013

0 12 0 0 0 U Drunkenness Family Offenses, Nonviolent Liquor Law Violations Peeping Tom Trespass of Real Property All Other Offenses Total Group "B"