## **ASHTON Police Department**

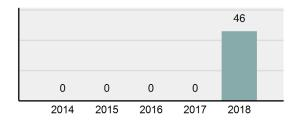
Population: 1,055 County: Fremont

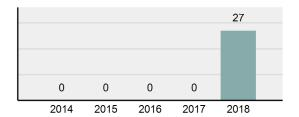
Offense Overview			
•	Offense Total	46	
•	% change from 2017	0	
•	# of cleared offenses	28	
•	Percent Cleared	60.87%	
•	Group "A" Crime Rate per 100,000 population	4,360.19	
•	Summary based reporting crime rate per 100,000 populated is calculated for other state crime comparisons only.	1,232.23	

### **Arrest Overview**

•	Arrest Total	27
•	% change from 2017	0
•	Adult Arrest total	26
•	Juvenile Arrest total	1
•	Arrest Rate per 100,000 population	2,559.24

## Total Offenses - 5 year trend





	Offer	nses	Arre	ests
Group "A" Offenses	# Reported	# Cleared	Adult	Juvenile
Murder	0	0	0	0
Negligent Manslaughter	0	0	0	0
Rape	1	0	0	0
Sodomy	0	0	0	0
Sexual Assault w/Obj	0	0	0	0
Fondling	3	3	2	0
Aggravated Assault	2	2	3	0
Simple Assault	6	3	2	0
Intimidation	0	0	0	0
Kidnapping	0	0	0	0
Incest	0	0	0	0
Statutory Rape	0	0	0	0
Human Trafficking, Commercial Sex Acts	0	0	0	0
Human Trafficking, Involuntary Servitude	0	0	0	0
Robbery	0	0	0	0
Burglary/Breaking and Entering	1	0	0	0
Larceny/Theft Offenses	6	2	1	1
Motor Vehicle Theft	3	3	0	0
Arson	0	0	0	0
Destruction Of Property	3	0	0	0
Counterfeiting/Forgery	0	0	0	0
Fraud Offenses	5	1	0	0
Embezzlement	0	0	0	0
Extortion/Blackmail	0	0	0	0
Bribery	0	0	0	0
Stolen Property Offenses	0	0	0	0
Drug/Narcotic Violations	8	7	6	0
Drug Equipment Violations	8	7	1	0
Gambling Offenses	0	0	0	0
Pornography/Obscene Material	0	0	0	0
Prostitution Offenses	0	0	0	0
Weapons Law Violations	0	0	0	0
Animal Cruelty	0	0	0	0
Total Group "A"	46	28	15	1

	Arrests	
Group "B" Arrests	Adult	Juvenile
Bad Checks	0	0
Curfew/Loitering/Vagrancy Violations	0	0
Disorderly Conduct	0	0
DUI	3	0
Drunkenness	0	0
Family Offenses, Nonviolent	1	0
Liquor Law Violations	1	0
Peeping Tom	0	0
Trespass of Real Property	0	0
All Other Offenses	6	0
Total Group "B"	11	0

## ST. ANTHONY Police Department

Population: 3,546 County: Fremont

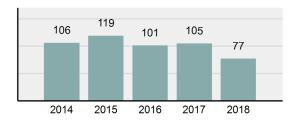
•	Offense Total	77
•	% change from 2017	-26.67%
•	# of cleared offenses	57
•	Percent Cleared	74.03%
•	Group "A" Crime Rate per 100,000 population	2,171.46
•	Summary based reporting crime rate per 100,000 populated is calculated for other state crime comparisons only.	535.82

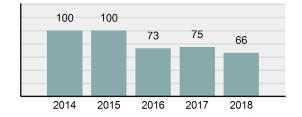
#### **Arrest Overview**

Offense Overview

•	Arrest Total	66
•	% change from 2017	-12%
•	Adult Arrest total	59
•	Juvenile Arrest total	7
•	Arrest Rate per 100,000 population	1,861.25

## Total Offenses - 5 year trend





	Offer	nses	Arre	ests
Group "A" Offenses	# Reported	# Cleared	Adult	Juvenile
Murder	0	0	0	0
Negligent Manslaughter	0	0	0	0
Rape	0	0	0	0
Sodomy	0	0	0	0
Sexual Assault w/Obj	0	0	0	0
Fondling	0	0	0	0
Aggravated Assault	5	5	5	0
Simple Assault	13	13	7	1
Intimidation	0	0	0	0
Kidnapping	0	0	0	0
Incest	0	0	0	0
Statutory Rape	0	0	0	0
Human Trafficking, Commercial Sex Acts	0	0	0	0
Human Trafficking, Involuntary Servitude	0	0	0	0
Robbery	0	0	0	0
Burglary/Breaking and Entering	1	1	1	0
Larceny/Theft Offenses	13	5	1	0
Motor Vehicle Theft	0	0	0	0
Arson	0	0	0	0
Destruction Of Property	4	0	0	0
Counterfeiting/Forgery	0	0	0	0
Fraud Offenses	4	0	0	0
Embezzlement	0	0	0	0
Extortion/Blackmail	0	0	0	0
Bribery	0	0	0	0
Stolen Property Offenses	0	0	0	0
Drug/Narcotic Violations	18	16	15	3
Drug Equipment Violations	18	16	1	0
Gambling Offenses	0	0	0	0
Pornography/Obscene Material	0	0	0	0
Prostitution Offenses	0	0	0	0
Weapons Law Violations	1	1	0	1
Animal Cruelty	0	0	0	0
Total Group "A"	77	57	30	5

	Arrests	
Group "B" Arrests	Adult	Juvenile
Bad Checks	0	0
Curfew/Loitering/Vagrancy Violations	0	0
Disorderly Conduct	0	0
DUI	6	0
Drunkenness	1	0
Family Offenses, Nonviolent	0	0
Liquor Law Violations	3	0
Peeping Tom	0	0
Trespass of Real Property	2	0
All Other Offenses	17	2
Total Group "B"	29	2

## FREMONT County Sheriff's Office

Population: 9,641 County: Fremont

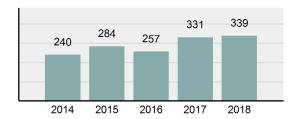
	0 0 101 11011	
•	Offense Total	339
•	% change from 2017	2.42%
•	# of cleared offenses	264
•	Percent Cleared	77.88%
•	Group "A" Crime Rate per 100,000 population	3,516.23
•	Summary based reporting crime rate per 100,000 populated is calculated for other state crime comparisons only.	1,016.49

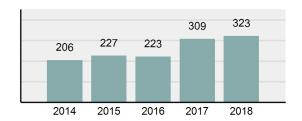
#### **Arrest Overview**

Offense Overview

•	Arrest Total	323
•	% change from 2017	4.53%
•	Adult Arrest total	275
•	Juvenile Arrest total	48
•	Arrest Rate per 100,000 population	3,350.27

## Total Offenses - 5 year trend





	Offer	nses	Arre	ests
Group "A" Offenses	# Reported	# Cleared	Adult	Juvenile
Murder	0	0	0	0
Negligent Manslaughter	0	0	0	0
Rape	4	3	0	1
Sodomy	0	0	0	0
Sexual Assault w/Obj	0	0	0	0
Fondling	3	3	0	2
Aggravated Assault	18	18	8	1
Simple Assault	57	54	27	9
Intimidation	0	0	0	0
Kidnapping	0	0	0	0
Incest	0	0	0	0
Statutory Rape	0	0	0	0
Human Trafficking, Commercial Sex Acts	0	0	0	0
Human Trafficking, Involuntary Servitude	0	0	0	0
Robbery	0	0	0	0
Burglary/Breaking and Entering	11	6	2	7
Larceny/Theft Offenses	59	29	12	5
Motor Vehicle Theft	4	4	4	0
Arson	2	0	0	0
Destruction Of Property	18	8	1	2
Counterfeiting/Forgery	0	0	0	0
Fraud Offenses	20	8	0	0
Embezzlement	0	0	0	0
Extortion/Blackmail	0	0	0	0
Bribery	0	0	0	0
Stolen Property Offenses	2	2	0	0
Drug/Narcotic Violations	68	63	53	3
Drug Equipment Violations	70	63	14	2
Gambling Offenses	0	0	0	0
Pornography/Obscene Material	0	0	0	0
Prostitution Offenses	0	0	0	0
Weapons Law Violations	3	3	1	1
Animal Cruelty	0	0	0	0
Total Group "A"	339	264	122	33

	Arrests	
Group "B" Arrests	Adult	Juvenile
Bad Checks	0	0
Curfew/Loitering/Vagrancy Violations	0	0
Disorderly Conduct	0	0
DUI	38	1
Drunkenness	0	0
Family Offenses, Nonviolent	1	0
Liquor Law Violations	6	1
Peeping Tom	0	0
Trespass of Real Property	8	1
All Other Offenses	100	12
Total Group "B"	153	15

## Fremont County Total

Offense Overview

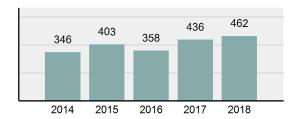
Population: 14,242 County: Fremont

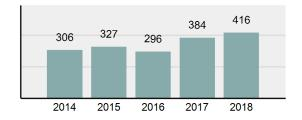
•	Offense Total	462
•	% change from 2017	5.96%
•	# of cleared offenses	349
•	Percent Cleared	75.54%
•	Group "A" Crime Rate per 100,000 population	3,243.93
•	Summary based reporting crime rate per 100,000 populated is calculated for other state crime comparisons only.	912.79

Arrest	

•	Arrest Total	416
•	% change from 2017	8.33%
•	Adult Arrest total	360
•	Juvenile Arrest total	56
•	Arrest Rate per 100,000 population	2,920.94

## Total Offenses - 5 year trend





	Offenses		Arrests	
Group "A" Offenses	# Reported	# Cleared	Adult	Juvenile
Murder	0	0	0	0
Negligent Manslaughter	0	0	0	0
Rape	5	3	0	1
Sodomy	0	0	0	0
Sexual Assault w/Obj	0	0	0	0
Fondling	6	6	2	2
Aggravated Assault	25	25	16	1
Simple Assault	76	70	36	10
Intimidation	0	0	0	0
Kidnapping	0	0	0	0
Incest	0	0	0	0
Statutory Rape	0	0	0	0
Human Trafficking, Commercial Sex Acts	0	0	0	0
Human Trafficking, Involuntary Servitude	0	0	0	0
Robbery	0	0	0	0
Burglary/Breaking and Entering	13	7	3	7
Larceny/Theft Offenses	78	36	14	6
Motor Vehicle Theft	7	7	4	0
Arson	2	0	0	0
Destruction Of Property	25	8	1	2
Counterfeiting/Forgery	0	0	0	0
Fraud Offenses	29	9	0	0
Embezzlement	0	0	0	0
Extortion/Blackmail	0	0	0	0
Bribery	0	0	0	0
Stolen Property Offenses	2	2	0	0
Drug/Narcotic Violations	94	86	74	6
Drug Equipment Violations	96	86	16	2
Gambling Offenses	0	0	0	0
Pornography/Obscene Material	0	0	0	0
Prostitution Offenses	0	0	0	0
Weapons Law Violations	4	4	1	2
Animal Cruelty	0	0	0	0
Total Group "A"	462	349	167	39

	Arrests	
Group "B" Arrests	Adult	Juvenile
Bad Checks	0	0
Curfew/Loitering/Vagrancy Violations	0	0
Disorderly Conduct	0	0
DUI	47	1
Drunkenness	1	0
Family Offenses, Nonviolent	2	0
Liquor Law Violations	10	1
Peeping Tom	0	0
Trespass of Real Property	10	1
All Other Offenses	123	14
Total Group "B"	193	17