COEUR D ALENE Police Department

Offense Overview

•	Offense Total	3,376
•	% change from 2017	-7.61%
•	# of cleared offenses	2,099
•	Percent Cleared	62.17%
•	Group "A" Crime Rate per 100,000 population	6,536.30
•	Summary based reporting crime rate per 100,000 populated is calculated for other state crime comparisons only.	2,271.06
ract	Overview	

Arrest Overview

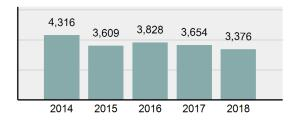
•	Arrest Total	2,947
•	% change from 2017	-2.26%
•	Adult Arrest total	2,497

450

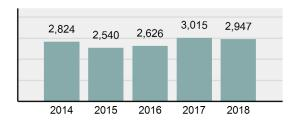
5,705.71

- Juvenile Arrest total
- Arrest Rate per 100,000
 population

Total Offenses - 5 year trend



Total Arrests - 5 year trend



		-		01,000
		County:		Kootenai
	Offer		Arre	
Group "A" Offenses	# Reported	# Cleared	Adult	Juvenile
Murder	0	0	0	(
Negligent Manslaughter	1	0	0	(
Rape	36	19	8	2
Sodomy	14	8	0	1
Sexual Assault w/Obj	9	5	0	1
Fondling	23	10	3	Ę
Aggravated Assault	114	98	59	10
Simple Assault	515	466	260	49
ntimidation	64	53	29	1
Kidnapping	13	11	13	(
ncest	2	0	0	(
Statutory Rape	4	3	2	(
Human Trafficking, Commercial Sex Acts	0	0	0	(
Human Trafficking, Involuntary Servitude	0	0	0	(
Robbery	20	12	7	4
Burglary/Breaking and Entering	145	24	17	-
_arceny/Theft Offenses	778	209	159	20
Motor Vehicle Theft	72	7	4	
Arson	8	3	2	
Destruction Of Property	232	64	19	1:
Counterfeiting/Forgery	44	17	3	(
Fraud Offenses	121	17	3	
Embezzlement	23	8	6	(
Extortion/Blackmail	1	1	0	(
Bribery	0	0	0	(
Stolen Property Offenses	14	11	6	(
Drug/Narcotic Violations	549	516	457	52
Drug Equipment Violations	524	503	148	19
Gambling Offenses	0	0	0	(
Pornography/Obscene Material	11	5	1	2
Prostitution Offenses	1	0	0	
Veapons Law Violations	38	29	8	:
Animal Cruelty	0	0	0	(
Fotal Group "A"	3,376	2,099	1,214	20
Animal Cruelty				0 0

Population:

51,650

	Arrests		
Group "B" Arrests	Adult	Juvenile	
Bad Checks	0	0	
Curfew/Loitering/Vagrancy Violations	0	15	
Disorderly Conduct	83	5	
DUI	355	4	
Drunkenness	0	0	
Family Offenses, Nonviolent	108	2	
Liquor Law Violations	74	21	
Peeping Tom	0	0	
Trespass of Real Property	29	2	
All Other Offenses	634	200	
Total Group "B"	1,283	249	

POST FALLS Police Department

Offense Overview

•	Offense Total	1,823
•	% change from 2017	0%
•	# of cleared offenses	1,201
•	Percent Cleared	65.88%
•	Group "A" Crime Rate per 100,000 population	5,339.15
•	Summary based reporting crime rate per 100,000 populated is calculated for other state crime comparisons only.	1,924.20
rest	Overview	

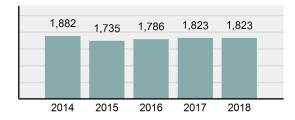
Arr

•	Arrest Total	1,565
•	% change from 2017	10.13%
•	Adult Arrest total	1,381
•	Juvenile Arrest total	184

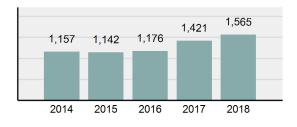
4,583.53

Arrest Rate per 100,000 • population

Total Offenses - 5 year trend



Total Arrests - 5 year trend



	(County:		Kootenai
	Offe	nses	Arre	ests
Group "A" Offenses	# Reported	# Cleared	Adult	Juvenile
Murder	0	0	0	0
Negligent Manslaughter	0	0	0	0
Rape	6	5	1	2
Sodomy	1	1	1	0
Sexual Assault w/Obj	1	1	0	0
Fondling	26	22	12	4
Aggravated Assault	57	50	33	3
Simple Assault	218	205	120	22
Intimidation	25	21	10	8
Kidnapping	2	1	1	0
Incest	0	0	0	0
Statutory Rape	6	5	3	0
Human Trafficking, Commercial Sex Acts	0	0	0	0
Human Trafficking, Involuntary Servitude	0	0	0	0
Robbery	5	2	1	0
Burglary/Breaking and Entering	77	13	11	1
Larceny/Theft Offenses	477	196	179	18
Motor Vehicle Theft	31	9	4	4
Arson	4	1	0	2
Destruction Of Property	128	33	11	2
Counterfeiting/Forgery	32	11	10	0
Fraud Offenses	76	22	14	2
Embezzlement	1	1	0	0
Extortion/Blackmail	1	0	0	0
Bribery	0	0	0	0
Stolen Property Offenses	33	25	15	1
Drug/Narcotic Violations	297	280	252	29
Drug Equipment Violations	305	284	77	4
Gambling Offenses	0	0	0	0
Pornography/Obscene Material	6	5	3	3
Prostitution Offenses	0	0	0	0
Weapons Law Violations	8	8	6	0
Animal Cruelty	0	0	0	0
Total Group "A"	1,823	1,201	764	105

Population:

34,144

	Arrests		
Group "B" Arrests	Adult	Juvenile	
Bad Checks	0	0	
Curfew/Loitering/Vagrancy Violations	3	17	
Disorderly Conduct	26	6	
DUI	157	4	
Drunkenness	0	0	
Family Offenses, Nonviolent	13	0	
Liquor Law Violations	36	4	
Peeping Tom	0	0	
Trespass of Real Property	26	1	
All Other Offenses	356	47	
Total Group "B"	617	79	

RATHDRUM Police Department

Offense Overview

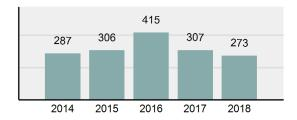
•	Offense Total	273
•	% change from 2017	-11.07%
•	# of cleared offenses	175
•	Percent Cleared	64.1%
•	Group "A" Crime Rate per 100,000 population	3,208.74
•	Summary based reporting crime rate per 100,000 populated is calculated for other state crime comparisons only.	1,245.89
	• · · · · · · · · · · · · · · · · · · ·	

Arrest Overview

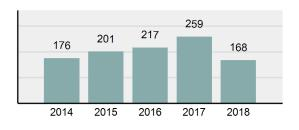
•	Arrest Total	168
•	% change from 2017	-35.14%
•	Adult Arrest total	138
•	Juvenile Arrest total	30
•	Arrest Rate per 100.000	1,974.61

Arrest Rate per 100,000 • population

Total Offenses - 5 year trend



Total Arrests - 5 year trend



	County: Kostopai			Kootenai
	County:			
	Offenses		Arrests	
Group "A" Offenses	# Reported	# Cleared	Adult	Juvenile
Murder	0	0	0	0
Negligent Manslaughter	0	0	0	0
Rape	0	0	0	0
Sodomy	0	0	0	0
Sexual Assault w/Obj	0	0	0	0
Fondling	2	1	1	1
Aggravated Assault	4	3	3	0
Simple Assault	31	29	23	3
Intimidation	5	5	2	0
Kidnapping	0	0	0	0
Incest	0	0	0	0
Statutory Rape	0	0	0	0
Human Trafficking, Commercial Sex Acts	0	0	0	0
Human Trafficking, Involuntary Servitude	0	0	0	0
Robbery	2	1	0	0
Burglary/Breaking and Entering	27	10	6	5
Larceny/Theft Offenses	59	19	13	5
Motor Vehicle Theft	14	2	0	0
Arson	0	0	0	0
Destruction Of Property	23	8	2	1
Counterfeiting/Forgery	1	0	1	0
Fraud Offenses	2	1	0	0
Embezzlement	0	0	1	0
Extortion/Blackmail	0	0	0	0
Bribery	0	0	0	0
Stolen Property Offenses	2	1	0	0
Drug/Narcotic Violations	47	45	44	9
Drug Equipment Violations	48	46	9	0
Gambling Offenses	0	0	0	0
Pornography/Obscene Material	1	1	0	0
Prostitution Offenses	0	0	0	0
Weapons Law Violations	5	3	1	0
Animal Cruelty	0	0	0	0
Total Group "A"	273	175	106	24

Population:

8,508

	Arrests		
Group "B" Arrests	Adult	Juvenile	
Bad Checks	0	0	
Curfew/Loitering/Vagrancy Violations	0	0	
Disorderly Conduct	0	0	
DUI	3	0	
Drunkenness	0	0	
Family Offenses, Nonviolent	2	0	
Liquor Law Violations	1	1	
Peeping Tom	0	0	
Trespass of Real Property	0	0	
All Other Offenses	26	5	
Total Group "B"	32	6	

Г

SPIRIT LAKE Police Department

Offense Overview

•	Offense Total	115			
•	% change from 2017	32.18%			
•	# of cleared offenses	37			
•	Percent Cleared	32.17%			
•	Group "A" Crime Rate per 100,000 population	4,836.00			
•	Summary based reporting crime rate per 100,000 populated is calculated for other state crime comparisons only.	1,892.35			
Arrest Overview					

• Arrest Total -1.82% % change from 2017 • Adult Arrest total •

54

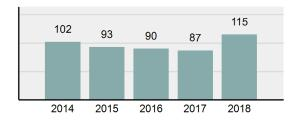
39

15

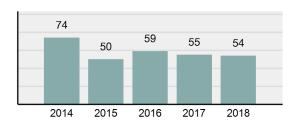
2,270.82

- Juvenile Arrest total •
- Arrest Rate per 100,000 ٠ population

Total Offenses - 5 year trend



Total Arrests - 5 year trend



	(County:	Kootenai		
	Offe	nses	Arrests		
Group "A" Offenses	# Reported	# Cleared	Adult	Juvenile	
Murder	0	0	0	C	
Negligent Manslaughter	0	0	0	C	
Rape	0	0	0	C	
Sodomy	0	0	0	C	
Sexual Assault w/Obj	0	0	0	C	
Fondling	0	0	0	1	
Aggravated Assault	5	4	3	C	
Simple Assault	26	14	4	Э	
Intimidation	0	0	0	C	
Kidnapping	0	0	0	C	
Incest	0	0	0	(
Statutory Rape	0	0	0	(
Human Trafficking, Commercial Sex Acts	0	0	0	C	
Human Trafficking, Involuntary Servitude	0	0	0	(
Robbery	0	0	0	(
Burglary/Breaking and Entering	16	1	0	(
Larceny/Theft Offenses	21	2	1	(
Motor Vehicle Theft	2	0	0	(
Arson	1	1	0	(
Destruction Of Property	26	1	0		
Counterfeiting/Forgery	1	0	0	(
Fraud Offenses	1	0	0	(
Embezzlement	0	0	0	(
Extortion/Blackmail	0	0	0	(
Bribery	0	0	0	(
Stolen Property Offenses	0	0	0	(
Drug/Narcotic Violations	8	7	4	6	
Drug Equipment Violations	6	5	1	(
Gambling Offenses	0	0	0	(
Pornography/Obscene Material	1	1	0	(
Prostitution Offenses	0	0	0	(
Weapons Law Violations	1	1	0	1	
Animal Cruelty	0	0	0	(
Total Group "A"	115	37	13	12	

Population:

2,378

	Arrests			
Group "B" Arrests	Adult	Juvenile		
Bad Checks	0	0		
Curfew/Loitering/Vagrancy Violations	0	0		
Disorderly Conduct	1	0		
DUI	4	0		
Drunkenness	0	0		
Family Offenses, Nonviolent	2	0		
Liquor Law Violations	0	0		
Peeping Tom	0	0		
Trespass of Real Property	0	0		
All Other Offenses	19	3		
Total Group "B"	26	3		

Г

189

210

5,249.19

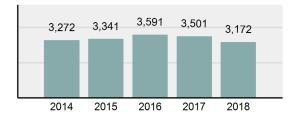
KOOTENAI County Sheriff's Office

Offense Overview

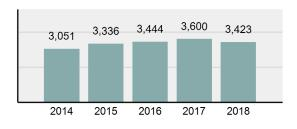
•	Offense Total	3,172				
•	% change from 2017	-9.4%				
•	# of cleared offenses	2,004				
•	Percent Cleared	63.18%				
•	Group "A" Crime Rate per 100,000 population	4,864.28				
•	Summary based reporting crime rate per 100,000 populated is calculated for other state crime comparisons only.	1,558.04				
Arrest Overview						
•	Arrest Total	3,423				

- -4.92% • % change from 2017
- 3,213 Adult Arrest total •
- Juvenile Arrest total •
- Arrest Rate per 100,000 ٠ population

Total Offenses - 5 year trend



Total Arrests - 5 year trend



	(County:	Kootenai		
	Offer	nses	Arrests		
Group "A" Offenses	# Reported	# Cleared	Adult	Juvenile	
Murder	3	2	1	C	
Negligent Manslaughter	0	0	0	C	
Rape	17	8	3	C	
Sodomy	0	0	0	(
Sexual Assault w/Obj	2	2	0	(
Fondling	51	23	3	2	
Aggravated Assault	86	63	30	2	
Simple Assault	462	387	132	ę	
Intimidation	22	13	5	(
Kidnapping	3	2	2	(
Incest	0	0	0	(
Statutory Rape	1	1	0	(
Human Trafficking, Commercial Sex Acts	0	0	0	(
Human Trafficking, Involuntary Servitude	0	0	0		
Robbery	2	1	0	(
Burglary/Breaking and Entering	165	44	48	9	
Larceny/Theft Offenses	676	265	148	1	
Motor Vehicle Theft	59	18	1		
Arson	8	3	2	:	
Destruction Of Property	333	133	27	1:	
Counterfeiting/Forgery	36	10	2		
Fraud Offenses	49	16	2		
Embezzlement	1	1	0		
Extortion/Blackmail	0	0	0		
Bribery	0	0	0	(
Stolen Property Offenses	21	20	17		
Drug/Narcotic Violations	545	458	350	2	
Drug Equipment Violations	600	515	99		
Gambling Offenses	0	0	0	(
Pornography/Obscene Material	8	2	0		
Prostitution Offenses	1	0	0		
Weapons Law Violations	21	17	0		
Animal Cruelty	0	0	0	(
Total Group "A"	3,172	2,004	872	70	

Population:

65,210

	Arrests			
Group "B" Arrests	Adult	Juvenile		
Bad Checks	0	0		
Curfew/Loitering/Vagrancy Violations	0	1		
Disorderly Conduct	61	6		
DUI	341	7		
Drunkenness	0	1		
Family Offenses, Nonviolent	54	0		
Liquor Law Violations	20	5		
Peeping Tom	0	0		
Trespass of Real Property	31	2		
All Other Offenses	1,834	112		
Total Group "B"	2,341	134		

Г

Kootenai County Total

Roolenal County Total			(County:		Kootenai	
Offense Overview				Offenses		Arrests	
	Offense Total	8,759	Group "A" Offenses	# Reported	# Cleared	Adult	Juvenile
•			Murder	3	2	1	0
•	% change from 2017	-6.54%	Negligent Manslaughter	1	0	0	0
•	# of cleared offenses	5,516	Rape	59	32	12	4
•	Percent Cleared	62.98%	Sodomy	15	9	1	1
•	Group "A" Crime Rate per	5,410.46	Sexual Assault w/Obj	12	8	0	1
	100,000 population		Fondling	102	56	19	13
•	Summary based reporting	1,851.26	Aggravated Assault	266	218	128	15
	crime rate per 100,000		Simple Assault	1,252	1,101	539	86
	populated is calculated for other state crime		Intimidation	116	92	46	9
	comparisons only.		Kidnapping	18	14	16	0
			Incest	2	0	0	0
Arrest Overview Arrest Total 8,157		Statutory Rape	11	9	5	0	
		8,157	Human Trafficking, Commercial Sex Acts	0	0	0	0
•	% change from 2017	-2.31%	Human Trafficking, Involuntary Servitude	0	0	0	0
•	Adult Arrest total	7,268	Robbery	29	16	8	4
•	Juvenile Arrest total	889	Burglary/Breaking and Entering	430	92	82	22
•	Arrest Rate per 100,000	5,038.61	Larceny/Theft Offenses	2,011	691	500	64
	population		Motor Vehicle Theft	178	36	9	5
			Arson	21	8	4	6
			Destruction Of Property	742	239	59	29
			Counterfeiting/Forgery	114	38	16	0
			Fraud Offenses	249	56	19	3
			Embezzlement	25	10	7	0

Extortion/Blackmail

Gambling Offenses

Prostitution Offenses

Stolen Property Offenses

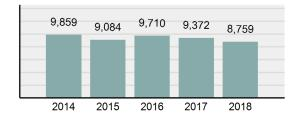
Drug/Narcotic Violations

Drug Equipment Violations

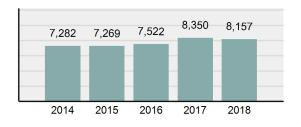
Pornography/Obscene Material

Bribery

Total Offenses - 5 year trend



Total Arrests - 5 year trend



Weapons Law Violations	7	73	58		15		6	
Animal Cruelty		0	0		0		0	
Total Group "A"	8,75	59	5,516		2,969		418	
	ſ	Arrests						
Group "B" Arrests	Ī		Adult		Ju	ivenile	nile	
Bad Checks				0		0		
Curfew/Loitering/Vagrancy Violations			3			33		
Disorderly Conduct		171				17		
DUI			860				15	
Drunkenness			0			1		
Family Offenses, Nonviolent		179		2		2		
Liquor Law Violations		131		3		31		
Peeping Tom			0			0		
Trespass of Real Property		86				5		
All Other Offenses			2,	869			367	

1,446

1,483

1,306

1,353

Population:

161,890

4,299

Total Group "B"