CHUBBUCK Police Department

Offense Overview

•	Offense Total	1,770
•	% change from 2017	102.05%
•	# of cleared offenses	781
•	Percent Cleared	44.12%
•	Group "A" Crime Rate per 100,000 population	11,801.57
•	Summary based reporting crime rate per 100,000 populated is calculated for other state crime comparisons only.	4,927.32

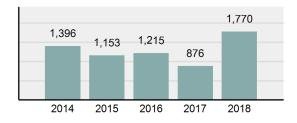
Arrest Overview

•	Arrest Total	809
•	% change from 2017	142.22%
•	Adult Arrest total	711
•	Juvenile Arrest total	98

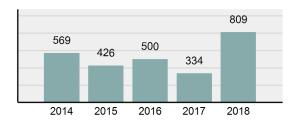
5,394.05

Arrest Rate per 100,000
population

Total Offenses - 5 year trend



Total Arrests - 5 year trend



		County:		Bannock
		-	A	
0	Offenses		Arrests	
Group "A" Offenses	# Reported	# Cleared	Adult	Juvenile
Murder	0	0	0	C
Negligent Manslaughter	0	0	0	C
Rape	5	4	0	C
Sodomy	1	1	1	C
Sexual Assault w/Obj	2	1	0	C
Fondling	11	5	0	1
Aggravated Assault	45	33	14	1
Simple Assault	232	135	45	2
Intimidation	48	9	4	(
Kidnapping	3	2	2	(
Incest	0	0	1	C
Statutory Rape	2	2	1	C
Human Trafficking, Commercial Sex Acts	0	0	0	(
Human Trafficking, Involuntary Servitude	0	0	0	(
Robbery	2	1	0	(
Burglary/Breaking and Entering	70	11	3	3
Larceny/Theft Offenses	592	220	172	45
Motor Vehicle Theft	25	6	1	(
Arson	0	0	0	(
Destruction Of Property	103	30	11	1(
Counterfeiting/Forgery	41	5	5	(
Fraud Offenses	196	47	22	(
Embezzlement	16	3	0	(
Extortion/Blackmail	5	0	0	(
Bribery	0	0	0	(
Stolen Property Offenses	3	3	2	(
Drug/Narcotic Violations	164	135	88	
Drug Equipment Violations	146	116	23	Ę
Gambling Offenses	0	0	0	(
Pornography/Obscene Material	11	8	3	(
Prostitution Offenses	0	0	0	(
Weapons Law Violations	47	4	2	2
Animal Cruelty	،ب 0	0	0	(
	0	0	l v	

Population:

14,998

	Arrests		
Group "B" Arrests	Adult	Juvenile	
Bad Checks	0	0	
Curfew/Loitering/Vagrancy Violations	0	3	
Disorderly Conduct	17	0	
DUI	54	5	
Drunkenness	35	0	
Family Offenses, Nonviolent	6	0	
Liquor Law Violations	9	3	
Peeping Tom	0	0	
Trespass of Real Property	11	3	
All Other Offenses	179	13	
Total Group "B"	311	27	

POCATELLO Police Department

Offense Overview

٠

Offense Total

nt		Population: County:
		Offenses
4,535	Group "A" Offenses	# Reported # Cleared Ad
,	Murder	1 1
5.51%	Negligent Manslaughter	0 0
1,996	Rape	14 7
14 01%	Sodomy	5 1

•	% change from 2017	5.51%
•	# of cleared offenses	1,996
•	Percent Cleared	44.01%
•	Group "A" Crime Rate per 100,000 population	8,198.20
•	Summary based reporting crime rate per 100,000 populated is calculated for other state crime comparisons only.	3,253.97
Arrest	Overview	
•	Arrest Total	2,924
•	% change from 2017	4.39%

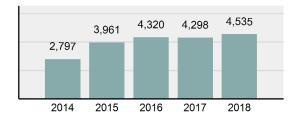
•	% change from 2017	4.3970
•	Adult Arrest total	2,364

560

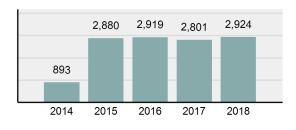
5,285.90

- Juvenile Arrest total
- Arrest Rate per 100,000 population

Total Offenses - 5 year trend



Total Arrests - 5 year trend



	Offei	nses	Arre	ests
Group "A" Offenses	# Reported	# Cleared	Adult	Juvenile
Murder	1	1	1	0
Negligent Manslaughter	0	0	0	0
Rape	14	7	4	0
Sodomy	5	1	0	0
Sexual Assault w/Obj	3	1	1	0
Fondling	29	11	3	4
Aggravated Assault	175	106	73	7
Simple Assault	782	456	272	62
Intimidation	43	32	19	4
Kidnapping	6	4	2	0
Incest	0	0	0	0
Statutory Rape	4	4	3	0
Human Trafficking, Commercial Sex Acts	0	0	0	0
Human Trafficking, Involuntary Servitude	0	0	0	0
Robbery	13	4	4	1
Burglary/Breaking and Entering	342	69	46	10
Larceny/Theft Offenses	1,118	291	225	45
Motor Vehicle Theft	132	22	11	2
Arson	5	1	0	1
Destruction Of Property	317	113	62	29
Counterfeiting/Forgery	91	23	23	0
Fraud Offenses	390	60	29	1
Embezzlement	22	8	6	0
Extortion/Blackmail	2	0	0	0
Bribery	0	0	0	0
Stolen Property Offenses	3	3	11	1
Drug/Narcotic Violations	530	402	309	53
Drug Equipment Violations	429	336	50	19
Gambling Offenses	0	0	0	0
Pornography/Obscene Material	18	5	2	1
Prostitution Offenses	0	0	0	0
Weapons Law Violations	61	36	15	12
Animal Cruelty	0	0	0	0
Total Group "A"	4,535	1,996	1,171	252
	Г		Arrests	

	Arrests		
Group "B" Arrests	Adult	Juvenile	
Bad Checks	2	0	
Curfew/Loitering/Vagrancy Violations	0	16	
Disorderly Conduct	74	41	
DUI	200	3	
Drunkenness	73	1	
Family Offenses, Nonviolent	26	0	
Liquor Law Violations	24	16	
Peeping Tom	1	0	
Trespass of Real Property	61	6	
All Other Offenses	732	225	
Total Group "B"	1,193	308	

55,317

Bannock

BANNOCK County Sheriff's Office

Offense Overview

•	Offense Total	174
•	% change from 2017	48.72%
•	# of cleared offenses	119
•	Percent Cleared	68.39%
•	Group "A" Crime Rate per 100,000 population	1,086.01
•	Summary based reporting crime rate per 100,000 populated is calculated for other state crime comparisons only.	318.31
roct	Overview	

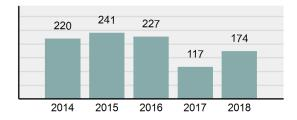
Arrest Overview

•	Arrest Total	229
•	% change from 2017	19.9%
•	Adult Arrest total	198
•	Juvenile Arrest total	31

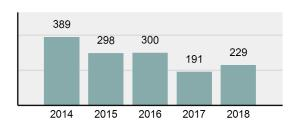
1,429.28

Arrest Rate per 100,000 • population

Total Offenses - 5 year trend



Total Arrests - 5 year trend



	County: Bannock			Bannock	
		-	٨٣٣		
Crown "A" Offensee	# Reported	Offenses		Arrests Adult Juvenile	
Group "A" Offenses		# Cleared			
Murder	0	0	0	0	
Negligent Manslaughter	0	0	0	0	
Rape	1	0	0	0	
Sodomy	0	0	0	C	
Sexual Assault w/Obj	0	0	0	C	
Fondling	1	0	0	C	
Aggravated Assault	2	0	0	C	
Simple Assault	54	53	25	2	
Intimidation	2	2	1	C	
Kidnapping	0	0	0	C	
Incest	0	0	0	C	
Statutory Rape	0	0	0	C	
Human Trafficking, Commercial Sex Acts	0	0	0	C	
Human Trafficking, Involuntary Servitude	0	0	0	(
Robbery	0	0	0	C	
Burglary/Breaking and Entering	9	1	1	C	
Larceny/Theft Offenses	30	9	5	2	
Motor Vehicle Theft	9	0	0	C	
Arson	0	0	0	(
Destruction Of Property	15	7	2	3	
Counterfeiting/Forgery	0	0	0	(
Fraud Offenses	1	1	1	C	
Embezzlement	0	0	0	C	
Extortion/Blackmail	0	0	0	C	
Bribery	0	0	0	(
Stolen Property Offenses	1	1	1	(
Drug/Narcotic Violations	24	22	14	Э	
Drug Equipment Violations	23	21	4	(
Gambling Offenses	0	0	0	C	
Pornography/Obscene Material	0	0	0	C	
Prostitution Offenses	0	0	0	(
Weapons Law Violations	2	2	0	C	
Animal Cruelty	0	0	0	C	
Total Group "A"	174	119	54	10	

Population:

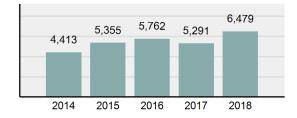
16,022

	Arrests		
Group "B" Arrests	Adult	Juvenile	
Bad Checks	0	0	
Curfew/Loitering/Vagrancy Violations	0	0	
Disorderly Conduct	13	2	
DUI	48	0	
Drunkenness	3	0	
Family Offenses, Nonviolent	2	0	
Liquor Law Violations	7	0	
Peeping Tom	0	0	
Trespass of Real Property	10	1	
All Other Offenses	61	18	
Total Group "B"	144	21	

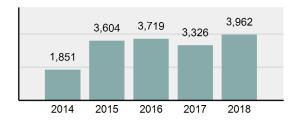
Bannock County Total

Bannock County Total						Devesel
				County:		Bannock
Offense Overview			Offe		Arre	
Offense Total	6,479	· · · · · · · · · · · · · · · · · · ·	# Reported	# Cleared	Adult	Juvenile
% change from 2017	22.45%	Murder	1	1	1	0
-		Negligent Manslaughter	0	0	0	0
# of cleared offenses	2,896	Rape	20	11	4	0
Percent Cleared	44.7%	Sodomy	6	2	1	0
Group "A" Crime Rate per	7,504.31	Sexual Assault w/Obj	5	2	1	0
100,000 population		Fondling	41	16	3	5
Summary based reporting	2,999.87	Aggravated Assault	222	139	87	8
crime rate per 100,000	,	Simple Assault	1,068	644	342	66
populated is calculated for		Intimidation	93	43	24	4
other state crime comparisons only.		Kidnapping	9	6	4	0
		Incest	0	0	1	0
Arrest Overview		Statutory Rape	6	6	4	0
Allest Overview		Human Trafficking, Commercial	0	0	0	0
Arrest Total	3,962	Sex Acts				
% change from 2017	19.12%	Human Trafficking, Involuntary Servitude	0	0	0	0
Adult Arrest total	3,273	Robbery	15	5	4	1
Juvenile Arrest total	689	Burglary/Breaking and Entering	421	81	50	13
Arrest Rate per 100,000	4,588.99	Larceny/Theft Offenses	1,740	520	402	92
population		Motor Vehicle Theft	166	28	12	2
		Arson	5	1	0	1
		Destruction Of Property	435	150	75	42
		Counterfeiting/Forgery	132	28	28	0
		Fraud Offenses	587	108	52	1
		Embezzlement	38	11	6	0
		Extortion/Blackmail	7	0	0	0

Total Offenses - 5 year trend



Total Arrests - 5 year trend



Sodomy	6	2	1	0
Sexual Assault w/Obj	5	2	1	0
Fondling	41	16	3	5
Aggravated Assault	222	139	87	8
Simple Assault	1,068	644	342	66
Intimidation	93	43	24	4
Kidnapping	9	6	4	0
Incest	0	0	1	0
Statutory Rape	6	6	4	0
Human Trafficking, Commercial Sex Acts	0	0	0	0
Human Trafficking, Involuntary Servitude	0	0	0	0
Robbery	15	5	4	1
Burglary/Breaking and Entering	421	81	50	13
Larceny/Theft Offenses	1,740	520	402	92
Motor Vehicle Theft	166	28	12	2
Arson	5	1	0	1
Destruction Of Property	435	150	75	42
Counterfeiting/Forgery	132	28	28	0
Fraud Offenses	587	108	52	1
Embezzlement	38	11	6	0
Extortion/Blackmail	7	0	0	0
Bribery	0	0	0	0
Stolen Property Offenses	7	7	14	1
Drug/Narcotic Violations	718	559	411	58
Drug Equipment Violations	598	473	77	24
Gambling Offenses	0	0	0	0
Pornography/Obscene Material	29	13	5	1
Prostitution Offenses	0	0	0	0
Weapons Law Violations	110	42	17	14
Animal Cruelty	0	0	0	0
Total Group "A"	6,479	2,896	1,625	333
	Г	Arrests		
		Allesis		

Group "B" Arrests	Adult	Juvenile
Bad Checks	2	0
Curfew/Loitering/Vagrancy Violations	0	19
Disorderly Conduct	104	43
DUI	302	8
Drunkenness	111	1
Family Offenses, Nonviolent	34	0
Liquor Law Violations	40	19
Peeping Tom	1	0
Trespass of Real Property	82	10
All Other Offenses	972	256
Total Group "B"	1,648	356

86,337

Population: