Agency 2018 Crime Report

SHOSHONE Police Department

Offense Overview

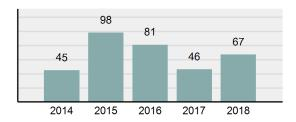
| • | Offense Total | 67 |
|---|--|----------|
| • | % change from 2017 | 45.65% |
| • | # of cleared offenses | 48 |
| • | Percent Cleared | 71.64% |
| • | Group "A" Crime Rate per 100,000 population | 4,451.83 |
| • | Summary based reporting crime rate per 100,000 populated is calculated for other state crime comparisons only. | 930.23 |

Arrest Overview

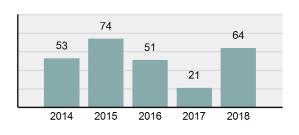
| • | Arrest Total | 64 |
|---|-----------------------|---------|
| • | % change from 2017 | 204.76% |
| • | Adult Arrest total | 62 |
| • | Juvenile Arrest total | 2 |

Arrest Rate per 100,000 4,252.49 • population

Total Offenses - 5 year trend



Total Arrests - 5 year trend



| | County: | | Lincoln | |
|---|------------|-----------|---------|----------|
| | Offenses | | Arrests | |
| Group "A" Offenses | # Reported | # Cleared | Adult | Juvenile |
| Murder | 0 | 0 | 0 | 0 |
| Negligent Manslaughter | 0 | 0 | 0 | 0 |
| Rape | 0 | 0 | 0 | 0 |
| Sodomy | 2 | 0 | 0 | 0 |
| Sexual Assault w/Obj | 1 | 0 | 0 | 0 |
| Fondling | 1 | 0 | 0 | 0 |
| Aggravated Assault | 9 | 7 | 4 | 0 |
| Simple Assault | 6 | 4 | 5 | 0 |
| Intimidation | 2 | 0 | 0 | 0 |
| Kidnapping | 2 | 0 | 0 | 0 |
| Incest | 0 | 0 | 0 | 0 |
| Statutory Rape | 0 | 0 | 0 | 0 |
| Human Trafficking, Commercial Sex Acts | 0 | 0 | 0 | 0 |
| Human Trafficking, Involuntary Servitude | 0 | 0 | 0 | 0 |
| Robbery | 1 | 1 | 0 | 0 |
| Burglary/Breaking and Entering | 1 | 0 | 0 | 0 |
| Larceny/Theft Offenses | 1 | 1 | 0 | 1 |
| Motor Vehicle Theft | 1 | 1 | 1 | 0 |
| Arson | 1 | 0 | 0 | 0 |
| Destruction Of Property | 2 | 0 | 0 | 0 |
| Counterfeiting/Forgery | 1 | 0 | 0 | 0 |
| Fraud Offenses | 1 | 0 | 0 | 0 |
| Embezzlement | 0 | 0 | 0 | 0 |
| Extortion/Blackmail | 0 | 0 | 0 | 0 |
| Bribery | 0 | 0 | 0 | 0 |
| Stolen Property Offenses | 1 | 1 | 1 | 0 |
| Drug/Narcotic Violations | 17 | 16 | 18 | 1 |
| Drug Equipment Violations | 17 | 17 | 1 | 0 |
| Gambling Offenses | 0 | 0 | 0 | 0 |
| Pornography/Obscene Material | 0 | 0 | 0 | 0 |
| Prostitution Offenses | 0 | 0 | 0 | 0 |
| Weapons Law Violations | 0 | 0 | 0 | 0 |
| Animal Cruelty | 0 | 0 | 0 | 0 |
| Total Group "A" | 67 | 48 | 30 | 2 |

Population:

1,505

| | Arrests | | |
|--------------------------------------|---------|----------|--|
| Group "B" Arrests | Adult | Juvenile | |
| Bad Checks | 0 | 0 | |
| Curfew/Loitering/Vagrancy Violations | 1 | 0 | |
| Disorderly Conduct | 1 | 0 | |
| DUI | 20 | 0 | |
| Drunkenness | 0 | 0 | |
| Family Offenses, Nonviolent | 0 | 0 | |
| Liquor Law Violations | 1 | 0 | |
| Peeping Tom | 0 | 0 | |
| Trespass of Real Property | 0 | 0 | |
| All Other Offenses | 9 | 0 | |
| Total Group "B" | 32 | 0 | |

Г

199

Agency 2018 Crime Report

0

51

3

1,393.55

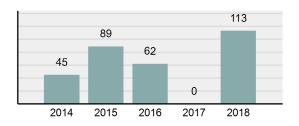
LINCOLN County Sheriff's Office

Offense Overview

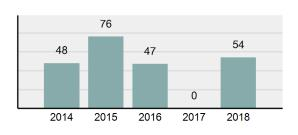
| • | Offense Total | 113 | | |
|-----------------|--|----------|--|--|
| • | % change from 2017 | 0 | | |
| • | # of cleared offenses | 44 | | |
| • | Percent Cleared | 38.94% | | |
| • | Group "A" Crime Rate per 100,000 population | 2,916.13 | | |
| • | Summary based reporting crime rate per 100,000 populated is calculated for other state crime comparisons only. | 1,032.26 | | |
| Arrest Overview | | | | |
| • | Arrest Total | 54 | | |

- % change from 2017
- Adult Arrest total •
- Juvenile Arrest total •
- Arrest Rate per 100,000 ٠ population

Total Offenses - 5 year trend



Total Arrests - 5 year trend



| | (| County: | | Lincoln |
|---|------------|-----------|---------|----------|
| | Offenses | | Arrests | |
| Group "A" Offenses | # Reported | # Cleared | Adult | Juvenile |
| Murder | . 0 | 0 | 0 | (|
| Negligent Manslaughter | 0 | 0 | 0 | C |
| Rape | 1 | 0 | 0 | C |
| Sodomy | 1 | 0 | 0 | C |
| Sexual Assault w/Obj | 0 | 0 | 0 | (|
| Fondling | 0 | 0 | 0 | (|
| Aggravated Assault | 21 | 12 | 8 | (|
| Simple Assault | 25 | 9 | 7 | 1 |
| Intimidation | 6 | 2 | 1 | 1 |
| Kidnapping | 0 | 0 | 0 | (|
| Incest | 0 | 0 | 0 | (|
| Statutory Rape | 0 | 0 | 0 | (|
| Human Trafficking, Commercial Sex Acts | 0 | 0 | 0 | (|
| Human Trafficking, Involuntary Servitude | 0 | 0 | 0 | (|
| Robbery | 0 | 0 | 0 | (|
| Burglary/Breaking and Entering | 5 | 0 | 0 | (|
| Larceny/Theft Offenses | 8 | 0 | 0 | (|
| Motor Vehicle Theft | 3 | 1 | 1 | (|
| Arson | 2 | 1 | 1 | (|
| Destruction Of Property | 11 | 1 | 0 | |
| Counterfeiting/Forgery | 0 | 0 | 0 | (|
| Fraud Offenses | 3 | 0 | 0 | (|
| Embezzlement | 2 | 0 | 0 | (|
| Extortion/Blackmail | 0 | 0 | 0 | (|
| Bribery | 0 | 0 | 0 | (|
| Stolen Property Offenses | 1 | 0 | 0 | (|
| Drug/Narcotic Violations | 13 | 11 | 8 | (|
| Drug Equipment Violations | 7 | 6 | 0 | (|
| Gambling Offenses | 0 | 0 | 0 | (|
| Pornography/Obscene Material | 1 | 0 | 0 | (|
| Prostitution Offenses | 0 | 0 | 0 | (|
| Weapons Law Violations | 3 | 1 | 0 | (|
| Animal Cruelty | 0 | 0 | 0 | (|
| Total Group "A" | 113 | 44 | 26 | : |

Population:

3,875

| | Arrests | | |
|--------------------------------------|---------|----------|--|
| Group "B" Arrests | Adult | Juvenile | |
| Bad Checks | 0 | 0 | |
| Curfew/Loitering/Vagrancy Violations | 0 | 0 | |
| Disorderly Conduct | 1 | 0 | |
| DUI | 16 | 0 | |
| Drunkenness | 0 | 0 | |
| Family Offenses, Nonviolent | 0 | 0 | |
| Liquor Law Violations | 0 | 0 | |
| Peeping Tom | 0 | 0 | |
| Trespass of Real Property | 5 | 0 | |
| All Other Offenses | 3 | 0 | |
| Total Group "B" | 25 | 0 | |

Agency 2018 Crime Report

Lincoln County Total

| Lincoln County Total | | | Fopulation. | | | 5,500 |
|---|----------|--|-------------|---------|---------|----------|
| | | | | County: | | Lincoln |
| Offense Overview | | | Offenses | | Arrests | |
| Offense Total | 180 | Group "A" Offenses | # Reported | | Adult | Juvenile |
| % change from 2017 | 291.3% | Murder | 0 | 0 | 0 | 0 |
| - | 92 | Negligent Manslaughter | 0 | 0 | 0 | 0 |
| # of cleared offenses | - | Rape | 1 | 0 | 0 | 0 |
| Percent Cleared | 51.11% | Sodomy | 3 | 0 | 0 | 0 |
| Group "A" Crime Rate per | 3,345.72 | Sexual Assault w/Obj Fondling | 1 | 0 0 | 0 | 0 |
| 100,000 population | | Aggravated Assault | 30 | 0 19 | 12 | 0 |
| Summary based reporting | 1,003.72 | Simple Assault | 31 | 13 | 12 | 1 |
| crime rate per 100,000 populated is calculated for | | Intimidation | 8 | 2 | 1 | 1 |
| other state crime comparisons only. | | Kidnapping | 2 | 0 | 0 | 0 |
| compansons only. | | Incest | 0 | 0 | 0 | 0 |
| Arrest Overview | | Statutory Rape | 0 | 0 | 0 | 0 |
| Arrest Total | 118 | Human Trafficking, Commercial Sex Acts | 0 | 0 | 0 | 0 |
| % change from 2017 | 461.9% | Human Trafficking, Involuntary Servitude | 0 | 0 | 0 | 0 |
| Adult Arrest total | 113 | Robbery | 1 | 1 | 0 | 0 |
| Juvenile Arrest total | 5 | Burglary/Breaking and Entering | 6 | 0 | 0 | 0 |
| Arrest Rate per 100,000 | 2,193.31 | Larceny/Theft Offenses | 9 | 1 | 0 | 1 |
| population | | Motor Vehicle Theft | 4 | 2 | 2 | 0 |
| | | Arson | 3 | 1 | 1 | 0 |
| | | Destruction Of Property | 13 | 1 | 0 | 1 |
| | | Counterfeiting/Forgery | 1 | 0 | 0 | 0 |
| | | Fraud Offenses | 4 | 0 | 0 | 0 |
| | | Embezzlement | 2 | 0 | 0 | 0 |
| | | Extortion/Blackmail | 0 | 0 | 0 | 0 |
| | | Bribery Stalen Bronarty Offenson | 0 | 0 | 0 | 0 |
| | | Stolen Property Offenses Drug/Narcotic Violations | 30 | 27 | 26 | 1 |
| <u>Total Offenses - 5 year tre</u> | end | Drug Equipment Violations | 30 24 | 27 | 20 | 0 |
| | | | 24 | 23 | I ' | 0 |

Gambling Offenses

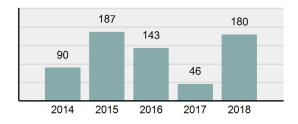
Prostitution Offenses

Animal Cruelty

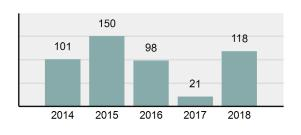
Total Group "A"

Weapons Law Violations

Pornography/Obscene Material







| | Arrests | | |
|--------------------------------------|---------|----------|--|
| Group "B" Arrests | Adult | Juvenile | |
| Bad Checks | 0 | 0 | |
| Curfew/Loitering/Vagrancy Violations | 1 | 0 | |
| Disorderly Conduct | 2 | 0 | |
| DUI | 36 | 0 | |
| Drunkenness | 0 | 0 | |
| Family Offenses, Nonviolent | 0 | 0 | |
| Liquor Law Violations | 1 | 0 | |
| Peeping Tom | 0 | 0 | |
| Trespass of Real Property | 5 | 0 | |
| All Other Offenses | 12 | 0 | |
| Total Group "B" | 57 | 0 | |

Population:

5,380