Agency 2018 Crime Report

REXBURG Police Department

Offense	Overview
	• • • • • • • •

Offens	e Overview	
•	Offense Total	497
•	% change from 2017	-8.13%
•	# of cleared offenses	343
•	Percent Cleared	69.01%
•	Group "A" Crime Rate per 100,000 population	1,727.79
•	Summary based reporting crime rate per 100,000 populated is calculated for other state crime comparisons only.	517.99
Arrest	Overview	
•	Arrest Total	359
•	% change from 2017	5.59%

- % change from 2017 •
- Adult Arrest total •

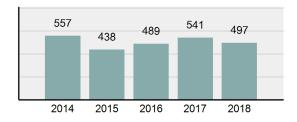
317

42

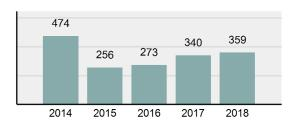
1,248.04

- Juvenile Arrest total •
- Arrest Rate per 100,000 • population

Total Offenses - 5 year trend



Total Arrests - 5 year trend



				Madison
		County:		
	Offenses		Arrests	
Group "A" Offenses	# Reported	# Cleared	Adult	Juvenile
Murder	0	0	0	C
Negligent Manslaughter	0	0	0	C
Rape	4	3	0	C
Sodomy	0	0	0	C
Sexual Assault w/Obj	0	0	0	(
Fondling	0	0	1	(
Aggravated Assault	3	3	3	(
Simple Assault	68	59	34	13
Intimidation	5	3	1	(
Kidnapping	0	0	0	C
Incest	0	0	0	(
Statutory Rape	1	1	0	(
Human Trafficking, Commercial Sex Acts	0	0	0	(
Human Trafficking, Involuntary Servitude	0	0	0	(
Robbery	0	0	0	(
Burglary/Breaking and Entering	8	5	7	2
Larceny/Theft Offenses	132	68	54	14
Motor Vehicle Theft	2	1	0	(
Arson	0	0	0	(
Destruction Of Property	60	19	5	
Counterfeiting/Forgery	1	1	0	(
Fraud Offenses	24	1	0	(
Embezzlement	1	1	0	(
Extortion/Blackmail	0	0	0	(
Bribery	0	0	0	(
Stolen Property Offenses	2	1	4	(
Drug/Narcotic Violations	86	81	98	1
Drug Equipment Violations	96	94	30	3
Gambling Offenses	0	0	0	(
Pornography/Obscene Material	0	0	0	(
Prostitution Offenses	0	0	0	(
Weapons Law Violations	3	2	1	(
Animal Cruelty	1	0	0	(
Total Group "A"	497	343	238	34

Population:

28,765

	Arrests		
Group "B" Arrests	Adult	Juvenile	
Bad Checks	1	0	
Curfew/Loitering/Vagrancy Violations	0	0	
Disorderly Conduct	1	0	
DUI	10	0	
Drunkenness	0	0	
Family Offenses, Nonviolent	0	0	
Liquor Law Violations	14	0	
Peeping Tom	0	0	
Trespass of Real Property	27	3	
All Other Offenses	26	5	
Total Group "B"	79	8	

Г

Agency 2018 Crime Report

MADISON County Sheriff's Office

Offense Overview

•	Offense Total	238
•	% change from 2017	-37.86%
•	# of cleared offenses	147
•	Percent Cleared	61.76%
•	Group "A" Crime Rate per 100,000 population	2,175.70
•	Summary based reporting crime rate per 100,000 populated is calculated for other state crime comparisons only.	585.06

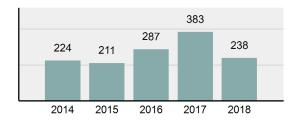
Arrest Overview

•	Arrest Total	180
•	% change from 2017	-33.58%
•	Adult Arrest total	168
•	Juvenile Arrest total	12

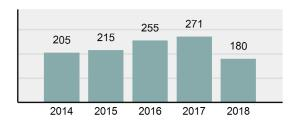
1,645.49

Arrest Rate per 100,000 • population

Total Offenses - 5 year trend



Total Arrests - 5 year trend



		County:		Madison
		-	A	
		Offenses		ests
Group "A" Offenses	# Reported	# Cleared	Adult	Juvenile
Murder	1	1	1	0
Negligent Manslaughter	0	0	0	0
Rape	10	8	1	0
Sodomy	2	1	0	0
Sexual Assault w/Obj	1	1	0	1
Fondling	3	3	2	1
Aggravated Assault	8	8	5	0
Simple Assault	25	20	7	2
Intimidation	7	3	0	0
Kidnapping	0	0	0	0
Incest	0	0	0	0
Statutory Rape	4	1	0	0
Human Trafficking, Commercial Sex Acts	0	0	0	0
Human Trafficking, Involuntary Servitude	0	0	0	0
Robbery	0	0	0	0
Burglary/Breaking and Entering	11	5	4	1
Larceny/Theft Offenses	29	5	2	0
Motor Vehicle Theft	5	1	1	0
Arson	0	0	0	0
Destruction Of Property	20	4	1	0
Counterfeiting/Forgery	0	0	0	0
Fraud Offenses	9	3	0	0
Embezzlement	0	0	0	0
Extortion/Blackmail	0	0	0	0
Bribery	0	0	0	0
Stolen Property Offenses	3	2	2	0
Drug/Narcotic Violations	57	45	34	2
Drug Equipment Violations	36	33	3	1
Gambling Offenses	0	0	0	0
Pornography/Obscene Material	1	1	0	0
Prostitution Offenses	0	0	0	0
Weapons Law Violations	6	2	1	0
Animal Cruelty	0	0	0	0
Total Group "A"	238	147	64	8

Population:

10,939

	Arrests		
Group "B" Arrests	Adult	Juvenile	
Bad Checks	0	0	
Curfew/Loitering/Vagrancy Violations	0	0	
Disorderly Conduct	1	0	
DUI	27	1	
Drunkenness	0	0	
Family Offenses, Nonviolent	3	0	
Liquor Law Violations	12	0	
Peeping Tom	0	0	
Trespass of Real Property	1	2	
All Other Offenses	60	1	
Total Group "B"	104	4	

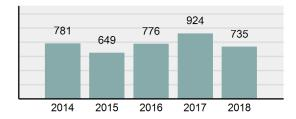
Г

Agency 2018 Crime Report

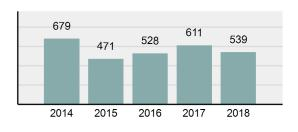
Madison County Total

Ivia	dison county rotar			(County:		Mad
Offe	nse Overview			Offe	· · · · · ·	Arre	ests
0.10		735	Group "A" Offenses	# Reported		Adult	Juv
•	Offense Total		Murder	1	1	1	
•	% change from 2017	-20.45%	Negligent Manslaughter	0	0	0	
•	# of cleared offenses	490	Rape	14	11	1	
•	Percent Cleared	66.67%	Sodomy	2	1	0	
•	Group "A" Crime Rate per	1,851.20	Sexual Assault w/Obj	1	1	0	
	100,000 population		Fondling	3	3	3	
•	Summary based reporting	536.47	Aggravated Assault	11	11	8	
	crime rate per 100,000		Simple Assault	93	79	41	
	populated is calculated for other state crime		Intimidation	12	6	1	
	comparisons only.		Kidnapping	0	0	0	
			Incest	0	0	0	
Arre	st Overview		Statutory Rape	5	2	0	
•	Arrest Total	539	Human Trafficking, Commercial Sex Acts	0	0	0	
•	% change from 2017	-11.78%	Human Trafficking, Involuntary Servitude	0	0	0	
•	Adult Arrest total	485	Robbery	0	0	0	
•	Juvenile Arrest total	54	Burglary/Breaking and Entering	19	10	11	
•	Arrest Rate per 100,000	1,357.55	Larceny/Theft Offenses	161	73	56	
	population		Motor Vehicle Theft	7	2	1	
			Arson	0	0	0	
			Destruction Of Property	80	23	6	
			Counterfeiting/Forgery	1	1		

Total Offenses - 5 year trend



Total Arrests - 5 year trend



rogingoni manoladgintor	Ŭ	v	ľ	Ŭ
Rape	14	11	1	0
Sodomy	2	1	0	0
Sexual Assault w/Obj	1	1	0	1
Fondling	3	3	3	1
Aggravated Assault	11	11	8	0
Simple Assault	93	79	41	15
Intimidation	12	6	1	0
Kidnapping	0	0	0	0
Incest	0	0	0	0
Statutory Rape	5	2	0	0
Human Trafficking, Commercial Sex Acts	0	0	0	0
Human Trafficking, Involuntary Servitude	0	0	0	0
Robbery	0	0	0	0
Burglary/Breaking and Entering	19	10	11	3
Larceny/Theft Offenses	161	73	56	14
Motor Vehicle Theft	7	2	1	0
Arson	0	0	0	0
Destruction Of Property	80	23	6	1
Counterfeiting/Forgery	1	1	0	0
Fraud Offenses	33	4	0	0
Embezzlement	1	1	0	0
Extortion/Blackmail	0	0	0	0
Bribery	0	0	0	0
Stolen Property Offenses	5	3	6	0
Drug/Narcotic Violations	143	126	132	3
Drug Equipment Violations	132	127	33	4
Gambling Offenses	0	0	0	0
Pornography/Obscene Material	1	1	0	0
Prostitution Offenses	0	0	0	0
Weapons Law Violations	9	4	2	0
Animal Cruelty	1	0	0	0
Total Group "A"	735	490	302	42

Population:

	Arrests		
Group "B" Arrests	Adult	Juvenile	
Bad Checks	1	0	
Curfew/Loitering/Vagrancy Violations	0	0	
Disorderly Conduct	2	0	
DUI	37	1	
Drunkenness	0	0	
Family Offenses, Nonviolent	3	0	
Liquor Law Violations	26	0	
Peeping Tom	0	0	
Trespass of Real Property	28	5	
All Other Offenses	86	6	
Total Group "B"	183	12	

39,704

Madison

Juvenile

0

0