Agency 2018 Crime Report

LEWISTON Police Department

Population: 32,949
County: Nez Perce

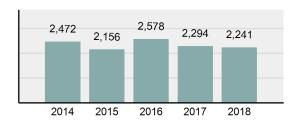
Offense Total	2,241
% change from 2017	-2.31%
# of cleared offenses	999
Percent Cleared	44.58%
Group "A" Crime Rate per 100,000 population	6,801.42
Summary based reporting crime rate per 100,000 populated is calculated for other state crime comparisons only.	3,241.37
	% change from 2017 # of cleared offenses Percent Cleared Group "A" Crime Rate per 100,000 population Summary based reporting crime rate per 100,000 populated is calculated for other state crime

Arrest	Overview

Offense Overview

•	Arrest Total	1,755
•	% change from 2017	-10.46%
•	Adult Arrest total	1,617
•	Juvenile Arrest total	138
•	Arrest Rate per 100,000 population	5,326.41

Total Offenses - 5 year trend



Total Arrests - 5 year trend

	1,767			1,960	1,755	
-		1,032	1,251			
	2014	2015	2016	2017	2018	

	Offenses		Arrests	
Group "A" Offenses	# Reported	# Cleared	Adult	Juvenile
Murder	0	0	0	0
Negligent Manslaughter	1	1	1	0
Rape	14	4	2	0
Sodomy	3	1	0	0
Sexual Assault w/Obj	0	0	0	0
Fondling	32	11	14	1
Aggravated Assault	28	22	22	4
Simple Assault	274	226	159	40
Intimidation	10	9	7	0
Kidnapping	0	0	0	0
Incest	5	2	1	0
Statutory Rape	11	4	0	0
Human Trafficking, Commercial Sex Acts	0	0	0	0
Human Trafficking, Involuntary Servitude	0	0	0	0
Robbery	6	3	3	0
Burglary/Breaking and Entering	143	34	41	6
Larceny/Theft Offenses	811	153	139	14
Motor Vehicle Theft	63	8	2	0
Arson	3	1	1	0
Destruction Of Property	253	58	20	18
Counterfeiting/Forgery	21	1	1	0
Fraud Offenses	79	7	5	0
Embezzlement	4	1	0	0
Extortion/Blackmail	1	0	0	0
Bribery	0	0	0	0
Stolen Property Offenses	4	3	1	0
Drug/Narcotic Violations	245	238	201	15
Drug Equipment Violations	207	203	79	10
Gambling Offenses	0	0	0	0
Pornography/Obscene Material	5	1	0	0
Prostitution Offenses	0	0	0	0
Weapons Law Violations	18	8	5	2
Animal Cruelty	0	0	0	0
Total Group "A"	2,241	999	704	110

	Arrests	
Group "B" Arrests	Adult	Juvenile
Bad Checks	0	0
Curfew/Loitering/Vagrancy Violations	0	0
Disorderly Conduct	53	2
DUI	125	2
Drunkenness	0	0
Family Offenses, Nonviolent	35	0
Liquor Law Violations	16	2
Peeping Tom	0	0
Trespass of Real Property	18	2
All Other Offenses	666	20
Total Group "B"	913	28

Agency 2018 Crime Report

NEZ PERCE County Sheriff's Office

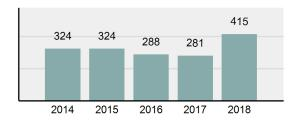
Population: 7,936 County: Nez Perce

Offens	e Overview	
•	Offense Total	415
•	% change from 2017	47.69%
•	# of cleared offenses	317
•	Percent Cleared	76.39%
•	Group "A" Crime Rate per 100,000 population	5,229.33
•	Summary based reporting crime rate per 100,000 populated is calculated for other state crime comparisons only.	982.86

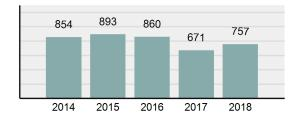
Arrest	Overview

•	Arrest Total	757
•	% change from 2017	12.82%
•	Adult Arrest total	741
•	Juvenile Arrest total	16
•	Arrest Rate per 100,000 population	9,538.81

Total Offenses - 5 year trend



Total Arrests - 5 year trend



	Offenses		Arre	ests
Group "A" Offenses	# Reported	# Cleared	Adult	Juvenile
Murder	1	1	1	0
Negligent Manslaughter	0	0	0	0
Rape	3	1	2	0
Sodomy	0	0	0	0
Sexual Assault w/Obj	0	0	0	0
Fondling	4	4	1	0
Aggravated Assault	11	10	3	1
Simple Assault	49	44	35	3
Intimidation	0	0	0	0
Kidnapping	0	0	0	0
Incest	0	0	1	0
Statutory Rape	1	1	0	0
Human Trafficking, Commercial Sex Acts	0	0	0	0
Human Trafficking, Involuntary Servitude	0	0	0	0
Robbery	0	0	0	0
Burglary/Breaking and Entering	15	2	2	0
Larceny/Theft Offenses	41	7	9	1
Motor Vehicle Theft	7	2	0	0
Arson	0	0	0	0
Destruction Of Property	20	3	2	1
Counterfeiting/Forgery	2	0	0	0
Fraud Offenses	0	0	1	0
Embezzlement	0	0	0	0
Extortion/Blackmail	0	0	0	0
Bribery	0	0	0	0
Stolen Property Offenses	2	2	1	0
Drug/Narcotic Violations	119	111	106	2
Drug Equipment Violations	134	124	49	0
Gambling Offenses	0	0	0	0
Pornography/Obscene Material	1	1	0	0
Prostitution Offenses	0	0	0	0
Weapons Law Violations	5	4	2	0
Animal Cruelty	0	0	0	0
Total Group "A"	415	317	215	8

	Arrests		
Group "B" Arrests	Adult	Juvenile	
Bad Checks	0	0	
Curfew/Loitering/Vagrancy Violations	0	0	
Disorderly Conduct	13	1	
DUI	60	3	
Drunkenness	1	0	
Family Offenses, Nonviolent	4	0	
Liquor Law Violations	13	1	
Peeping Tom	0	0	
Trespass of Real Property	6	0	
All Other Offenses	429	3	
Total Group "B"	526	8	

Agency 2018 Crime Report

Nez Perce County Total

Offense Overview

Population: 40,885 County: Nez Perce

Arrests

Juvenile

Offenses

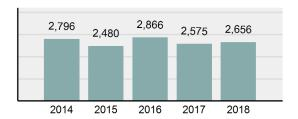
•	Offense Total	2,656
•	% change from 2017	3.15%
•	# of cleared offenses	1,316
•	Percent Cleared	49.55%
•	Group "A" Crime Rate per 100,000 population	6,496.27
•	Summary based reporting crime rate per 100,000 populated is calculated for other state crime comparisons only.	2,802.98

Group "A" Offenses	# Reported	# Cleared	Adult
Murder	1	1	1
Negligent Manslaughter	1	1	1
Rape	17	5	4
Sodomy	3	1	0
Sexual Assault w/Obj	0	0	0
Fondling	36	15	15
Aggravated Assault	39	32	25
Simple Assault	323	270	194
Intimidation	10	9	7
Kidnapping	0	0	0
Incest	5	2	2
Statutory Rape	12	5	0
Human Trafficking, Commercial Sex Acts	0	0	0
Human Trafficking, Involuntary Servitude	0	0	0
Robbery	6	3	3
Burglary/Breaking and Entering	158	36	43
Larceny/Theft Offenses	852	160	148
Motor Vehicle Theft	70	10	2
Arson	3	1	1
Destruction Of Property	273	61	22
Counterfeiting/Forgery	23	1	1
Fraud Offenses	79	7	6
Embezzlement	4	1	0
Extortion/Blackmail	1	0	0
Bribery	0	0	0

Arrest Overview

•	Arrest Total	2,512
•	% change from 2017	-4.52%
•	Adult Arrest total	2,358
•	Juvenile Arrest total	154
•	Arrest Rate per 100,000 population	6,144.06

Total Offenses - 5 year trend



Total Arrests - 5 year trend

2,621	1,925	2,111	2,631	2,512	
2014	2015	2016	2017	2018	

	Arrests		
Group "B" Arrests	Adult	Juvenile	
Bad Checks	0	0	
Curfew/Loitering/Vagrancy Violations	0	0	
Disorderly Conduct	66	3	
DUI	185	5	
Drunkenness	1	0	
Family Offenses, Nonviolent	39	0	
Liquor Law Violations	29	3	
Peeping Tom	0	0	
Trespass of Real Property	24	2	
All Other Offenses	1,095	23	
Total Group "B"	1,439	36	

2,656

1,316

Stolen Property Offenses

Drug/Narcotic Violations

Gambling Offenses

Prostitution Offenses

Animal Cruelty

Total Group "A"

Weapons Law Violations

Drug Equipment Violations

Pornography/Obscene Material