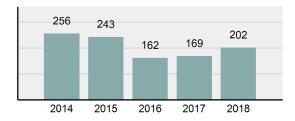
KELLOGG Police Department

Offense	Overview

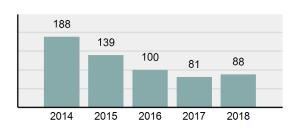
population

Offense Overview			
•	Offense Total	202	
•	% change from 2017	19.53%	
•	# of cleared offenses	68	
•	Percent Cleared	33.66%	
•	Group "A" Crime Rate per 100,000 population	9,739.63	
•	Summary based reporting crime rate per 100,000 populated is calculated for other state crime comparisons only.	3,616.20	
Arrest	Overview		
•	Arrest Total	88	
•	% change from 2017	8.64%	
•	Adult Arrest total	86	
•	Juvenile Arrest total	2	
•	Arrest Rate per 100,000	4,243.01	

Total Offenses - 5 year trend



Total Arrests - 5 year trend



		County:	Shoshone	
	Offenses		Arrests	
Group "A" Offenses	# Reported	# Cleared	Adult	Juvenile
Murder	0	0	0	0
Negligent Manslaughter	0	0	0	0
Rape	4	2	1	0
Sodomy	0	0	0	0
Sexual Assault w/Obj	0	0	0	0
Fondling	4	0	0	0
Aggravated Assault	9	6	4	0
Simple Assault	47	27	16	1
Intimidation	4	2	2	0
Kidnapping	0	0	0	0
Incest	0	0	0	0
Statutory Rape	0	0	0	0
Human Trafficking, Commercial Sex Acts	0	0	0	0
Human Trafficking, Involuntary Servitude	0	0	0	0
Robbery	0	0	0	0
Burglary/Breaking and Entering	15	3	3	0
Larceny/Theft Offenses	41	4	1	0
Motor Vehicle Theft	5	1	0	0
Arson	1	0	0	0
Destruction Of Property	30	2	1	0
Counterfeiting/Forgery	4	0	0	0
Fraud Offenses	11	0	0	0
Embezzlement	0	0	0	0
Extortion/Blackmail	0	0	0	0
Bribery	0	0	0	0
Stolen Property Offenses	0	0	0	0
Drug/Narcotic Violations	14	9	7	0
Drug Equipment Violations	12	12	5	0
Gambling Offenses	0	0	0	0
Pornography/Obscene Material	0	0	0	0
Prostitution Offenses	0	0	0	0
Weapons Law Violations	1	0	0	0
Animal Cruelty	0	0	0	0
Total Group "A"	202	68	40	1

Population:

2,074

	Arrests		
Group "B" Arrests	Adult	Juvenile	
Bad Checks	0	0	
Curfew/Loitering/Vagrancy Violations	0	0	
Disorderly Conduct	1	0	
DUI	19	0	
Drunkenness	1	0	
Family Offenses, Nonviolent	0	1	
Liquor Law Violations	0	0	
Peeping Tom	0	0	
Trespass of Real Property	3	0	
All Other Offenses	22	0	
Total Group "B"	46	1	

OSBURN Police Department

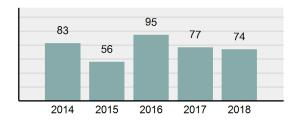
•	Offense Total	74
•	% change from 2017	-3.9%
•	# of cleared offenses	52
•	Percent Cleared	70.27%
•	Group "A" Crime Rate per 100,000 population	4,884.49
•	Summary based reporting crime rate per 100,000 populated is calculated for other state crime comparisons only.	2,178.22
rest	Overview	

Arr

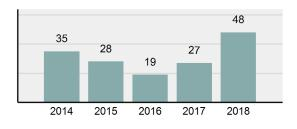
•	Arrest Total	48
•	% change from 2017	77.78%
•	Adult Arrest total	38
•	Juvenile Arrest total	10
•	Arrest Rate per 100.000	3,168.32

Arrest Rate per 100,000 • population

Total Offenses - 5 year trend



Total Arrests - 5 year trend



		County:	Shoshone		
		Offenses		Arrests	
Group "A" Offenses	# Reported # Cleared		Adult	Juvenile	
Murder	0	0	0	0	
Negligent Manslaughter	0	0	0	0	
Rape	1	0	0	0	
Sodomy	0	0	0	0	
Sexual Assault w/Obj	0	0	0	0	
Fondling	0	0	0	0	
Aggravated Assault	3	2	1	1	
Simple Assault	17	12	8	3	
Intimidation	1	1	0	0	
Kidnapping	0	0	0	0	
Incest	0	0	0	0	
Statutory Rape	1	0	0	0	
Human Trafficking, Commercial Sex Acts	0	0	0	0	
Human Trafficking, Involuntary Servitude	0	0	0	0	
Robbery	0	0	0	0	
Burglary/Breaking and Entering	7	6	5	3	
Larceny/Theft Offenses	20	16	10	1	
Motor Vehicle Theft	2	1	0	0	
Arson	0	0	0	0	
Destruction Of Property	5	2	0	1	
Counterfeiting/Forgery	0	0	0	0	
Fraud Offenses	3	0	0	0	
Embezzlement	0	0	0	0	
Extortion/Blackmail	0	0	0	0	
Bribery	0	0	0	0	
Stolen Property Offenses	1	1	0	0	
Drug/Narcotic Violations	7	6	3	0	
Drug Equipment Violations	6	5	1	0	
Gambling Offenses	0	0	0	0	
Pornography/Obscene Material	0	0	0	0	
Prostitution Offenses	0	0	0	0	
Weapons Law Violations	0	0	0	0	
Animal Cruelty	0	0	0	0	
Total Group "A"	74	52	28	9	

Population:

1,515

	Arrests		
Group "B" Arrests	Adult	Juvenile	
Bad Checks	0	0	
Curfew/Loitering/Vagrancy Violations	0	0	
Disorderly Conduct	0	0	
DUI	3	0	
Drunkenness	1	0	
Family Offenses, Nonviolent	0	1	
Liquor Law Violations	0	0	
Peeping Tom	0	0	
Trespass of Real Property	2	0	
All Other Offenses	4	0	
Total Group "B"	10	1	

PINEHURST Police Department

Offense Overview

•	Offense Total	18
•	% change from 2017	-59.09%
•	# of cleared offenses	11
•	Percent Cleared	61.11%
•	Group "A" Crime Rate per 100,000 population	1,138.52
•	Summary based reporting crime rate per 100,000 populated is calculated for other state crime comparisons only.	569.26

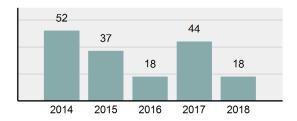
Arrest Overview

•	Arrest Total	16
•	% change from 2017	-40.74%
•	Adult Arrest total	15
•	Juvenile Arrest total	1

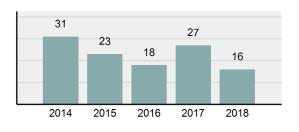
1,012.02

 Arrest Rate per 100,000 population

Total Offenses - 5 year trend



Total Arrests - 5 year trend



	(County:	S	Shoshone	
		Offenses		Arrests	
Group "A" Offenses	# Reported		Adult	Juvenile	
Murder	0	0	0	0	
Negligent Manslaughter	0	0	0	0	
Rape	0	0	0	0	
Sodomy	0	0	0	0	
Sexual Assault w/Obj	0	0	0	0	
Fondling	0	0	0	C	
Aggravated Assault	2	2	2	C	
Simple Assault	4	3	2	C	
Intimidation	0	0	0	C	
Kidnapping	0	0	0	C	
Incest	0	0	0	C	
Statutory Rape	0	0	0	C	
Human Trafficking, Commercial Sex Acts	0	0	0	C	
Human Trafficking, Involuntary Servitude	0	0	0	C	
Robbery	0	0	0	C	
Burglary/Breaking and Entering	2	1	1	C	
Larceny/Theft Offenses	5	2	1	1	
Motor Vehicle Theft	0	0	0	C	
Arson	0	0	0	C	
Destruction Of Property	0	0	0	C	
Counterfeiting/Forgery	0	0	0	C	
Fraud Offenses	0	0	0	C	
Embezzlement	0	0	0	C	
Extortion/Blackmail	0	0	0	C	
Bribery	0	0	0	C	
Stolen Property Offenses	0	0	0	C	
Drug/Narcotic Violations	1	1	0	C	
Drug Equipment Violations	2	1	1	C	
Gambling Offenses	0	0	0	C	
Pornography/Obscene Material	1	0	0	C	
Prostitution Offenses	0	0	0	C	
Weapons Law Violations	1	1	0	C	
Animal Cruelty	0	0	0	C	
Total Group "A"	18	11	7	1	

Population:

1,581

	Arrests				
Group "B" Arrests	Adult	Juvenile			
Bad Checks	0	0			
Curfew/Loitering/Vagrancy Violations	0	0			
Disorderly Conduct	1	0			
DUI	4	0			
Drunkenness	0	0			
Family Offenses, Nonviolent	0	0			
Liquor Law Violations	0	0			
Peeping Tom	0	0			
Trespass of Real Property	0	0			
All Other Offenses	3	0			
Total Group "B"	8	0			

225

SHOSHONE County Sheriff's Office

Offense Overview

•

•

•

•

•

•

•

•

•

•

•

Arrest Overview

Arrest Total

population

% change from 2017

Juvenile Arrest total

Arrest Rate per 100,000

557

2014

Adult Arrest total

Offense Total

% change from 2017

of cleared offenses

Group "A" Crime Rate per

Summary based reporting

crime rate per 100,000 populated is calculated for other state crime comparisons only.

Percent Cleared

100,000 population

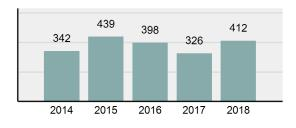
Population:
County:

7,450

Shoshone

rview			Offenses		Arrests		
nse Total	505	Group "A" Offenses	# Reported	# Cleared	Adult	Juvenile	
ange from 2017	-10.62%	Murder	0	0	0	0	
		Negligent Manslaughter	0	0	0	0	
cleared offenses	355	Rape	3	3	1	0	
ent Cleared	70.3%	Sodomy	1	1	1	0	
ıp "A" Crime Rate per	6,778.52	Sexual Assault w/Obj	1	1	0	0	
000 population		Fondling	4	2	0	0	
mary based reporting	2,604.03	Aggravated Assault	19	16	14	2	
e rate per 100,000		Simple Assault	90	89	44	6	
Ilated is calculated for r state crime		Intimidation	3	3	2	0	
parisons only.		Kidnapping	0	0	0	0	
		Incest	0	0	0	0	
view		Statutory Rape	0	0	0	0	
st Total	412	Human Trafficking, Commercial Sex Acts	0	0	0	0	
nange from 2017	26.38%	Human Trafficking, Involuntary Servitude	0	0	0	0	
t Arrest total	394	Robbery	0	0	0	0	
nile Arrest total	18	Burglary/Breaking and Entering	41	19	12	4	
st Rate per 100,000	5,530.20	Larceny/Theft Offenses	122	69	40	0	
Ilation		Motor Vehicle Theft	8	3	1	0	
		Arson	1	1	1	0	
		Destruction Of Property	59	20	9	0	
		Counterfeiting/Forgery	3	1	0	0	
		Fraud Offenses	12	5	3	0	
		Embezzlement	0	0	0	0	
		Extortion/Blackmail	0	0	0	0	
		Bribery	0	0	0	0	
		Stolen Property Offenses	4	3	1	0	
Total Offenses - 5 year trend		Drug/Narcotic Violations	61	54	38	0	
·····		Drug Equipment Violations	67	60	17	2	
		Gambling Offenses	0	0	0	0	
588 568 565	505	Pornography/Obscene Material	2	1	0	1	
	505	Prostitution Offenses	0	0	0	0	
		Weapons Law Violations	4	4	1	0	
		Animal Cruelty	0	0	0	0	
		Total Group "A"	505	355	185	15	
4 2015 2016 2017	2018		Г		Arreate		

Total	Arrests - 5	year trend



	Arrests				
Group "B" Arrests	Adult	Juvenile			
Bad Checks	2	0			
Curfew/Loitering/Vagrancy Violations	0	0			
Disorderly Conduct	5	0			
DUI	57	1			
Drunkenness	0	0			
Family Offenses, Nonviolent	0	1			
Liquor Law Violations	2	0			
Peeping Tom	0	0			
Trespass of Real Property	6	0			
All Other Offenses	137	1			
Total Group "B"	209	3			

SI

Shoshone County Total			Population:		12,620 Shoshone		
			County: Offenses		Arrests		
Offense Ove	erview					Adult	
Offe	nse Total	799	Group "A" Offenses Murder	# Reported			Juvenile
• % cł	nange from 2017	-6.55%	Negligent Manslaughter	0	0 0	0	0 0
• # of	cleared offenses	486	Rape	8	5	2	0
Perc	ent Cleared	60.83%	Sodomy	1	1	1	0
• Grou	ıp "A" Crime Rate per	6,331.22	Sexual Assault w/Obj	1 1		0	0
	000 population		Fondling	8	2	0	0
• Sum	mary based reporting	2,464.34	Aggravated Assault	33 26		21	3
crim	e rate per 100,000		Simple Assault	158	131	70	10
	Ilated is calculated for r state crime		Intimidation	8	6	4	0
	parisons only.		Kidnapping	0	0	0	0
			Incest	0	0	0	0
Arrest Overview		Statutory Rape	1 0		0	0	
Arrest Total 564		Human Trafficking, Commercial Sex Acts	0 0		0	0	
• % cł	nange from 2017	22.34%	Human Trafficking, Involuntary Servitude	0	0	0	0
Adul	Adult Arrest total 533		Robbery	0	0	0	0
• Juve	nile Arrest total	31	Burglary/Breaking and Entering	65	29	21	7
Arrest Rate per 100,000 4,469.10 La		Larceny/Theft Offenses	188	91	52	2	
population			Motor Vehicle Theft	15	5	1	0
			Arson	2	1	1	0
			Destruction Of Property	94	24	10	1
			Counterfeiting/Forgery	7	1	0	0
			Fraud Offenses	26	5	3	0
			Embezzlement	0	0	0	0
			Extortion/Blackmail	0	0	0	0
			Bribery	0	0	0	0
			Stolen Property Offenses	5	4	1	0

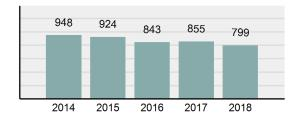
Drug/Narcotic Violations

Gambling Offenses

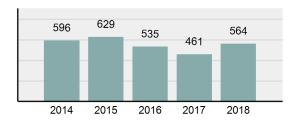
Drug Equipment Violations

Pornography/Obscene Material

Total Offenses - 5 year trend



Total Arrests - 5 year trend



Prostitution Offenses		0	0		0		0
Weapons Law Violations		6	5		1		0
Animal Cruelty		0	0		0		0
Total Group "A"	79	99	486		260		26
	[Arre	ests		
Group "B" Arrests			Adult		Ju	venile	
Bad Checks				2			0
Curfew/Loitering/Vagrancy Violations			0				
Disorderly Conduct			7				0
DUI				83			1
Drunkenness			2				0
Family Offenses, Nonviolent				0			3
Liquor Law Violations		2				0	
Peeping Tom		0			0		
Trespass of Real Property		11				0	
All Other Offenses				166			1
Total Group "B"				273			5