Agency 2018 Crime Report

IDAHO CITY Police Department

Offense Overview

| • | Offense Total | 41 |
|------|--|----------|
| • | % change from 2017 | 0% |
| • | # of cleared offenses | 30 |
| • | Percent Cleared | 73.17% |
| • | Group "A" Crime Rate per 100,000 population | 9,070.80 |
| • | Summary based reporting crime rate per 100,000 populated is calculated for other state crime comparisons only. | 1,106.19 |
| rest | Overview | |
| • | Arrest Total | 27 |

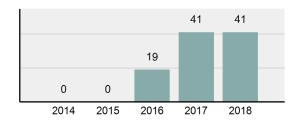
Ar

| • | Arrest Total | 27 |
|---|--------------------|---------|
| • | % change from 2017 | -30.77% |
| • | Adult Arrest total | 26 |

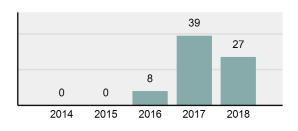
1

- Adult Arrest total •
- Juvenile Arrest total •
- Arrest Rate per 100,000 5,973.45 population

Total Offenses - 5 year trend



Total Arrests - 5 year trend



| | (| County: | Boise | | |
|---|------------|-----------|---------|----------|--|
| | Offer | nses | Arrests | | |
| Group "A" Offenses | # Reported | # Cleared | Adult | Juvenile | |
| Murder | 0 | 0 | 0 | 0 | |
| Negligent Manslaughter | 0 | 0 | 0 | 0 | |
| Rape | 1 | 0 | 0 | 0 | |
| Sodomy | 0 | 0 | 0 | 0 | |
| Sexual Assault w/Obj | 0 | 0 | 0 | 0 | |
| Fondling | 2 | 2 | 2 | 0 | |
| Aggravated Assault | 0 | 0 | 0 | 0 | |
| Simple Assault | 2 | 1 | 1 | 0 | |
| Intimidation | 1 | 0 | 0 | 0 | |
| Kidnapping | 0 | 0 | 0 | 0 | |
| Incest | 0 | 0 | 0 | 0 | |
| Statutory Rape | 0 | 0 | 0 | 0 | |
| Human Trafficking, Commercial Sex Acts | 0 | 0 | 0 | 0 | |
| Human Trafficking, Involuntary Servitude | 0 | 0 | 0 | 0 | |
| Robbery | 0 | 0 | 0 | 0 | |
| Burglary/Breaking and Entering | 0 | 0 | 0 | 0 | |
| Larceny/Theft Offenses | 4 | 0 | 0 | 0 | |
| Motor Vehicle Theft | 0 | 0 | 0 | 0 | |
| Arson | 0 | 0 | 0 | 0 | |
| Destruction Of Property | 1 | 0 | 0 | 0 | |
| Counterfeiting/Forgery | 1 | 1 | 1 | 0 | |
| Fraud Offenses | 1 | 0 | 0 | 0 | |
| Embezzlement | 0 | 0 | 0 | 0 | |
| Extortion/Blackmail | 0 | 0 | 0 | 0 | |
| Bribery | 0 | 0 | 0 | 0 | |
| Stolen Property Offenses | 0 | 0 | 0 | 0 | |
| Drug/Narcotic Violations | 14 | 13 | 11 | 1 | |
| Drug Equipment Violations | 13 | 12 | 2 | 0 | |
| Gambling Offenses | 0 | 0 | 0 | 0 | |
| Pornography/Obscene Material | 0 | 0 | 0 | 0 | |
| Prostitution Offenses | 0 | 0 | 0 | 0 | |
| Weapons Law Violations | 1 | 1 | 0 | 0 | |
| Animal Cruelty | 0 | 0 | 0 | 0 | |
| Total Group "A" | 41 | 30 | 17 | 1 | |

Population:

452

| | Arrests | | |
|--------------------------------------|---------|----------|--|
| Group "B" Arrests | Adult | Juvenile | |
| Bad Checks | 0 | 0 | |
| Curfew/Loitering/Vagrancy Violations | 0 | 0 | |
| Disorderly Conduct | 0 | 0 | |
| DUI | 3 | 0 | |
| Drunkenness | 0 | 0 | |
| Family Offenses, Nonviolent | 0 | 0 | |
| Liquor Law Violations | 0 | 0 | |
| Peeping Tom | 0 | 0 | |
| Trespass of Real Property | 0 | 0 | |
| All Other Offenses | 6 | 0 | |
| Total Group "B" | 9 | 0 | |

Agency 2018 Crime Report

BOISE County Sheriff's Office

Offense Overview

| • | Offense Total | 327 |
|------|--|----------|
| • | % change from 2017 | 44.69% |
| • | # of cleared offenses | 174 |
| • | Percent Cleared | 53.21% |
| • | Group "A" Crime Rate per 100,000 population | 4,709.78 |
| • | Summary based reporting crime rate per 100,000 populated is calculated for other state crime comparisons only. | 1,411.49 |
| rest | Overview | |

Arr

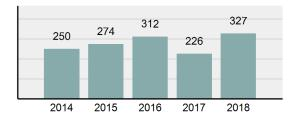
| • | Arrest Total | 178 |
|---|--------------------|--------|
| • | % change from 2017 | 20.27% |
| • | Adult Arrest total | 172 |

6

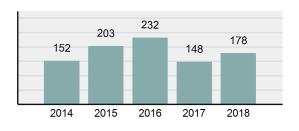
2,563.73

- Juvenile Arrest total •
- Arrest Rate per 100,000 population

Total Offenses - 5 year trend



Total Arrests - 5 year trend



| | (| County: | Boise | | |
|---|------------|-----------|---------|----------|--|
| | Offer | nses | Arrests | | |
| Group "A" Offenses | # Reported | # Cleared | Adult | Juvenile | |
| Murder | 0 | 0 | 0 | 0 | |
| Negligent Manslaughter | 1 | 0 | 0 | 0 | |
| Rape | 6 | 2 | 1 | 0 | |
| Sodomy | 1 | 0 | 0 | 0 | |
| Sexual Assault w/Obj | 0 | 0 | 0 | 0 | |
| Fondling | 7 | 2 | 3 | 0 | |
| Aggravated Assault | 16 | 13 | 8 | 0 | |
| Simple Assault | 75 | 51 | 17 | 1 | |
| Intimidation | 1 | 0 | 0 | 0 | |
| Kidnapping | 1 | 1 | 0 | 0 | |
| Incest | 0 | 0 | 0 | 0 | |
| Statutory Rape | 0 | 0 | 0 | 0 | |
| Human Trafficking, Commercial Sex Acts | 0 | 0 | 0 | 0 | |
| Human Trafficking, Involuntary Servitude | 0 | 0 | 0 | 0 | |
| Robbery | 0 | 0 | 0 | 0 | |
| Burglary/Breaking and Entering | 26 | 4 | 3 | 0 | |
| Larceny/Theft Offenses | 44 | 9 | 2 | 0 | |
| Motor Vehicle Theft | 6 | 1 | 0 | 0 | |
| Arson | 0 | 0 | 0 | 0 | |
| Destruction Of Property | 25 | 9 | 1 | 0 | |
| Counterfeiting/Forgery | 0 | 0 | 0 | 0 | |
| Fraud Offenses | 9 | 1 | 0 | 0 | |
| Embezzlement | 0 | 0 | 0 | 0 | |
| Extortion/Blackmail | 0 | 0 | 0 | 0 | |
| Bribery | 0 | 0 | 0 | 0 | |
| Stolen Property Offenses | 2 | 0 | 0 | 0 | |
| Drug/Narcotic Violations | 49 | 38 | 24 | 1 | |
| Drug Equipment Violations | 48 | 39 | 17 | 0 | |
| Gambling Offenses | 0 | 0 | 0 | 0 | |
| Pornography/Obscene Material | 1 | 0 | 0 | 0 | |
| Prostitution Offenses | 1 | 0 | 0 | 0 | |
| Weapons Law Violations | 8 | 4 | 1 | 0 | |
| Animal Cruelty | 0 | 0 | 0 | 0 | |
| Total Group "A" | 327 | 174 | 77 | 2 | |

Population:

6,943

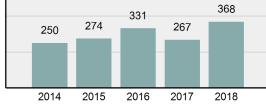
| | Arrests | | |
|--------------------------------------|---------|----------|--|
| Group "B" Arrests | Adult | Juvenile | |
| Bad Checks | 0 | 0 | |
| Curfew/Loitering/Vagrancy Violations | 0 | 0 | |
| Disorderly Conduct | 0 | 1 | |
| DUI | 42 | 0 | |
| Drunkenness | 0 | 0 | |
| Family Offenses, Nonviolent | 0 | 0 | |
| Liquor Law Violations | 4 | 1 | |
| Peeping Tom | 0 | 0 | |
| Trespass of Real Property | 3 | 0 | |
| All Other Offenses | 46 | 2 | |
| Total Group "B" | 95 | 4 | |

Г

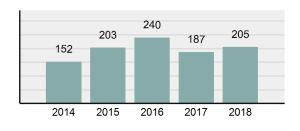
Agency 2018 Crime Report

В

| Boise County Total | | | F | Population: | | 7,395 |
|--|----------|--|------------|-------------|-------|----------|
| - | | | (| County: | | Boise |
| Offense Overview | | | Offe | nses | Arre | ests |
| Offense Total | 368 | Group "A" Offenses | # Reported | # Cleared | Adult | Juvenile |
| | | Murder | 0 | 0 | 0 | 0 |
| % change from 2017 | 37.83% | Negligent Manslaughter | 1 | 0 | 0 | 0 |
| # of cleared offenses | 204 | Rape | 7 | 2 | 1 | 0 |
| Percent Cleared | 55.43% | Sodomy | 1 | 0 | 0 | 0 |
| Group "A" Crime Rate per | 4,976.34 | Sexual Assault w/Obj | 0 | 0 | 0 | 0 |
| 100,000 population | | Fondling | 9 | 4 | 5 | 0 |
| Summary based reporting | 1,392.83 | Aggravated Assault | 16 | 13 | 8 | 0 |
| crime rate per 100,000 | | Simple Assault | 77 | 52 | 18 | 1 |
| populated is calculated for | | Intimidation | 2 | 0 | 0 | 0 |
| other state crime comparisons only. | | Kidnapping | 1 | 1 | 0 | 0 |
| | | Incest | 0 | 0 | 0 | 0 |
| Arrest Overview | | Statutory Rape | 0 | 0 | 0 | 0 |
| Arrest Total | 205 | Human Trafficking, Commercial Sex Acts | 0 | 0 | 0 | 0 |
| % change from 2017 | 9.63% | Human Trafficking, Involuntary | 0 | 0 | 0 | 0 |
| - | | Servitude | | | | |
| Adult Arrest total | 198 | Robbery | 0 | 0 | 0 | 0 |
| Juvenile Arrest total | 7 | Burglary/Breaking and Entering | 26 | 4 | 3 | 0 |
| Arrest Rate per 100,000 | 2,772.14 | Larceny/Theft Offenses | 48 | 9 | 2 | 0 |
| population | | Motor Vehicle Theft | 6 | 1 | 0 | 0 |
| | | Arson | 0 | 0 | 0 | 0 |
| | | Destruction Of Property | 26 | 9 | 1 | 0 |
| | | Counterfeiting/Forgery | 1 | 1 | 1 | 0 |
| | | Fraud Offenses | 10 | 1 | 0 | 0 |
| | | Embezzlement | 0 | 0 | 0 | 0 |
| | | Extortion/Blackmail | 0 | 0 | 0 | 0 |
| | | Bribery | 0 | 0 | 0 | 0 |
| | | Stolen Property Offenses | 2 | 0 | 0 | 0 |
| <u>Total Offenses - 5 year t</u> | rend | Drug/Narcotic Violations | 63 | 51 | 35 | 2 |
| | | Drug Equipment Violations | 61 | 51 | 19 | 0 |
| | | Gambling Offenses | 0 | 0 | 0 | 0 |
| | 260 | | | | | |



Total Arrests - 5 year trend



| Pornography/Obscene Material | | 1 | 0 | | 0 | | 0 |
|--------------------------------------|----|----|-------|------|------|---------|---|
| Prostitution Offenses | | 1 | 0 | | 0 | | 0 |
| Weapons Law Violations | | 9 | 5 | | 1 | | 0 |
| Animal Cruelty | | 0 | 0 | | 0 | | 0 |
| Total Group "A" | 36 | 68 | 204 | | 94 | | 3 |
| | ſ | | | Arre | ests | | |
| Group "B" Arrests | | | Adult | | Ju | ivenile | |
| Bad Checks | | | 0 | | | | 0 |
| Curfew/Loitering/Vagrancy Violations | | 0 | | | | | 0 |
| Disorderly Conduct | 0 | | | 0 | | | |
| DUI | | 45 | | | | | 0 |
| Drunkenness | | | | 0 | | | 0 |
| Family Offenses, Nonviolent | | 0 | | | | 0 | |
| Liquor Law Violations | | 4 | | | | 1 | |
| Peeping Tom | | | | 0 | | | 0 |
| Trespass of Real Property | | | 3 | | | | 0 |
| All Other Offenses | | 52 | | | | 2 | |

Total Group "B"