PONDERAY Police Department

Offense Overview

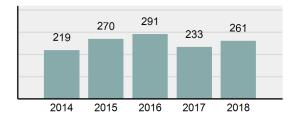
| • | Offense Total | 261 |
|---|--|-----------|
| • | % change from 2017 | 12.02% |
| • | # of cleared offenses | 190 |
| • | Percent Cleared | 72.8% |
| • | Group "A" Crime Rate per 100,000 population | 23,387.10 |
| • | Summary based reporting crime rate per 100,000 populated is calculated for other state crime comparisons only. | 14,157.71 |
| + | O | |

Arrest Overview

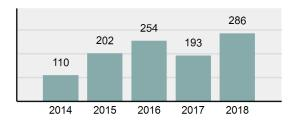
| Arrest Total | 286 |
|-----------------------|--|
| % change from 2017 | 48.19% |
| Adult Arrest total | 265 |
| Juvenile Arrest total | 21 |
| | % change from 2017 Adult Arrest total |

Arrest Rate per 100,000 25,627.24 population

Total Offenses - 5 year trend



Total Arrests - 5 year trend



| | County: | | Bonner | |
|---|------------|-----------|---------|----------|
| | Offenses | | Arrests | |
| Group "A" Offenses | # Reported | # Cleared | Adult | Juvenile |
| Murder | 0 | 0 | 0 | 0 |
| Negligent Manslaughter | 0 | 0 | 0 | 0 |
| Rape | 1 | 0 | 0 | 0 |
| Sodomy | 0 | 0 | 0 | 0 |
| Sexual Assault w/Obj | 0 | 0 | 0 | 0 |
| Fondling | 3 | 3 | 1 | 0 |
| Aggravated Assault | 1 | 1 | 3 | 0 |
| Simple Assault | 16 | 12 | 7 | 0 |
| Intimidation | 7 | 3 | 2 | 0 |
| Kidnapping | 0 | 0 | 0 | 0 |
| Incest | 0 | 0 | 0 | 0 |
| Statutory Rape | 0 | 0 | 0 | 0 |
| Human Trafficking, Commercial Sex Acts | 0 | 0 | 0 | 0 |
| Human Trafficking, Involuntary Servitude | 0 | 0 | 0 | 0 |
| Robbery | 0 | 0 | 0 | 0 |
| Burglary/Breaking and Entering | 4 | 2 | 11 | 0 |
| Larceny/Theft Offenses | 147 | 102 | 90 | 14 |
| Motor Vehicle Theft | 5 | 2 | 0 | 0 |
| Arson | 0 | 0 | 0 | 0 |
| Destruction Of Property | 7 | 2 | 1 | 0 |
| Counterfeiting/Forgery | 0 | 0 | 0 | 0 |
| Fraud Offenses | 12 | 5 | 0 | 0 |
| Embezzlement | 0 | 0 | 0 | 0 |
| Extortion/Blackmail | 0 | 0 | 0 | 0 |
| Bribery | 0 | 0 | 0 | 0 |
| Stolen Property Offenses | 0 | 0 | 1 | 0 |
| Drug/Narcotic Violations | 32 | 32 | 29 | 4 |
| Drug Equipment Violations | 26 | 26 | 2 | 0 |
| Gambling Offenses | 0 | 0 | 0 | 0 |
| Pornography/Obscene Material | 0 | 0 | 0 | 0 |
| Prostitution Offenses | 0 | 0 | 0 | 0 |
| Weapons Law Violations | 0 | 0 | 0 | 0 |
| Animal Cruelty | 0 | 0 | 0 | 0 |
| Total Group "A" | 261 | 190 | 147 | 18 |
| Arrests | | | | |

Population:

1,116

| | Arrests | | |
|--------------------------------------|---------|----------|--|
| Group "B" Arrests | Adult | Juvenile | |
| Bad Checks | 0 | 0 | |
| Curfew/Loitering/Vagrancy Violations | 0 | 0 | |
| Disorderly Conduct | 0 | 0 | |
| DUI | 13 | 0 | |
| Drunkenness | 0 | 0 | |
| Family Offenses, Nonviolent | 0 | 0 | |
| Liquor Law Violations | 2 | 0 | |
| Peeping Tom | 0 | 0 | |
| Trespass of Real Property | 7 | 0 | |
| All Other Offenses | 96 | 3 | |
| Total Group "B" | 118 | 3 | |

PRIEST RIVER Police Department

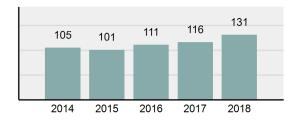
Offense Overview

| Offens | e Total | 131 |
|----------------------------|---|----------|
| • % cha | nge from 2017 | 12.93% |
| • # of cl | eared offenses | 112 |
| Percer | nt Cleared | 85.5% |
| • | "A" Crime Rate per 00 population | 7,189.90 |
| crime popula other s | ary based reporting rate per 100,000 ated is calculated for state crime arisons only. | 2,250.27 |
| Arrest Overvie | ew | |

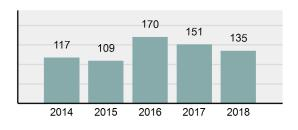
| • | Arrest Total | 135 |
|---|-------------------------|----------|
| • | % change from 2017 | -10.6% |
| • | Adult Arrest total | 117 |
| • | Juvenile Arrest total | 18 |
| • | Arrest Rate per 100.000 | 7,409.44 |

Arrest Rate per 100,000 • population

Total Offenses - 5 year trend



Total Arrests - 5 year trend



| | County: | | Bonner | |
|---|------------|-----------|---------|----------|
| | Offenses | | Arrests | |
| Group "A" Offenses | # Reported | # Cleared | Adult | Juvenile |
| Murder | 0 | 0 | 0 | 0 |
| Negligent Manslaughter | 0 | 0 | 0 | 0 |
| Rape | 1 | 1 | 1 | 0 |
| Sodomy | 0 | 0 | 0 | 0 |
| Sexual Assault w/Obj | 0 | 0 | 0 | 0 |
| Fondling | 0 | 0 | 0 | 0 |
| Aggravated Assault | 4 | 4 | 3 | 1 |
| Simple Assault | 31 | 29 | 7 | 5 |
| Intimidation | 1 | 1 | 0 | 0 |
| Kidnapping | 0 | 0 | 1 | 0 |
| Incest | 0 | 0 | 0 | 0 |
| Statutory Rape | 0 | 0 | 0 | 0 |
| Human Trafficking, Commercial Sex Acts | 0 | 0 | 0 | 0 |
| Human Trafficking, Involuntary Servitude | 0 | 0 | 0 | 0 |
| Robbery | 1 | 1 | 1 | 0 |
| Burglary/Breaking and Entering | 5 | 4 | 3 | 2 |
| Larceny/Theft Offenses | 27 | 18 | 17 | 3 |
| Motor Vehicle Theft | 3 | 1 | 0 | 0 |
| Arson | 0 | 0 | 0 | 0 |
| Destruction Of Property | 6 | 3 | 0 | 0 |
| Counterfeiting/Forgery | 0 | 0 | 0 | 0 |
| Fraud Offenses | 2 | 0 | 0 | 0 |
| Embezzlement | 0 | 0 | 0 | 0 |
| Extortion/Blackmail | 0 | 0 | 0 | 0 |
| Bribery | 0 | 0 | 0 | 0 |
| Stolen Property Offenses | 1 | 1 | 2 | 0 |
| Drug/Narcotic Violations | 26 | 26 | 21 | 4 |
| Drug Equipment Violations | 23 | 23 | 5 | 1 |
| Gambling Offenses | 0 | 0 | 0 | 0 |
| Pornography/Obscene Material | 0 | 0 | 0 | 0 |
| Prostitution Offenses | 0 | 0 | 0 | 0 |
| Weapons Law Violations | 0 | 0 | 0 | 0 |
| Animal Cruelty | 0 | 0 | 0 | 0 |
| Total Group "A" | 131 | 112 | 61 | 16 |

Population:

1,822

| | Arrests | | |
|--------------------------------------|---------|----------|--|
| Group "B" Arrests | Adult | Juvenile | |
| Bad Checks | 0 | 0 | |
| Curfew/Loitering/Vagrancy Violations | 0 | 0 | |
| Disorderly Conduct | 0 | 0 | |
| DUI | 13 | 0 | |
| Drunkenness | 1 | 0 | |
| Family Offenses, Nonviolent | 1 | 0 | |
| Liquor Law Violations | 0 | 0 | |
| Peeping Tom | 0 | 0 | |
| Trespass of Real Property | 1 | 0 | |
| All Other Offenses | 40 | 2 | |
| Total Group "B" | 56 | 2 | |

Г

5,894.76

SANDPOINT Police Department

Offense Overview

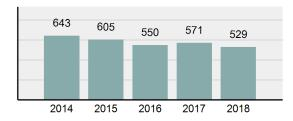
| • | Offense Total | 529 |
|---|--|----------|
| • | % change from 2017 | -7.36% |
| • | # of cleared offenses | 307 |
| • | Percent Cleared | 58.03% |
| • | Group "A" Crime Rate per 100,000 population | 6,199.46 |
| • | Summary based reporting crime rate per 100,000 populated is calculated for other state crime comparisons only. | 2,121.18 |

Arrest Overview

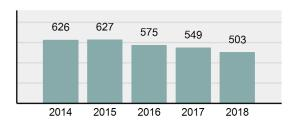
| • | Arrest Total | 503 |
|---|-----------------------|--------|
| • | % change from 2017 | -8.38% |
| • | Adult Arrest total | 421 |
| • | Juvenile Arrest total | 82 |

Arrest Rate per 100,000 • population

Total Offenses - 5 year trend



Total Arrests - 5 year trend



| | County: | | Bonner | | |
|--|------------|-----------|--------|----------|--|
| | Offe | Offenses | | Arrests | |
| Group "A" Offenses | # Reported | # Cleared | Adult | Juvenile | |
| Murder | 1 | 1 | 1 | 0 | |
| Negligent Manslaughter | 0 | 0 | 0 | 0 | |
| Rape | 2 | 2 | 3 | 0 | |
| Sodomy | 0 | 0 | 0 | 0 | |
| Sexual Assault w/Obj | 0 | 0 | 0 | 0 | |
| Fondling | 4 | 1 | 1 | 0 | |
| Aggravated Assault | 13 | 10 | 9 | 0 | |
| Simple Assault | 76 | 50 | 40 | 3 | |
| Intimidation | 2 | 2 | 1 | 0 | |
| Kidnapping | 0 | 0 | 0 | 0 | |
| Incest | 0 | 0 | 0 | 0 | |
| Statutory Rape | 1 | 1 | 0 | 0 | |
| Human Trafficking, Commercial Sex Acts | 0 | 0 | 0 | 0 | |
| Human Trafficking, Involuntary Servitude | 0 | 0 | 0 | C | |
| Robbery | 0 | 0 | 0 | 0 | |
| Burglary/Breaking and Entering | 35 | 10 | 6 | 1 | |
| Larceny/Theft Offenses | 121 | 22 | 8 | 11 | |
| Motor Vehicle Theft | 8 | 2 | 0 | C | |
| Arson | 1 | 1 | 1 | C | |
| Destruction Of Property | 53 | 17 | 10 | 4 | |
| Counterfeiting/Forgery | 1 | 0 | 0 | C | |
| Fraud Offenses | 11 | 1 | 0 | C | |
| Embezzlement | 0 | 0 | 0 | C | |
| Extortion/Blackmail | 0 | 0 | 0 | C | |
| Bribery | 0 | 0 | 0 | C | |
| Stolen Property Offenses | 1 | 1 | 1 | C | |
| Drug/Narcotic Violations | 117 | 108 | 101 | 30 | |
| Drug Equipment Violations | 79 | 75 | 16 | 10 | |
| Gambling Offenses | 0 | 0 | 0 | C | |
| Pornography/Obscene Material | 0 | 0 | 0 | C | |
| Prostitution Offenses | 0 | 0 | 0 | C | |
| Weapons Law Violations | 3 | 3 | 1 | C | |
| Animal Cruelty | 0 | 0 | 0 | C | |
| Total Group "A" | 529 | 307 | 199 | 59 | |

Population:

8,533

| | Arrests | | |
|--------------------------------------|---------|----------|--|
| Group "B" Arrests | Adult | Juvenile | |
| Bad Checks | 0 | 0 | |
| Curfew/Loitering/Vagrancy Violations | 0 | 0 | |
| Disorderly Conduct | 1 | 0 | |
| DUI | 96 | 1 | |
| Drunkenness | 0 | 1 | |
| Family Offenses, Nonviolent | 5 | 0 | |
| Liquor Law Violations | 0 | 2 | |
| Peeping Tom | 0 | 0 | |
| Trespass of Real Property | 7 | 0 | |
| All Other Offenses | 113 | 19 | |
| Total Group "B" | 222 | 23 | |

Г

129

BONNER County Sheriff's Office

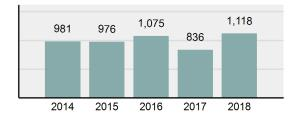
Offens

| Offense Overview | | | | | |
|------------------|--|----------|--|--|--|
| • | Offense Total 1,118 | | | | |
| • | % change from 2017 | 33.73% | | | |
| • | # of cleared offenses | 360 | | | |
| • | Percent Cleared | 32.2% | | | |
| • | Group "A" Crime Rate per 100,000 population | 3,402.42 | | | |
| • | Summary based reporting crime rate per 100,000 populated is calculated for other state crime comparisons only. | 1,418.18 | | | |
| Arrest Overview | | | | | |
| • | Arrest Total | 661 | | | |
| • | % change from 2017 | 49.89% | | | |
| • | Adult Arrest total | 637 | | | |

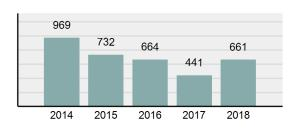
24

- Juvenile Arrest total •
- Arrest Rate per 100,000 2,011.63 population

Total Offenses - 5 year trend



Total Arrests - 5 year trend



| | (| County: | | Bonner | |
|---|------------|-----------|-------|----------|--|
| | Offer | Offenses | | ests | |
| Group "A" Offenses | # Reported | # Cleared | Adult | Juvenile | |
| Murder | 2 | 0 | 0 | 0 | |
| Negligent Manslaughter | 0 | 0 | 0 | 0 | |
| Rape | 12 | 3 | 4 | 1 | |
| Sodomy | 1 | 0 | 0 | 0 | |
| Sexual Assault w/Obj | 0 | 0 | 0 | 0 | |
| Fondling | 32 | 7 | 3 | C | |
| Aggravated Assault | 31 | 21 | 18 | 0 | |
| Simple Assault | 183 | 91 | 50 | 5 | |
| Intimidation | 13 | 0 | 0 | 0 | |
| Kidnapping | 1 | 0 | 0 | 0 | |
| Incest | 0 | 0 | 0 | C | |
| Statutory Rape | 0 | 0 | 0 | C | |
| Human Trafficking, Commercial Sex Acts | 0 | 0 | 0 | 0 | |
| Human Trafficking, Involuntary Servitude | 0 | 0 | 0 | C | |
| Robbery | 1 | 0 | 0 | C | |
| Burglary/Breaking and Entering | 143 | 8 | 5 | C | |
| Larceny/Theft Offenses | 224 | 14 | 12 | 5 | |
| Motor Vehicle Theft | 53 | 10 | 1 | C | |
| Arson | 0 | 0 | 0 | C | |
| Destruction Of Property | 88 | 10 | 4 | 2 | |
| Counterfeiting/Forgery | 10 | 2 | 2 | (| |
| Fraud Offenses | 37 | 0 | 0 | C | |
| Embezzlement | 1 | 0 | 0 | C | |
| Extortion/Blackmail | 0 | 0 | 0 | (| |
| Bribery | 0 | 0 | 0 | C | |
| Stolen Property Offenses | 4 | 4 | 5 | C | |
| Drug/Narcotic Violations | 145 | 103 | 92 | 2 | |
| Drug Equipment Violations | 121 | 77 | 12 | 1 | |
| Gambling Offenses | 0 | 0 | 0 | (| |
| Pornography/Obscene Material | 0 | 0 | 0 | C | |
| Prostitution Offenses | 0 | 0 | 0 | (| |
| Weapons Law Violations | 16 | 10 | 2 | 1 | |
| Animal Cruelty | 0 | 0 | 0 | C | |
| Total Group "A" | 1,118 | 360 | 210 | 17 | |

Population:

32,859

| | Arrests | | |
|--------------------------------------|---------|----------|--|
| Group "B" Arrests | Adult | Juvenile | |
| Bad Checks | 2 | 0 | |
| Curfew/Loitering/Vagrancy Violations | 0 | 0 | |
| Disorderly Conduct | 1 | 0 | |
| DUI | 74 | 0 | |
| Drunkenness | 1 | 0 | |
| Family Offenses, Nonviolent | 3 | 0 | |
| Liquor Law Violations | 6 | 2 | |
| Peeping Tom | 0 | 0 | |
| Trespass of Real Property | 10 | 0 | |
| All Other Offenses | 330 | 5 | |
| Total Group "B" | 427 | 7 | |

B

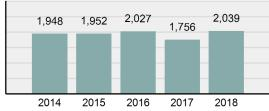
| Bon | ner County Total | | | | Population: | | 44,330 Bonner |
|--------|--|--------------|--|------------|-------------|-------|------------------|
| Offen | | | | | | | |
| Offens | se Overview | | Group "A" Offenses | # Reported | # Cleared | Adult | Juvenile |
| • | Offense Total | 2,039 | Murder | # Reported | # Cleared | 1 | Juverine 0 |
| • | % change from 2017 | 16.12% | Negligent Manslaughter | 0 | 0 | 0 | 0 |
| • | # of cleared offenses | 969 | Rape | 16 | 6 | 8 | 1 |
| • | Percent Cleared | 47.52% | Sodomy | 1 | 0 | 0 | 0 |
| • | Group "A" Crime Rate per | 4,599.59 | Sexual Assault w/Obj | 0 | 0 | 0 | 0 |
| | 100,000 population | , | Fondling | 39 | 11 | 5 | 0 |
| • | Summary based reporting | 1,908.41 | Aggravated Assault | 49 | 36 | 33 | 1 |
| | crime rate per 100,000 | , | Simple Assault | 306 | 182 | 104 | 13 |
| | populated is calculated for | | Intimidation | 23 | 6 | 3 | 0 |
| | other state crime comparisons only. | | Kidnapping | 1 | 0 | 1 | 0 |
| | | | Incest | 0 | 0 | 0 | 0 |
| Arrest | Overview | | Statutory Rape | 1 | 1 | 0 | 0 |
| • | Arrest Total | 1,585 | Human Trafficking, Commercial Sex Acts | 0 | 0 | 0 | 0 |
| • | % change from 2017 | 18.82% | Human Trafficking, Involuntary Servitude | 0 | 0 | 0 | 0 |
| • | Adult Arrest total | 1,440 | Robbery | 2 | 1 | 1 | 0 |
| • | Juvenile Arrest total | 145 | Burglary/Breaking and Entering | 187 | 24 | 25 | 3 |
| • | Arrest Rate per 100,000 | 3,575.46 | Larceny/Theft Offenses | 519 | 156 | 127 | 33 |
| | population | | Motor Vehicle Theft | 69 | 15 | 1 | 0 |
| | | | Arson | 1 | 1 | 1 | 0 |
| | | | Destruction Of Property | 154 | 32 | 15 | 6 |
| | | | Counterfeiting/Forgery | 11 | 2 | 2 | 0 |
| | | | Fraud Offenses | 62 | 6 | 0 | 0 |
| | | | Embezzlement | 1 | 0 | 0 | 0 |
| | | | Extortion/Blackmail | 0 | 0 | 0 | 0 |
| | | | Bribery | 0 | 0 | 0 | 0 |
| | | | Stolen Property Offenses | 6 | 6 | 9 | 0 |
| | <u>Total Offenses - 5 year</u> | trend | Drug/Narcotic Violations | 320 | 269 | 243 | 40 |
| | | | Drug Equipment Violations | 249 | 201 | 35 | 12 |
| | | | Gambling Offenses | 0 | 0 | 0 | 0 |
| | 1,948 1,952 2,027 1, | 2,039 756 | Pornography/Obscene Material | 0 | 0 | 0 | 0 |

Prostitution Offenses

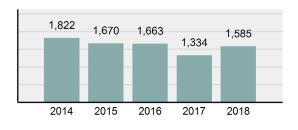
Animal Cruelty

Total Group "A"

Weapons Law Violations



Total Arrests - 5 year trend



| | Arrests | | |
|--------------------------------------|---------|----------|--|
| Group "B" Arrests | Adult | Juvenile | |
| Bad Checks | 2 | 0 | |
| Curfew/Loitering/Vagrancy Violations | 0 | 0 | |
| Disorderly Conduct | 2 | 0 | |
| DUI | 196 | 1 | |
| Drunkenness | 2 | 1 | |
| Family Offenses, Nonviolent | 9 | 0 | |
| Liquor Law Violations | 8 | 4 | |
| Peeping Tom | 0 | 0 | |
| Trespass of Real Property | 25 | 0 | |
| All Other Offenses | 579 | 29 | |
| Total Group "B" | 823 | 35 | |

2,039