Crimes Against Persons



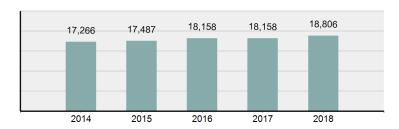
Cauldron Linn, City of Rocks Submitted by Michelle Clifford

Statewide Profile

Data counts represent the number of victims within a reported incident

Crimes Against Persons Offenses Reported 18,806 Changes from 2017 3.57% Rate per 100,000* 1,071.42 Total Arrests 6,915

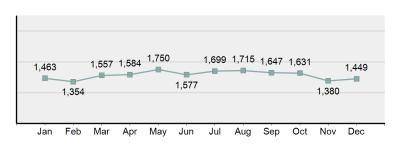
Total Crimes Against Persons 5 Year Trend



Crimes Against Persons by	Crimes Against Persons by Category						
<u>Offenses</u>	Distribution						
Simple Assault	63.71%						
Aggravated Assault	15.91%						
Intimidation	8.16%						
Fondling	5.43%						
Rape	3.54%						
Kidnapping	1.15%						
Sodomy	0.65%						
Sexual Assault w/Obj	0.62%						
Statutory Rape	0.58%						
Murder	0.16%						
Incest	0.05%						
Negligent Manslaughter	0.03%						

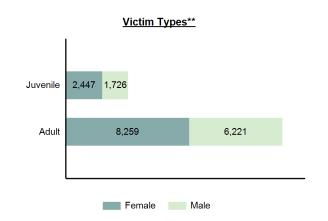
Type of Weapons Used

Frequency of Crime by Month

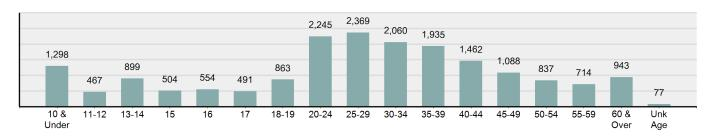


Knife (445) Firearm (471) Others* (1,823) Personal Weapons (11,758)

*Others: Blunt Object, Motor Vehicle, Poison, Explosives, Fire/Incendiary Device, Drugs/Narcotics/Sleeping Pills, Asphyxiation, Others, Unknown



Victims of Crimes Against Person by Age



^{**}Does not include 153 victims whose gender or age is unknown.

2018 Crimes Against Persons

Victims by Age and Gender

	victims by Age and Gender													
Age	Murder	Negligent Man- slaughter	Kidnap	Rape	Sodomy	Sexual Assault w/Object	Fond- ling	Aggra- vated Assault	Simple Assault	Intimi- dation	Incest	Statutory Rape	Human Traffi- cking	Total
10 & Under														
Female	0	1	16	25	8	20	249	56	268	15	0	0	0	658
Male	0	0	12	1	23	8	119	72	370	17	0	0	0	622
11-12														
Female	0	0	4	11	2	2	67	11	87	13	0	1	0	198
Male	0	0	3	0	4	3	22	31	181	21	0	0	0	265
13-14														
Female	0	0	7		5	12	155	29	219	38	0	23	0	554
Male	0	0	0	0	1	0	26	53	241	17	0	1	0	339
15														
Female	0	0	7	52	6	9	82	11	119	17	0	28	0	331
Male	0	0	0	2	2	0	17	30	104	12	0	1	0	168
16														
Female	0	0	10	76	8	10	53	18	145	22	0	25	0	367
Male	1	0	3	2	4	0	11	29	113	16	0	3	0	182
17														
Female	2	0	1	57	8	6	52	23	142	22	0	26	0	339
Male	0	0	0	1	2	0	8	28	96	13	0	2	0	150
18-19														
Female	1	0	10	60	0	9	25	62	320	39	0	0	0	526
Male	0	1	3	0	5	0	6	78	224	17	0	0	0	334
20-24														
Female	1	1	19	94	9	12	29	202	858	122	0	0	0	1,347
Male	8	1	5	0	3	0	5	201	621	47	0	0	0	891
25-29														
Female	2	0	18	67	6	7	27	209	935	137	1	0	0	1,409
Male	1	0	7	1	4	1	2	212	679	47	1	0	0	955
30-34														
Female	1	0	12	47	2	4	14	200	792	107	1	0	0	1,180
Male	1	0	5	2	3	2	4	173	634	49	0	0	0	873
35-39														
Female	1	1	21	32	3	4	9	174	781	141	0	0	0	1,167
Male	2	0	4	0	0	0	1	162	551	44	0	0	0	764
40-44														
Female	0	0	13	31	2	2	7	120	550	74	2	0	0	801
Male	1	0	7	1	4	0	1	152	433	57	0	0	0	656
45-49														
Female	1	0	7		1	1	4	86	394	63	0	0	0	567
Male	0	0	0	0	0	0	0	125	341	53	0	0	0	519
50-54														
Female	0	0	6	13	3	2	9	49	303	54	0	0	0	439
Male	0	0	2	0	1	0	0	64	289	40	1	0	0	397
55-59														
Female	0	0	4		1	2	0	58	254	44	0	0	0	371
Male	0	0	0	0	1	0	0	88	213	40	1	0	0	343
60 & Over														
Female	4	1	7		2	1	11	62	312	47	1	0	0	452
Male	4	0	2	0	0	0	1	95	335	51	1	0	0	489
Unk Age														
Female	0	0	0		0	0	0	2	12	12	0	0	0	28
Male	0	0	0	0	0	0	0	10	18	8	0	0	0	36
Total														
Female	13	4	162	655	66	103	793	1,372	6,491	967	5	103	0	10,734
Male	18	2	53	10	57	14	223	1,603	5,443	549	4	7	0	7,983
Unknown Gender	0	0	1	0	0	0	6	17	47	18	0	0	0	89

................

Victim Injury by Type

Up to five different types of injuries can be entered for each victim

Offense	Apparent Broken Bones	Possible Internal Injury	Severe Laceration	Apparent Minor Injury	Other Major Injury	Loss of Teeth	Uncon- sciousness
Rape	1	37	1	104	8	0	8
Sodomy	0	6	2	16	1	0	2
Sexual Assault w/Object	0	3	0	19	1	0	0
Fondling	1	27	0	60	2	0	0
Aggravated Assault	151	233	266	880	236	41	127
Simple Assault	0	0	0	5,621	0	0	0
Kidnapping	2	10	5	68	5	0	2
Human Trafficking	0	0	0	0	0	0	0
Total	155	316	274	6,768	253	41	139

Type of Weapon Used in Commission of Crime

Up to three different types of weapons can be entered for each offense

Offense	Firearm	Handgun	Shotgun	Other Firearm	Knife	Blunt Object	Personal Weapons	Others	Asphy- xiation
Murder	2	12	5	0	4	0	0	5	0
Negligent Manslaughter	0	1	0	0	0	0	0	5	0
Rape	0	3	1	0	2	1	595	51	0
Sodomy	0	2	0	0	0	1	107	8	0
Sexual Assault w/Object	0	1	0	0	0	5	94	10	0
Fondling	0	1	1	0	0	2	779	77	0
Aggravated Assault	72	286	57	14	431	256	1,042	396	123
Simple Assault	0	0	0	0	0	0	9,031	863	0
Intimidation	0	0	0	0	0	0	0	0	0
Kidnapping	2	8	3	0	8	2	110	18	0
Incest	0	0	0	0	0	0	0	0	0
Statutory Rape	0	0	0	0	0	0	0	0	0
Human Trafficking	0	0	0	0	0	0	0	0	0
Total	76	314	67	14	445	267	11,758	1,433	123

Idaho Victims by Race/Ethnicity

Offense	White	Black / African American	American Indian / Alaska Native	Asian	Unk	Hispanic / Latino	Not Hispanic / Latino	Unk
Murder	27	1	1	0	2	8	20	3
Negligent Manslaughter	4	0	0	0	2	0	4	2
Rape	569	10	1	4	81	45	528	92
Sodomy	105	0	3	0	15	9	96	18
Sexual Assault w/Object	94	4	0	1	18	11	89	17
Fondling	818	13	6	6	179	94	720	208
Aggravated Assault	2,529	69	39	21	334	322	2,299	371
Simple Assault	10,124	239	177	69	1,372	1,293	9,304	1,384
Intimidation	1,287	19	5	10	213	120	1,195	219
Kidnapping	175	5	2	2	32	27	163	26
Incest	9	0	0	0	0	0	9	0
Statutory Rape	93	3	1	0	13	12	80	18
Human Trafficking	0	0	0	0	0	0	0	0
Total	15,834	363	235	113	2,261	1,941	14,507	2,358

Relationship of Victim to Offender(s) by Offense

Count represents the victim's relationship to single or multiple offenders within each incident

Relationship	Murder	Negligent Man- slaughter	Rape	Sodomy	Sexual Assault w/Object	Fondling	Aggra- vated Assault	Simple Assault	Intimi- dation	Kidnap	Incest	Statutory Rape	Human Traffi- cking	Total
Acquaintance	16	0	218	52	53	229	652	2,149	344	35	0	33	0	3,781
Babysittee	0	0	2	0	0	14	1	24	0	0	0	0	0	41
Boyfriend/ Girlfriend	4	0	101	6	8	36	508	2,277	221	53	0	41	0	3,255
Child	1	2	27	3	6	135	142	842	30	24	2	1	0	1,215
Child of Boyfriend/ Girlfriend	0	0	3	6	2	20	13	62	1	1	0	1	0	109
CommonLaw Spouse	0	0	0	0	0	0	37	122	6	1	0	0	0	166
Employee	2	0	4	0	1	1	4	58	3	1	0	0	0	74
Employer	0	0	0	0	0	1	5	26	2	0	0	0	0	34
ExSpouse	0	0	6	0	2	0	40	234	94	16	0	0	0	392
Friend	3	0	68	9	14	71	103	338	61	4	0	14	0	685
Grandchild	0	0	4	2	0	47	3	28	2	1	0	0	0	87
Grandparent	0	0	0	0	0	0	4	53	4	1	0	0	0	62
Inlaw	0	1	2	0	0	0	32	101	12	1	0	1	0	150
Neighbor	1	0	5	2	0	19	62	185	66	1	0	0	0	341
Other Family Member	1	0	14	4	5	95	28	244	24	4	0	4	0	423
Otherwise Known	1	0	49	9	9	117	377	1,452	244	30	0	6	0	2,294
Parent	1	0	1	0	0	1	100	667	35	6	2	0	0	813
Sibling	0	0	14	12	7	61	86	351	13	1	4	1	0	550
Spouse	3	1	21	5	3	4	281	1,623	90	27	0	0	0	2,058
Stepchild	0	0	6	2	4	45	11	133	4	6	0	0	0	211
Stepparent	0	0	0	0	0	9	19	95	5	1	0	0	0	129
Stepsibling	0	0	7	1	2	29	2	14	0	0	0	1	0	56
Stranger	6	2	47	4	2	39	506	1,163	169	28	0	5	0	1,971
Homosexual Relationship	0	0	0	1	1	0	12	78	2	1	0	0	0	95
Relationship Unknown	6	1	104	13	13	125	436	914	240	24	0	10	0	1,886
Victim Was Offender	0	0	0	0	0	18	170	1,970	33	0	8	0	0	2,199

2018 Idaho Statewide Crime Profile

Relational Category

Intimate Part	ner Violence	
<u>2017</u>	<u>2018</u>	up
5,774	5,966	3.3%

Data counts indicate those relationships in which two individuals now have or have had an intimate relationship with one another.

Violence Aga	inst Children	
<u>2017</u>	<u>2018</u>	up
1,647	1,663	1%

Data counts indicate those relationships in which the offender is identified as having a parental, guardian, or caretaker role with the victim.

	Violence	Family
up	<u>2018</u>	<u>2017</u>
1.2%	2,183	2,158

Data counts indicate those relationships in which the victim and the offender are related by blood or marriage. Excluded are those relationships listed in another category.

Other Relation	onal Violence	
<u>2017</u>	<u>2018</u>	up
7,007	7,209	2.9%

Data counts indicate those relationships that are not classified under the other categories listed above.

Intimate Partner Violence							
Victim Type	Reported	<u>Distribution</u>					
Boy/Girlfriend	3,255	54.6%					
Spouse	2,058	34.5%					
Ex-Spouse	392	6.6%					
Common-law Spouse	166	2.8%					
Homosexual Relationship	95	1.6%					

Violence Against Children						
Victim Type	Reported	<u>Distribution</u>				
Child	1,215	73.1%				
Stepchild	211	12.7%				
Child of Boy/Girlfriend	109	6.6%				
Grandchild	87	5.2%				
Babysittee	41	2.5%				

Family Violence				
Victim Type	Reported	Distribution		
Parent	813	37.2%		
Sibling	550	25.2%		
Other Family	423	19.4%		
Stepparent	129	5.9%		
In-Law	150	6.9%		
Stepsibling	56	2.6%		
Grandparent	62	2.8%		

Other Relational Violence				
Victim Type	Reported	<u>Distribution</u>		
Acquaintance	3,781	52.4%		
Otherwise Known	2,294	31.8%		
Friend	685	9.5%		
Neighbor	341	4.7%		
Employee/Employer	108	1.5%		

Murder

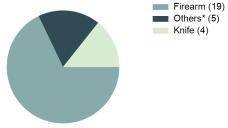
- The willful killing of one human being by another -

The classification of this offense is based solely on police investigation as opposed to the determination of a court, medical examiner, coroner, jury, or other judicial body. Deaths caused by negligence, suicide, accident, or justifiable homicide are not included in the offense of murder. Attempts and assaults to murder are classified as aggravated assaults and not as murder.

Murder Offenses Reported 31 Changes from 2017 -18.42% Rate per 100,000* 1.77 **Total Arrests** 17

Top Locations of Murder			
Residence/Home	58.06%		
Highway/Road/Alley/Street/Sidewalk	32.26%		
Hotel/Motel/Etc.	3.23%		
Field/Woods	3.23%		
Lake/Waterway/Beach	3.23%		

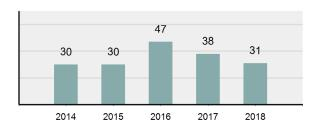
Type of Weapons Used



*Others: Blunt Object, Motor Vehicle, Poison, Explosives, Fire/Incendiary Device, Drugs/Narcotics/Sleeping Pills, Asphyxiation, Others, Unknown

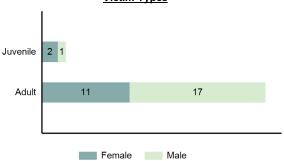
Arrestee Information				
	Ad	lult	Juve	enile
Race	Male	Female	Male	Female
White	11	3	2	0
Black	0	0	0	0
Indian	1	0	o	0
Asian	0	0	o	0
Unknown	o	0	o	0
Ethnicity				
Non-Hispanic	8	3	1	0
Hispanic	2	0	1	0
Unknown	2	0	0	0

Murder Count - 5 Year Trend



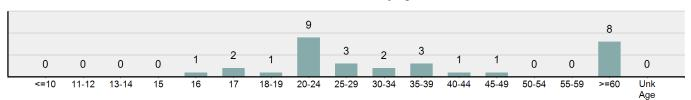
Top Relationships of Victim to Offender(s)			
Acquaintance	35.56%		
Relationship Unknown	13.33%		
Stranger	13.33%		
Boyfriend/Girlfriend	8.89%		
Friend	6.67%		

Victim Types



Top Murder Circumstance	es.
Argument	32.26%
Other Circumstances	32.26%
Unknown Circumstances	22.58%
Lovers' Quarrel	9.68%
Gangland (Organized Crime Involvement)	3.23%

Victim Count of Murder by Age



Negligent Manslaughter

- The killing of another person through negligence. This offense does not include Vehicular Manslaughter -

Negligent Manslaughter Offenses Reported 6 Changes from 2017 -33.33% Rate per 100,000* 0.34 Total Arrests 1

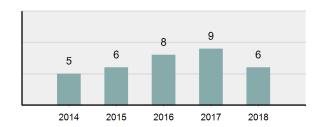
Top Locations of Negligent Manslaughter Highway/Road/Alley/Street/Sidewalk 50.00% Residence/Home 16.67% Drug Store/Doctor's Office/Hospital 16.67% Department/Discount Store 16.67%

Type of Weapons Used Others* (5) Firearm (1)

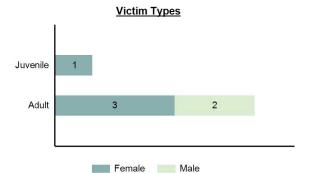
*Others: Blunt Object, Motor Vehicle, Poison, Explosives, Fire/Incendiary Device, Drugs/Narcotics/Sleeping Pills, Asphyxiation, Others, Unknown

Arrestee Information				
_	Ad	ult	Juve	enile
Race	Male	Female	Male	Female
White	0	0	0	0
Black	0	0	0	0
Indian	0	0	0	0
Asian	0	0	0	0
Unknown	1	0	0	0
Ethnicity				
Non-Hispanic	o	0	0	0
Hispanic	0	0	o	0
Unknown	1	0	0	0

Negligent Manslaughter Count - 5 Year Trend



Top Relationships of Victim to Offender(s)		
Stranger	28.57%	
Child	28.57%	
Spouse	14.29%	
Relationship Unknown	14.29%	
In-law	14.29%	

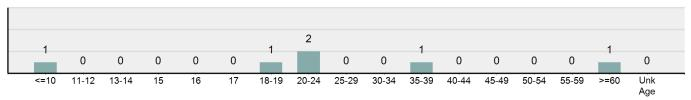


Top Negligent Manslaughter Circumstances

Other Negligent Killing 83.33%

Gun-Cleaning Accident 16.67%

Victim Count of Negligent Manslaughter by Age



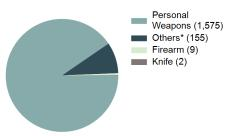
Non-Consensual Sex Offenses

- Any sexual act directed against another person, forcible and/or against that person's will; or not forcible or against the person's will where the victim is incapable of giving consent -

Non-Consensual Sex Offenses Offenses Reported 1,927 Changes from 2017 14.91% Rate per 100,000* 109.79 Total Arrests 351

Top Locations of Non-Consensual Sex Offenses			
Residence/Home	73.85%		
School/College	4.46%		
Other/Unknown	3.79%		
Highway/Road/Alley/Street/Sidewalk	3.63%		
Hotel/Motel/Etc.	3.06%		

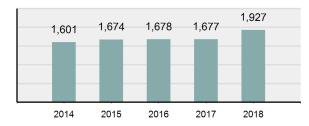
Type of Weapons Used



*Others: Blunt Object, Motor Vehicle, Poison, Explosives, Fire/Incendiary Device, Drugs/Narcotics/Sleeping Pills, Asphyxiation, Others, Unknown

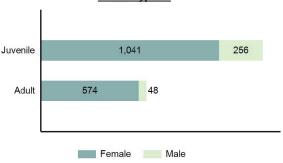
Arrestee Information				
	Ad	ult	Juve	enile
Race	Male	Female	Male	Female
White	211	8	75	12
Black	6	0	7	0
Indian	2	0	o	0
Asian	4	1	0	0
Unknown	8	1	14	2
Ethnicity				
Non-Hispanic	189	9	76	12
Hispanic	29	0	5	0
Unknown	13	1	15	2

Non-Consensual Sex Offenses Count - 5 Year Trend



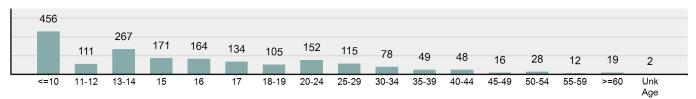
Top Relationships of Victim to Offender(s)			
Acquaintance	27.92%		
Otherwise Known	9.31%		
Child	8.65%		
Friend	8.19%		
Boyfriend/Girlfriend	7.64%		

Victim Types**



Top Types Of Injury	
Apparent Minor Injury	10.28%
Possible Internal Injury	3.77%
Other Major Injury	0.62%
Unconsciousness	0.52%
Severe Laceration	0.15%

Victim Count of Non-Consensual Sex Offenses by Age



^{**}Does not include 8 victims whose gender or age is unknown.

Rape

- The carnal knowledge of a person, forcible and/or against that person's will; or not forcible or against the person's will where the victim is incapable of giving consent -

Attempts to rape are included in this category. Statutory rape (without force) is not included, having a classification of its own.

Rape Offenses Reported 665 Changes from 2017 17.08% Rate per 100,000* 37.89 Total Arrests 112

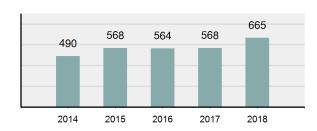
Top Locations of Rape			
Residence/Home	73.68%		
Hotel/Motel/Etc.	4.81%		
Highway/Road/Alley/Street/Sidewalk 4.0			
Other/Unknown	3.76%		
Field/Woods	3.01%		

Type of Weapons Used Personal Weapons (595) Others* (52) Firearm (4) Knife (2)

*Others: Blunt Object, Motor Vehicle, Poison, Explosives, Fire/Incendiary Device, Drugs/Narcotics/Sleeping Pills, Asphyxiation, Others, Unknown

Arrestee Information				
	Ad	ult	Juve	enile
Race	Male	Female	Male	Female
White	79	1	22	0
Black	3	0	1	0
Indian	0	0	0	0
Asian	2	0	0	0
Unknown	4	0	0	0
Ethnicity	İ			
Non-Hispanic	73	1	20	0
Hispanic	10	0	2	0
Unknown	5	0	1	0

Rape Count - 5 Year Trend



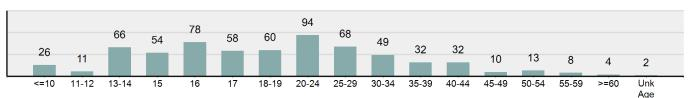
Top Relationships of Victim to Offender(s)			
Acquaintance	33.23%		
Boyfriend/Girlfriend	15.40%		
Friend	10.37%		
Relationship Unknown	8.69%		
Otherwise Known	7.47%		
	Acquaintance Boyfriend/Girlfriend Friend Relationship Unknown		

Victim Types



Top Types Of Injury	
Apparent Minor Injury	15.50%
Possible Internal Injury	5.51%
Other Major Injury	1.19%
Unconsciousness	1.19%
Apparent Broken Bones	0.15%
Severe Laceration	0.15%

Victim Count of Rape by Age



*Population Base: 1,755,263
**Does not include 2 victims whose gender or age is unknown.

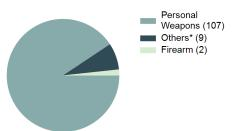
Sodomy

- The oral or anal sexual intercourse with another person, forcible and/or against that person's will; or not forcible or against the person's will where the victim is incapable of giving consent -

Sodomy Offenses Reported 123 Changes from 2017 25.51% Rate per 100,000* 7.01 Total Arrests 18

Top Locations of Sodomy			
Residence/Home	69.92%		
Hotel/Motel/Etc.	8.13%		
Jail/Prison/Penitentiary/Corrections Facility	4.88%		
Field/Woods	4.07%		
Highway/Road/Alley/Street/Sidewalk	4.07%		

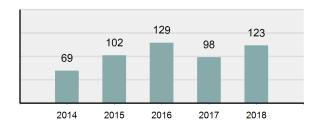
Type of Weapons Used



*Others: Blunt Object, Motor Vehicle, Poison, Explosives, Fire/Incendiary Device, Drugs/Narcotics/Sleeping Pills, Asphyxiation, Others, Unknown

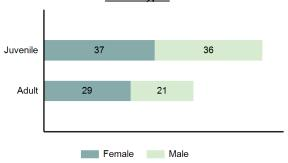
Arrestee Information				
	Ad	lult	Juve	enile
<u>Race</u>	Male	Female	Male	Female
White	8	0	4	1
Black	0	0	0	0
Indian	o	0	0	0
Asian	0	0	0	0
Unknown	О	0	4	1
Ethnicity	İ			
Non-Hispanic	7	0	4	1
Hispanic	1	0	О	0
Unknown	o	0	4	1
	•		•	

Sodomy Count - 5 Year Trend



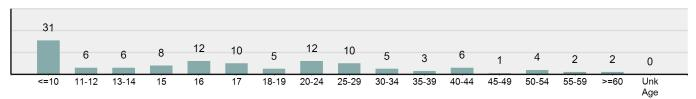
Top Relationships of Victim to Offender(s)			
Acquaintance	40.63%		
Sibling	9.38%		
Relationship Unknown	7.81%		
Friend	7.03%		
Otherwise Known	7.03%		

Victim Types



Top Types Of Injury			
Apparent Minor Injury	12.80%		
Possible Internal Injury	4.80%		
Severe Laceration	1.60%		
Unconsciousness	1.60%		
Other Major Injury	0.80%		

Victim Count of Sodomy by Age



Sexual Assault with an Object

- To use an object or instrument (anything other than the offender's genitalia) to unlawfully penetrate the genital or anal opening of the body of another person, forcible and/or against that person's will; or not forcible or against the person's will where the victim is incapable of giving consent -

Sexual Assault with an Object Offenses Reported 117 Changes from 2017 10.38% Rate per 100,000* 6.67 Total Arrests 21

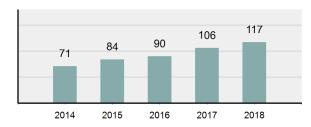
Top Locations of Sexual Assault with an Object			
Residence/Home	70.09%		
School/College	8.55%		
Hotel/Motel/Etc.	5.98%		
Highway/Road/Alley/Street/Sidewalk	5.13%		
Jail/Prison/Penitentiary/Corrections Facility	2.56%		

Type of Weapons Used Personal Weapons (94) Others* (15) Firearm (1)

*Others: Blunt Object, Motor Vehicle, Poison, Explosives, Fire/Incendiary Device, Drugs/Narcotics/Sleeping Pills, Asphyxiation, Others, Unknown

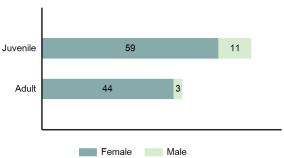
Arrestee Information				
	Ad	ult	Juve	enile
Race	Male	Female	Male	Female
White	5	0	7	4
Black	3	0	1	0
Indian	o	0	О	0
Asian	0	0	0	0
Unknown	О	0	1	0
Ethnicity	İ			
Non-Hispanic	7	0	8	4
Hispanic	1	0	0	0
Unknown	О	0	1	0

Sexual Assault with an Object Count - 5 Year Trend



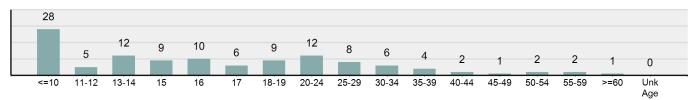
Top Relationships of Victim to Offender(s)			
Acquaintance	41.41%		
Friend	10.94%		
Relationship Unknown	7.03%		
Otherwise Known	7.03%		
Boyfriend/Girlfriend	6.25%		

Victim Types



Top Types Of Injury				
Apparent Minor Injury	16.24%			
Possible Internal Injury	2.56%			
Other Major Injury	0.85%			

Victim Count of Sexual Assault with an Object by Age



Fondling

- The touching of the private body parts of another person for the purpose of sexual gratification, forcible and/or against that person's will; or not forcible or against the person's will where the victim is incapable of giving consent -

This offense is an element of rape, sodomy, and sexual assault with an object; therefore, only reported when it is the sole sex offense committed against a victim.

Fondling Offenses Reported 1,022 Changes from 2017 12.93% Rate per 100,000* 58.22 Total Arrests 200

Top Locations of Fondling			
Residence/Home	74.85%		
School/College	5.87%		
Other/Unknown	4.21%		
Highway/Road/Alley/Street/Sidewalk	3.13%		
Field/Woods	2.84%		

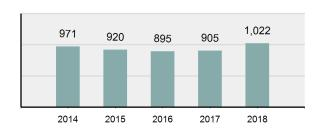
Type of Weapons Used Personal Weapons (779) Others* (79) Firearm (2)

	Arr	estee Inform	ation	
	Adult		Juve	enile
Race	Male	Female	Male	Female
White	119	7	42	7
Black	0	0	5	0
Indian	2	0	0	0
Asian	2	1	0	0
Unknown	4	1	9	1
Ethnicity	İ			
Non-Hispanic	102	8	44	7
Hispanic	17	0	3	0
Unknown	8	1	9	1

*Others: Blunt Object, Motor Vehicle, Poison, Explosives, Fire/Incendiary

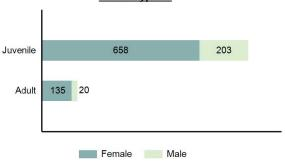
Device, Drugs/Narcotics/Sleeping Pills, Asphyxiation, Others, Unknown

Fondling Count - 5 Year Trend




Top Relationships of Victim to Offender(s)		
Acquaintance	21.50%	
Child	12.68%	
Otherwise Known	10.99%	
Other Family Member	8.92%	
Relationship Unknown	6.95%	

Victim Types**



Top Types Of Injury		
Apparent Minor Injury	5.87%	
Possible Internal Injury	2.64%	
Other Major Injury	0.20%	
Apparent Broken Bones	0.10%	

Victim Count of Fondling by Age



*Population Base: 1,755,263
**Does not include 6 victims whose gender or age is unknown.

Kidnapping

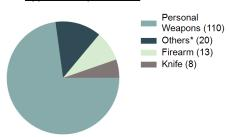
- The unlawful seizure, transportation, and/or detention of a person against his/her will, or a minor without the consent of his/her parent(s) or legal guardian -

Although the object of a kidnapping may be to obtain money or property, kidnapping is a crime against persons. This offense includes not only kidnapping and abduction, but hostage taking as well. This category is intended to capture information on only the persons actually kidnapped or abducted, not those persons or organizations paying ransoms. Therefore, for each offense of kidnapping, the victims are only the persons taken or detained against their will.

Kidnapping	
Offenses Reported	216
Changes from 2017	16.76%
Rate per 100,000*	12.31
Total Arrests	62

Top Locations of Kidnapping		
Residence/Home	67.59%	
Highway/Road/Alley/Street/Sidewalk	11.57%	
Other/Unknown	5.09%	
Field/Woods 2.78		
School/College	2.31%	

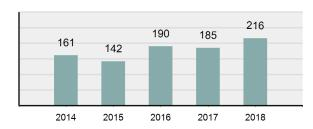
Type of Weapons Used



*Others: Blunt Object, Motor Vehicle, Poison, Explosives, Fire/Incendiary Device, Drugs/Narcotics/Sleeping Pills, Asphyxiation, Others, Unknown

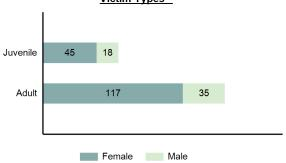
Arrestee Information				
	Adult		Juve	enile
<u>Race</u>	Male	Female	Male	Female
White	47	6	3	0
Black	3	1	0	0
Indian	0	0	o	0
Asian	0	0	0	0
Unknown	2	0	o	0
Ethnicity				
Non-Hispanic	42	7	2	0
Hispanic	7	0	1	0
Unknown	3	0	o	0

Kidnapping Count - 5 Year Trend



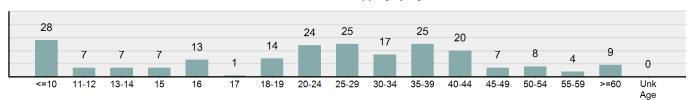
Top Relationships of Victim to Of	fender(s)
Boyfriend/Girlfriend	20.46%
Acquaintance	13.51%
Otherwise Known	11.58%
Stranger	10.81%
Spouse	10.42%

Victim Types**



Top Types Of Injury	,
Apparent Minor Injury	30.22%
Possible Internal Injury	4.44%
Other Major Injury	2.22%
Severe Laceration	2.22%
Apparent Broken Bones	0.89%
Unconsciousness	0.89%

Victim Count of Kidnapping by Age



^{**}Does not include 1 victims whose gender or age is unknown.

Aggravated Assault

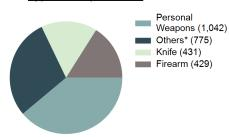
- An unlawful attack by one person upon another wherein the offender uses a weapon or displays it in a threatening manner, or the victim suffers obvious severe or aggravated bodily injury involving apparent broken bones, loss of teeth, possible internal injury, severe laceration, or loss of consciousness -

It is not necessary that a victim sustain an injury from an aggravated assault when the weapon used has the potential to cause serious personal injury. Attempted murders are included in this category

Aggravated Assault Offenses Reported 2,992 Changes from 2017 -0.80% Rate per 100,000* 170.46 Total Arrests 1,433

Top Locations of Aggravated Assault		
Residence/Home	58.12%	
Highway/Road/Alley/Street/Sidewalk	16.51%	
Bar/Nightclub	3.61%	
Parking/Drop Lot/Garage	3.14%	
Field/Woods	2.47%	

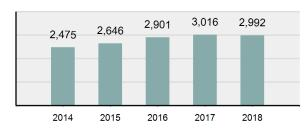
Type of Weapons Used



*Others: Blunt Object, Motor Vehicle, Poison, Explosives, Fire/Incendiary Device, Drugs/Narcotics/Sleeping Pills, Asphyxiation, Others, Unknown

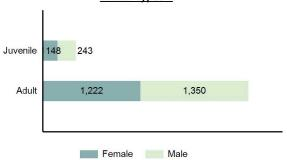
Arrestee Information				
_	Adult		Juve	enile
<u>Race</u>	Male	Female	Male	Female
White	1,013	179	85	17
Black	34	2	7	3
Indian	21	2	0	1
Asian	8	5	0	1
Unknown	30	12	11	2
Ethnicity				
Non-Hispanic	879	159	76	17
Hispanic	171	26	15	4
Unknown	56	15	12	3

Aggravated Assault Count - 5 Year Trend



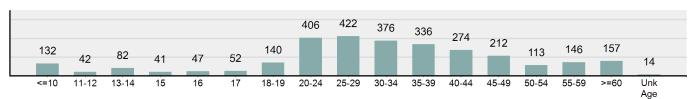
Top Relationships of Victim to Offender(s)		
Acquaintance	18.43%	
Boyfriend/Girlfriend	14.36%	
Stranger	14.31%	
Otherwise Known	10.66%	
Relationship Unknown	9.58%	

Victim Types**



Top Types Of Injury	
Apparent Minor Injury	26.67%
Severe Laceration	8.06%
Other Major Injury	7.15%
Possible Internal Injury	7.06%
Apparent Broken Bones	4.58%

Victim Count of Aggravated Assault by Age



^{**}Does not include 29 victims whose gender or age is unknown.

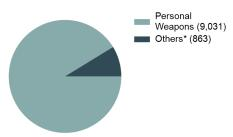
Simple Assault

An unlawful physical attack by one person upon another where neither the offender displays a weapon, nor the victim suffers obvious severe or aggravated bodily injury involving apparent broken bones, loss of teeth, possible internal injury, severe laceration, or loss of consciousness -

Simple Assault Offenses Reported 11,981 Changes from 2017 1.17% Rate per 100,000* 682.58 Total Arrests 4,696

Top Locations of Simple Assault	
Residence/Home	64.71%
Highway/Road/Alley/Street/Sidewalk	8.31%
School/College	4.58%
Bar/Nightclub	3.57%
Parking/Drop Lot/Garage	2.27%

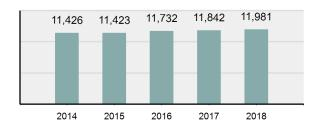
Type of Weapons Used



*Others: Blunt Object, Motor Vehicle, Poison, Explosives, Fire/Incendiary Device, Drugs/Narcotics/Sleeping Pills, Asphyxiation, Others, Unknown

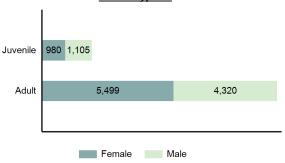
Arrestee Information				
	Ad	ult	Juve	enile
<u>Race</u>	Male	Female	Male	Female
White	2,454	1,016	416	207
Black	90	22	21	19
Indian	63	32	12	15
Asian	22	12	10	3
Unknown	129	83	43	27
Ethnicity				
Non-Hispanic	2,200	938	392	202
Hispanic	394	132	64	38
Unknown	164	95	46	31
]		1	-

Simple Assault Count - 5 Year Trend



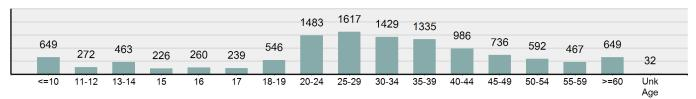
Top Relationships of Victim to Off	ender(s)
Boyfriend/Girlfriend	15.16%
Acquaintance	14.30%
Victim Was Offender	13.11%
Spouse	10.80%
Otherwise Known	9.67%

Victim Types**





Victim Count of Simple Assault by Age



^{**}Does not include 77 victims whose gender or age is unknown.

Intimidation

- To unlawfully place another person in reasonable fear of bodily harm through the use of threatening words and/or other conduct, but without displaying a weapon or subjecting the victim to actual physical attack -

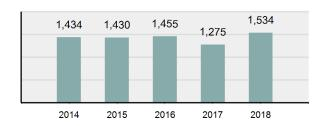
Intimidation can be made in person, by telephone, or in writing. Stalking incidents and bomb threats are included in this category.

Intimidation Offenses Reported 1,534 Changes from 2017 20.31% Rate per 100,000* 87.39 Total Arrests 321

Top Locations of Intimidation	
Residence/Home	56.06%
School/College	8.21%
Highway/Road/Alley/Street/Sidewalk	7.63%
Other/Unknown	4.95%
Jail/Prison/Penitentiary/Corrections Facility	2.80%

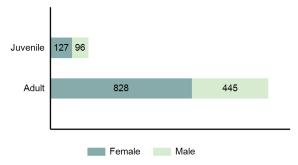
	Arrestee Information			
_	Adult		Juv	enile
Race	Male	Female	Male	Female
White	191	37	50	12
Black	9	0	2	1
Indian	2	1	0	0
Asian	1	0	0	0
Unknown	9	1	3	2
Ethnicity				
Non Hispanic	184	35	45	7
Hispanic	19	1	7	6
Unknown	9	3	3	2
· · · · · · · · · · · · · · · · · · ·	٠,١	ŭ	۱	_

Intimidation Count - 5 Year Trend

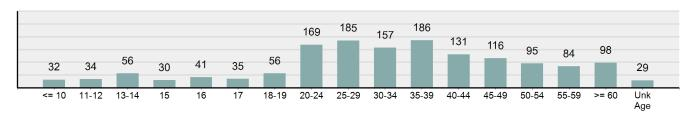


Top Relationships of Victim to Offender(s)		
Acquaintance	21.31%	
Otherwise Known	15.12%	
Boyfriend/Girlfriend	13.69%	
Stranger	10.47%	
Relationship Unknown	9.23%	

Victim Types**



Victim Count by Age



Incest

- Non-forcible sexual intercourse with persons who are related to each other within the degrees wherein marriage is prohibited by law -

Incest Offenses Reported 9 Changes from 2017 -40.00% Rate per 100,000* 0.51 Total Arrests 8

Top Locations of Incest	
Residence/Home	100.00%

	Arrestee Information			
	Adult		Juv	enile
Race	Male	Female	Male	Female
White	8	0	0	0
Black	О	0	0	0
Indian	О	0	0	0
Asian	0	0	0	0
Unknown	0	0	0	0
Ethnicity				
Non Hispanic	8	0	О	0
Hispanic	o	0	О	0
Unknown	0	0	0	0
•	0	0	0	

20 19 15 9

2016

2017

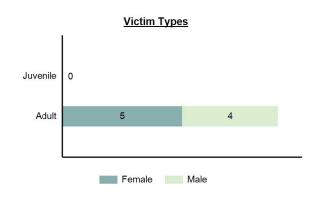
2018

2014

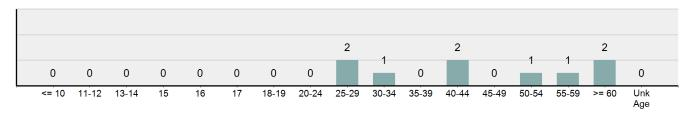
2015

Incest Count - 5 Year Trend

Top Relationships of Victim to Offender(s)		
Sibling	50.00%	
Child	25.00%	
Parent	25.00%	



Victim Count by Age



Statutory Rape

- Non-forcible sexual intercourse with a person who is under the statutory age of consent -

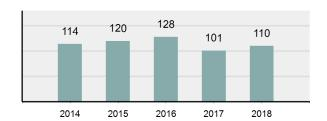
Statutory age of consent in Idaho is 18 years of age.

Statutory Rape Offenses Reported 110 Changes from 2017 8.91% Rate per 100,000* 6.27 Total Arrests 26

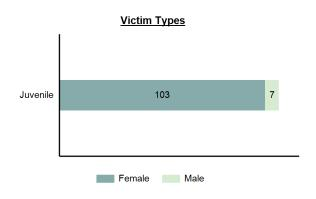
Top Locations of Statutory Rape	
Residence/Home	67.27%
Other/Unknown	10.91%
Hotel/Motel/Etc.	5.45%
Parking/Drop Lot/Garage	4.55%
Highway/Road/Alley/Street/Sidewalk	4.55%

Arrestee Information			
Adult		Juv	enile
Male	Female	Male	Female
23	0	1	0
1	0	0	0
О	0	0	0
0	0	0	0
1	0	0	0
24	0	1	0
О	0	0	0
1	0	0	0
	Male 23 1 0 0 1 1 24 0	Adult Male Female 23 0 1 0 0 0 1 0 24 0 0 0	Adult Juve Male Female Male 23 0 1 1 0 0 0 0 0 0 0 0 1 0 0 24 0 1 0 0 0 0 0 0

Statutory Rape Count - 5 Year Trend



Top Relationships of Victim to Offender(s)	
Boyfriend/Girlfriend	34.75%
Acquaintance	27.97%
Friend	11.86%
Relationship Unknown	8.47%
Otherwise Known	5.08%



Victim Count by Age

