# **BOISE Police Department**

Population: 231,314 County: Ada

Offense Total	12,684
% change from 2018	-5.64%
# of cleared offenses	5,252
Percent Cleared	41.41%
Group "A" Crime Rate per 100,000 population	5,483.46
Summary based reporting crime rate per 100,000 populated is calculated for other state crime comparisons only.	1,901.31
	% change from 2018  # of cleared offenses  Percent Cleared  Group "A" Crime Rate per 100,000 population  Summary based reporting crime rate per 100,000 populated is calculated for other state crime

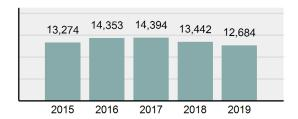
•	Offense Total	12,004
•	% change from 2018	-5.64%
•	# of cleared offenses	5,252
•	Percent Cleared	41.41%
•	Group "A" Crime Rate per 100,000 population	5,483.46
•	Summary based reporting crime rate per 100,000 populated is calculated for other state crime comparisons only.	1,901.31

#### **Arrest Overview**

Offense Overview

•	Arrest Total	6,338
•	% change from 2018	-0.83%
•	Adult Arrest total	5,217
•	Juvenile Arrest total	1,121
•	Arrest Rate per 100,000	2,740.00

## Total Offenses - 5 year trend



6,741	6,795	6,309	6,391	6,338	
2015	2016	2017	2018	2019	

	Offe	nses	Arre	ests
Group "A" Offenses	# Reported	# Cleared	Adult	Juvenile
Murder	4	4	1	0
Negligent Manslaughter	2	0	0	0
Rape	123	39	14	5
Sodomy	49	25	1	7
Sexual Assault w/Obj	30	16	5	4
Fondling	108	56	13	17
Aggravated Assault	411	235	158	26
Simple Assault	1,686	902	444	146
Intimidation	335	128	51	18
Kidnapping	39	16	4	0
Incest	1	0	0	0
Statutory Rape	5	3	2	0
Human Trafficking, Commercial Sex Acts	3	0	0	0
Human Trafficking, Involuntary Servitude	0	0	0	0
Robbery	45	14	11	7
Burglary/Breaking and Entering	478	45	30	21
Larceny/Theft Offenses	3,060	672	411	197
Motor Vehicle Theft	254	49	24	19
Arson	23	5	1	5
Destruction Of Property	1,387	204	77	40
Counterfeiting/Forgery	198	18	8	3
Fraud Offenses	1,268	123	69	11
Embezzlement	30	5	3	0
Extortion/Blackmail	15	1	0	0
Bribery	0	0	0	0
Stolen Property Offenses	61	43	11	3
Drug/Narcotic Violations	1,490	1,303	1167	139
Drug Equipment Violations	1,371	1,248	335	25
Gambling Offenses	0	0	0	0
Pornography/Obscene Material	54	17	5	5
Prostitution Offenses	3	2	0	0
Weapons Law Violations	142	78	32	10
Animal Cruelty	9	1	0	1
Total Group "A"	12,684	5,252	2,877	709

	Arrests	
Group "B" Arrests	Adult	Juvenile
Bad Checks	1	0
Curfew/Loitering/Vagrancy Violations	0	25
Disorderly Conduct	233	56
DUI	774	8
Drunkenness	74	1
Family Offenses, Nonviolent	45	0
Liquor Law Violations	198	43
Peeping Tom	0	0
Trespass of Real Property	168	20
All Other Offenses	847	259
Total Group "B"	2,340	412

# **GARDEN CITY Police Department**

Population: 12,033 County: Ada

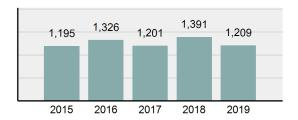
•	Offense Total	1,209
•	% change from 2018	-13.08%
•	# of cleared offenses	573
•	Percent Cleared	47.39%
•	Group "A" Crime Rate per 100,000 population	10,047.37
•	Summary based reporting crime rate per 100,000 populated is calculated for other state crime comparisons only.	3,008.39

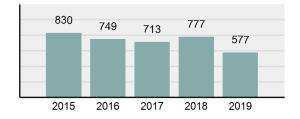
#### **Arrest Overview**

Offense Overview

•	Arrest Total	577
•	% change from 2018	-25.74%
•	Adult Arrest total	540
•	Juvenile Arrest total	37
•	Arrest Rate per 100,000 population	4,795.15

## Total Offenses - 5 year trend





	Offer	nses	Arre	ests
Group "A" Offenses	# Reported	# Cleared	Adult	Juvenile
Murder	0	0	0	0
Negligent Manslaughter	0	0	0	0
Rape	10	4	0	0
Sodomy	0	0	0	0
Sexual Assault w/Obj	0	0	0	0
Fondling	11	2	1	0
Aggravated Assault	49	31	15	0
Simple Assault	280	152	59	4
Intimidation	10	3	1	0
Kidnapping	0	0	0	0
Incest	0	0	0	0
Statutory Rape	4	1	2	0
Human Trafficking, Commercial Sex Acts	0	0	0	0
Human Trafficking, Involuntary Servitude	0	0	0	0
Robbery	4	2	1	0
Burglary/Breaking and Entering	52	10	3	2
Larceny/Theft Offenses	228	61	34	4
Motor Vehicle Theft	15	5	1	0
Arson	4	2	2	0
Destruction Of Property	130	20	6	1
Counterfeiting/Forgery	16	3	1	0
Fraud Offenses	72	12	3	3
Embezzlement	5	1	0	0
Extortion/Blackmail	3	1	0	0
Bribery	0	0	0	0
Stolen Property Offenses	12	7	2	1
Drug/Narcotic Violations	152	134	77	6
Drug Equipment Violations	137	116	53	0
Gambling Offenses	0	0	0	0
Pornography/Obscene Material	4	0	0	0
Prostitution Offenses	0	0	0	0
Weapons Law Violations	11	6	3	0
Animal Cruelty	0	0	0	0
Total Group "A"	1,209	573	264	21

	Arrests	
Group "B" Arrests	Adult	Juvenile
Bad Checks	2	0
Curfew/Loitering/Vagrancy Violations	0	0
Disorderly Conduct	8	0
DUI	52	1
Drunkenness	3	0
Family Offenses, Nonviolent	5	0
Liquor Law Violations	6	0
Peeping Tom	0	0
Trespass of Real Property	12	1
All Other Offenses	188	14
Total Group "B"	276	16

# **MERIDIAN Police Department**

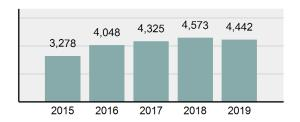
Population: 111,196 County: Ada

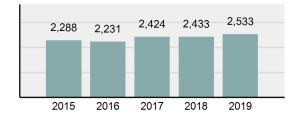
Offens	se Overview	
•	Offense Total	4,442
•	% change from 2018	-2.86%
•	# of cleared offenses	2,217
•	Percent Cleared	49.91%
•	Group "A" Crime Rate per 100,000 population	3,994.75
•	Summary based reporting crime rate per 100,000 populated is calculated for other state crime comparisons only.	1,244.65

Arrost	Overview

•	Arrest Total	2,533
•	% change from 2018	4.11%
•	Adult Arrest total	1,926
•	Juvenile Arrest total	607
•	Arrest Rate per 100,000 population	2,277.96

### Total Offenses - 5 year trend





	Offenses		Arrests	
Group "A" Offenses	# Reported	# Cleared	Adult	Juvenile
Murder	4	4	1	0
Negligent Manslaughter	1	0	0	0
Rape	32	9	0	2
Sodomy	7	0	0	0
Sexual Assault w/Obj	11	6	1	2
Fondling	41	19	4	8
Aggravated Assault	122	84	40	12
Simple Assault	560	270	140	38
Intimidation	112	40	20	8
Kidnapping	19	6	0	0
Incest	0	0	0	0
Statutory Rape	8	3	1	0
Human Trafficking, Commercial Sex Acts	0	0	0	0
Human Trafficking, Involuntary Servitude	0	0	0	0
Robbery	7	2	2	1
Burglary/Breaking and Entering	183	25	9	13
Larceny/Theft Offenses	976	299	177	69
Motor Vehicle Theft	48	11	0	4
Arson	12	5	0	6
Destruction Of Property	282	62	9	16
Counterfeiting/Forgery	61	15	8	0
Fraud Offenses	484	98	57	5
Embezzlement	26	9	5	1
Extortion/Blackmail	9	0	0	0
Bribery	0	0	0	0
Stolen Property Offenses	33	17	6	3
Drug/Narcotic Violations	639	572	446	104
Drug Equipment Violations	673	625	198	17
Gambling Offenses	1	0	0	0
Pornography/Obscene Material	25	4	1	1
Prostitution Offenses	3	0	0	0
Weapons Law Violations	61	32	3	10
Animal Cruelty	2	0	0	0
Total Group "A"	4,442	2,217	1,128	320

	Arrests		
Group "B" Arrests	Adult	Juvenile	
Bad Checks	4	0	
Curfew/Loitering/Vagrancy Violations	5	17	
Disorderly Conduct	32	9	
DUI	460	5	
Drunkenness	8	0	
Family Offenses, Nonviolent	5	0	
Liquor Law Violations	35	34	
Peeping Tom	0	0	
Trespass of Real Property	19	13	
All Other Offenses	230	209	
Total Group "B"	798	287	

# **ADA County Sheriff's Office**

Population: 128,136 County: Ada

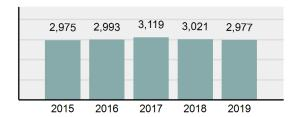
•	Offense Total	2,977
•	% change from 2018	-1.46%
•	# of cleared offenses	1,886
•	Percent Cleared	63.35%
•	Group "A" Crime Rate per 100,000 population	2,323.31
•	Summary based reporting crime rate per 100,000 populated is calculated for other state crime comparisons only.	720.33

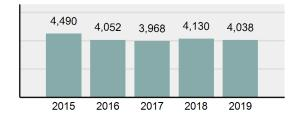
#### **Arrest Overview**

Offense Overview

•	Arrest Total	4,038
•	% change from 2018	-2.23%
•	Adult Arrest total	3,725
•	Juvenile Arrest total	313
•	Arrest Rate per 100,000 population	3,151.34

### Total Offenses - 5 year trend





	Offenses		Arrests	
Group "A" Offenses	# Reported	# Cleared	Adult	Juvenile
Murder	0	0	0	0
Negligent Manslaughter	0	0	0	0
Rape	45	31	15	5
Sodomy	15	11	1	1
Sexual Assault w/Obj	22	19	6	1
Fondling	17	8	3	2
Aggravated Assault	191	161	106	8
Simple Assault	436	341	125	38
Intimidation	113	83	21	10
Kidnapping	10	9	0	0
Incest	0	0	0	0
Statutory Rape	2	2	1	0
Human Trafficking, Commercial Sex Acts	0	0	0	0
Human Trafficking, Involuntary Servitude	0	0	0	0
Robbery	4	3	1	1
Burglary/Breaking and Entering	152	45	23	6
Larceny/Theft Offenses	490	182	62	30
Motor Vehicle Theft	28	13	6	4
Arson	13	8	1	11
Destruction Of Property	237	92	24	18
Counterfeiting/Forgery	21	9	5	0
Fraud Offenses	87	29	8	3
Embezzlement	14	7	6	1
Extortion/Blackmail	3	0	0	0
Bribery	0	0	0	0
Stolen Property Offenses	17	15	4	2
Drug/Narcotic Violations	531	407	358	48
Drug Equipment Violations	488	384	98	7
Gambling Offenses	0	0	0	0
Pornography/Obscene Material	12	7	4	0
Prostitution Offenses	2	1	1	0
Weapons Law Violations	23	18	7	3
Animal Cruelty	4	1	1	0
Total Group "A"	2,977	1,886	887	199

	Arrests		
Group "B" Arrests	Adult	Juvenile	
Bad Checks	0	0	
Curfew/Loitering/Vagrancy Violations	3	9	
Disorderly Conduct	25	7	
DUI	364	5	
Drunkenness	1	0	
Family Offenses, Nonviolent	28	0	
Liquor Law Violations	23	7	
Peeping Tom	0	0	
Trespass of Real Property	19	1	
All Other Offenses	2,375	85	
Total Group "B"	2,838	114	

# **Ada County Total**

Offense Overview

Population: 482,679 County: Ada

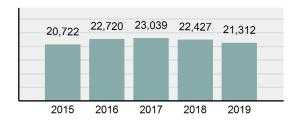
•	Offense Total	21,312
•	% change from 2018	-4.97%
•	# of cleared offenses	9,928
•	Percent Cleared	46.58%
•	Group "A" Crime Rate per 100,000 population	4,415.36
•	Summary based reporting crime rate per 100,000 populated is calculated for other state crime comparisons only.	1,464.12

•	Summary based reporting	1,46
	crime rate per 100,000	
	populated is calculated for	
	other state crime	
	comparisons only.	

#### **Arrest Overview**

•	Arrest Total	13,486
•	% change from 2018	-1.78%
•	Adult Arrest total	11,408
•	Juvenile Arrest total	2,078
•	Arrest Rate per 100,000 population	2,793.99

## Total Offenses - 5 year trend



14,	349 13,8	327 13,4	14 13,73	1 13,486	
_					
20	15 20°	16 201	7 2018	2019	

	Offenses		Arrests	
Group "A" Offenses	# Reported	# Cleared	Adult	Juvenile
Murder	8	8	2	0
Negligent Manslaughter	3	0	0	0
Rape	210	83	29	12
Sodomy	71	36	2	8
Sexual Assault w/Obj	63	41	12	7
Fondling	177	85	21	27
Aggravated Assault	773	511	319	46
Simple Assault	2,962	1,665	768	226
Intimidation	570	254	93	36
Kidnapping	68	31	4	0
Incest	1	0	0	0
Statutory Rape	19	9	6	0
Human Trafficking, Commercial Sex Acts	3	0	0	0
Human Trafficking, Involuntary Servitude	0	0	0	0
Robbery	60	21	15	9
Burglary/Breaking and Entering	865	125	65	42
Larceny/Theft Offenses	4,754	1,214	684	300
Motor Vehicle Theft	345	78	31	27
Arson	52	20	4	22
Destruction Of Property	2,036	378	116	75
Counterfeiting/Forgery	296	45	22	3
Fraud Offenses	1,911	262	137	22
Embezzlement	75	22	14	2
Extortion/Blackmail	30	2	0	0
Bribery	0	0	0	0
Stolen Property Offenses	123	82	23	9
Drug/Narcotic Violations	2,812	2,416	2048	297
Drug Equipment Violations	2,669	2,373	684	49
Gambling Offenses	1	0	0	0
Pornography/Obscene Material	95	28	10	6
Prostitution Offenses	8	3	1	0
Weapons Law Violations	237	134	45	23
Animal Cruelty	15	2	1	1
Total Group "A"	21,312	9,928	5,156	1,249

	Arrests	
Group "B" Arrests	Adult	Juvenile
Bad Checks	7	0
Curfew/Loitering/Vagrancy Violations	8	51
Disorderly Conduct	298	72
DUI	1,650	19
Drunkenness	86	1
Family Offenses, Nonviolent	83	0
Liquor Law Violations	262	84
Peeping Tom	0	0
Trespass of Real Property	218	35
All Other Offenses	3,640	567
Total Group "B"	6,252	829