Agency 2019 Crime Report

211

3,271.16

IDAHO FALLS Police Department

Offense Overview

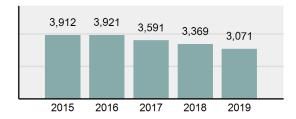
•	Offense Total	3,071
•	% change from 2018	-8.85%
•	# of cleared offenses	1,290
•	Percent Cleared	42.01%
•	Group "A" Crime Rate per 100,000 population	4,946.21
•	Summary based reporting crime rate per 100,000 populated is calculated for other state crime comparisons only.	1,848.99
rest	Overview	
	A	0.004

Arr

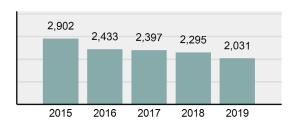
•	Arrest Total	2,031
•	% change from 2018	-11.5%
•	Adult Arrest total	1,820

- Juvenile Arrest total •
- Arrest Rate per 100,000 population

Total Offenses - 5 year trend



Total Arrests - 5 year trend



	(County:	E	Bonneville
	Offenses		Arrests	
Group "A" Offenses	# Reported	# Cleared	Adult	Juvenile
Murder	1	1	1	(
Negligent Manslaughter	0	0	0	(
Rape	35	4	0	
Sodomy	0	0	0	
Sexual Assault w/Obj	2	0	0	
Fondling	60	6	1	
Aggravated Assault	125	89	56	
Simple Assault	395	199	130	3
Intimidation	58	20	11	
Kidnapping	21	5	1	
Incest	0	0	0	
Statutory Rape	2	0	0	
Human Trafficking, Commercial Sex Acts	0	0	0	
Human Trafficking, Involuntary Servitude	0	0	0	
Robbery	14	6	4	
Burglary/Breaking and Entering	269	31	23	
Larceny/Theft Offenses	626	173	132	3
Motor Vehicle Theft	70	15	6	
Arson	8	2	1	
Destruction Of Property	354	62	24	
Counterfeiting/Forgery	49	6	5	
Fraud Offenses	151	12	7	
Embezzlement	1	1	1	
Extortion/Blackmail	1	0	0	
Bribery	0	0	0	
Stolen Property Offenses	16	9	2	
Drug/Narcotic Violations	405	320	222	2
Drug Equipment Violations	357	303	71	
Gambling Offenses	0	0	0	
Pornography/Obscene Material	15	3	1	
Prostitution Offenses	0	0	0	
Weapons Law Violations	36	23	11	
Animal Cruelty	0	0	0	
Total Group "A"	3,071	1,290	710	13

Population:

62,088

	Arrests		
Group "B" Arrests	Adult	Juvenile	
Bad Checks	1	0	
Curfew/Loitering/Vagrancy Violations	0	0	
Disorderly Conduct	62	20	
DUI	171	0	
Drunkenness	4	0	
Family Offenses, Nonviolent	6	0	
Liquor Law Violations	17	1	
Peeping Tom	0	0	
Trespass of Real Property	20	3	
All Other Offenses	829	49	
Total Group "B"	1,110	73	

Agency 2019 Crime Report

BONNEVILLE County Sheriff's Office

Offens

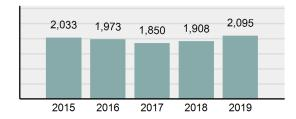
Offense Overview				
•	Offense Total	2,095		
•	% change from 2018	9.8%		
•	# of cleared offenses	851		
•	Percent Cleared	40.62%		
•	Group "A" Crime Rate per 100,000 population	3,681.06		
•	Summary based reporting crime rate per 100,000 populated is calculated for other state crime comparisons only.	1,307.26		
Arrest Overview				
•	Arrest Total	1,554		
•	% change from 2018	0.91%		
•	Adult Arrest total	1,363		

191

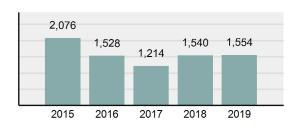
2,730.48

- Juvenile Arrest total •
- Arrest Rate per 100,000 population

Total Offenses - 5 year trend



Total Arrests - 5 year trend



	County:		Bonneville	
	Offenses		Arrests	
Group "A" Offenses	# Reported	# Cleared	Adult	Juvenile
Murder	1	0	0	0
Negligent Manslaughter	1	1	1	0
Rape	14	5	1	1
Sodomy	0	0	0	0
Sexual Assault w/Obj	2	1	0	0
Fondling	60	18	2	0
Aggravated Assault	92	41	25	2
Simple Assault	367	183	47	26
Intimidation	115	28	6	3
Kidnapping	10	1	0	C
Incest	0	0	0	C
Statutory Rape	1	0	0	C
Human Trafficking, Commercial Sex Acts	0	0	0	C
Human Trafficking, Involuntary Servitude	0	0	0	C
Robbery	3	1	0	C
Burglary/Breaking and Entering	158	22	12	2
Larceny/Theft Offenses	425	143	105	29
Motor Vehicle Theft	46	9	2	1
Arson	5	1	0	C
Destruction Of Property	250	60	15	Ş
Counterfeiting/Forgery	23	2	0	(
Fraud Offenses	122	7	3	C
Embezzlement	0	0	0	C
Extortion/Blackmail	2	0	0	C
Bribery	0	0	0	C
Stolen Property Offenses	8	4	2	C
Drug/Narcotic Violations	183	153	102	41
Drug Equipment Violations	173	155	37	ç
Gambling Offenses	0	0	0	C
Pornography/Obscene Material	11	3	0	C
Prostitution Offenses	0	0	0	(
Weapons Law Violations	23	13	3	6
Animal Cruelty	0	0	0	C
Total Group "A"	2,095	851	363	129

Population:

56,913

	Arrests		
Group "B" Arrests	Adult	Juvenile	
Bad Checks	0	0	
Curfew/Loitering/Vagrancy Violations	0	0	
Disorderly Conduct	17	16	
DUI	92	1	
Drunkenness	0	0	
Family Offenses, Nonviolent	3	0	
Liquor Law Violations	9	0	
Peeping Tom	0	0	
Trespass of Real Property	15	2	
All Other Offenses	864	43	
Total Group "B"	1,000	62	

Г

Agency 2019 Crime Report

Bonneville County Total

Offense	Overview
01101100	010111011

Onense Overview				
•	Offense Total	5,166		
•	% change from 2018	-2.1%		
•	# of cleared offenses	2,141		
•	Percent Cleared	41.44%		
•	Group "A" Crime Rate per 100,000 population	4,341.14		
•	Summary based reporting crime rate per 100,000 populated is calculated for other state crime comparisons only.	1,589.90		
Arrest Overview				
•	Arrest Total	3,585		
•	% change from 2018	-6.52%		
•	Adult Arrest total	3,183		

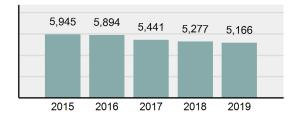
Juvenile Arrest total

402

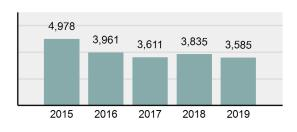
3,012.58

Arrest Rate per 100,000
population

Total Offenses - 5 year trend



Total Arrests - 5 year trend



		opulation:		119,001
		County:	E	Bonneville
	Offe	nses	Arre	ests
Group "A" Offenses	# Reported	# Cleared	Adult	Juvenile
Murder	2	1	1	(
Negligent Manslaughter	1	1	1	(
Rape	49	9	1	
Sodomy	0	0	0	(
Sexual Assault w/Obj	4	1	0	(
Fondling	120	24	3	(
Aggravated Assault	217	130	81	6
Simple Assault	762	382	177	59
Intimidation	173	48	17	6
Kidnapping	31	6	1	(
Incest	0	0	0	(
Statutory Rape	3	0	0	(
Human Trafficking, Commercial Sex Acts	0	0	0	(
Human Trafficking, Involuntary Servitude	0	0	0	(
Robbery	17	7	4	(
Burglary/Breaking and Entering	427	53	35	-
Larceny/Theft Offenses	1,051	316	237	68
Motor Vehicle Theft	116	24	8	2
Arson	13	3	1	
Destruction Of Property	604	122	39	18
Counterfeiting/Forgery	72	8	5	(
Fraud Offenses	273	19	10	(
Embezzlement	1	1	1	(
Extortion/Blackmail	3	0	0	(
Bribery	0	0	0	(
Stolen Property Offenses	24	13	4	(
Drug/Narcotic Violations	588	473	324	69
Drug Equipment Violations	530	458	108	1
Gambling Offenses	0	0	0	(
Pornography/Obscene Material	26	6	1	:
Prostitution Offenses	0	0	0	(
Weapons Law Violations	59	36	14	-
Animal Cruelty	0	0	0	(
Total Group "A"	5,166	2,141	1,073	267

Population:

119,001

	Arrests		
Group "B" Arrests	Adult	Juvenile	
Bad Checks	1	0	
Curfew/Loitering/Vagrancy Violations	0	0	
Disorderly Conduct	79	36	
DUI	263	1	
Drunkenness	4	0	
Family Offenses, Nonviolent	9	0	
Liquor Law Violations	26	1	
Peeping Tom	0	0	
Trespass of Real Property	35	5	
All Other Offenses	1,693	92	
Total Group "B"	2,110	135	

2019 Crime In Idaho