# **CALDWELL Police Department**

Population: 57,940 County: Canyon

•	Offense Total	3,711
•	% change from 2018	-10.41%
•	# of cleared offenses	2,115
•	Percent Cleared	56.99%
•	Group "A" Crime Rate per 100,000 population	6,404.90
•	Summary based reporting crime rate per 100,000 populated is calculated for other state crime comparisons only.	2,102.17

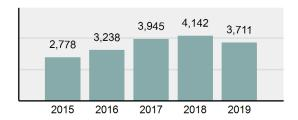
•	Offense Total	3,711
•	% change from 2018	-10.41%
•	# of cleared offenses	2,115
•	Percent Cleared	56.99%
•	Group "A" Crime Rate per 100,000 population	6,404.90
•	Summary based reporting crime rate per 100,000 populated is calculated for other state crime comparisons only.	2,102.17

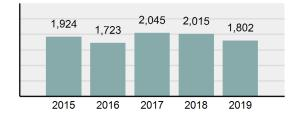
#### **Arrest Overview**

Offense Overview

•	Arrest Total	1,802
•	% change from 2018	-10.57%
•	Adult Arrest total	1,677
•	Juvenile Arrest total	125
•	Arrest Rate per 100,000 population	3,110.11

## Total Offenses - 5 year trend





	Offenses		Arrests	
Group "A" Offenses	# Reported	# Cleared	Adult	Juvenile
Murder	0	0	0	0
Negligent Manslaughter	0	0	0	0
Rape	7	5	0	1
Sodomy	0	0	0	0
Sexual Assault w/Obj	11	10	3	0
Fondling	27	16	0	1
Aggravated Assault	182	137	79	1
Simple Assault	427	352	153	26
Intimidation	21	15	6	1
Kidnapping	6	5	4	1
Incest	0	0	0	0
Statutory Rape	0	0	0	0
Human Trafficking, Commercial Sex Acts	0	0	0	0
Human Trafficking, Involuntary Servitude	0	0	0	0
Robbery	3	2	1	0
Burglary/Breaking and Entering	155	49	53	10
Larceny/Theft Offenses	738	178	130	8
Motor Vehicle Theft	127	24	0	0
Arson	6	1	1	0
Destruction Of Property	473	104	11	6
Counterfeiting/Forgery	45	4	2	0
Fraud Offenses	179	17	3	0
Embezzlement	4	1	0	0
Extortion/Blackmail	1	0	0	0
Bribery	0	0	0	0
Stolen Property Offenses	39	17	7	0
Drug/Narcotic Violations	569	530	330	14
Drug Equipment Violations	638	601	281	24
Gambling Offenses	0	0	0	0
Pornography/Obscene Material	1	1	0	1
Prostitution Offenses	8	7	8	0
Weapons Law Violations	44	39	13	1
Animal Cruelty	0	0	0	0
Total Group "A"	3,711	2,115	1,085	95

	Arrests	
Group "B" Arrests	Adult	Juvenile
Bad Checks	0	0
Curfew/Loitering/Vagrancy Violations	0	0
Disorderly Conduct	137	4
DUI	124	2
Drunkenness	10	1
Family Offenses, Nonviolent	81	5
Liquor Law Violations	6	0
Peeping Tom	0	0
Trespass of Real Property	12	1
All Other Offenses	222	17
Total Group "B"	592	30

# **MIDDLETON Police Department**

Population: 8,395 County: Canyon

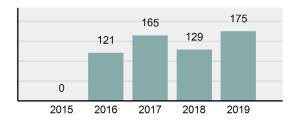
•	Offense Total	175
•	% change from 2018	35.66%
•	# of cleared offenses	17
•	Percent Cleared	9.71%
•	Group "A" Crime Rate per 100,000 population	2,084.57
•	Summary based reporting crime rate per 100,000 populated is calculated for other state crime comparisons only.	1,083.98

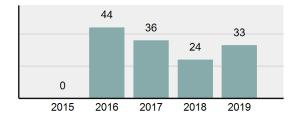
#### **Arrest Overview**

Offense Overview

•	Arrest Total	33
•	% change from 2018	37.5%
•	Adult Arrest total	32
•	Juvenile Arrest total	1
•	Arrest Rate per 100,000 population	393.09

## Total Offenses - 5 year trend





	Offenses		Arrests	
Group "A" Offenses	# Reported	# Cleared	Adult	Juvenile
Murder	0	0	0	0
Negligent Manslaughter	0	0	0	0
Rape	1	0	0	0
Sodomy	0	0	0	0
Sexual Assault w/Obj	0	0	0	0
Fondling	2	0	0	0
Aggravated Assault	10	5	5	0
Simple Assault	21	6	3	0
Intimidation	0	0	0	0
Kidnapping	0	0	0	0
Incest	0	0	0	0
Statutory Rape	0	0	0	0
Human Trafficking, Commercial Sex Acts	0	0	0	0
Human Trafficking, Involuntary Servitude	0	0	0	0
Robbery	0	0	0	0
Burglary/Breaking and Entering	12	0	0	0
Larceny/Theft Offenses	59	0	0	0
Motor Vehicle Theft	9	0	0	0
Arson	0	0	0	0
Destruction Of Property	15	0	0	0
Counterfeiting/Forgery	0	0	0	0
Fraud Offenses	6	0	0	0
Embezzlement	0	0	0	0
Extortion/Blackmail	0	0	0	0
Bribery	0	0	0	0
Stolen Property Offenses	0	0	0	0
Drug/Narcotic Violations	21	3	2	0
Drug Equipment Violations	18	2	0	0
Gambling Offenses	0	0	0	0
Pornography/Obscene Material	0	0	0	0
Prostitution Offenses	0	0	0	0
Weapons Law Violations	1	1	0	0
Animal Cruelty	0	0	0	0
Total Group "A"	175	17	10	0

	Arrests	
Group "B" Arrests	Adult	Juvenile
Bad Checks	0	0
Curfew/Loitering/Vagrancy Violations	0	0
Disorderly Conduct	0	1
DUI	21	0
Drunkenness	1	0
Family Offenses, Nonviolent	0	0
Liquor Law Violations	0	0
Peeping Tom	0	0
Trespass of Real Property	0	0
All Other Offenses	0	0
Total Group "B"	22	1

# **NAMPA Police Department**

Offense Overview

Population: 98,208 County: Canyon

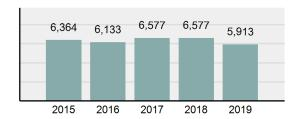
Offense Total	5,913
% change from 2018	-10.1%
# of cleared offenses	2,939
Percent Cleared	49.7%
Group "A" Crime Rate per 100,000 population	6,020.89
Summary based reporting crime rate per 100,000 populated is calculated for other state crime comparisons only.	2,197.38
	% change from 2018  # of cleared offenses  Percent Cleared  Group "A" Crime Rate per 100,000 population  Summary based reporting crime rate per 100,000 populated is calculated for other state crime

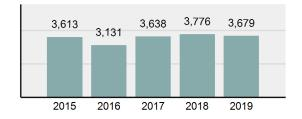
•	Offense Total	5,913
•	% change from 2018	-10.1%
•	# of cleared offenses	2,939
•	Percent Cleared	49.7%
•	Group "A" Crime Rate per 100,000 population	6,020.89
•	Summary based reporting crime rate per 100,000 populated is calculated for other state crime comparisons only.	2,197.38
Arrest Overview		

•	Arrest Total	3,679
•	% change from 2018	-2.57%
•	Adult Arrest total	3,324
•	Juvenile Arrest total	355
•	Arrest Rate per 100,000	3,746.13

population

## Total Offenses - 5 year trend





	Offe	nses	Arre	ests
Group "A" Offenses	# Reported	# Cleared	Adult	Juvenile
Murder	0	0	0	0
Negligent Manslaughter	0	0	0	0
Rape	81	16	3	0
Sodomy	9	1	0	0
Sexual Assault w/Obj	17	0	1	0
Fondling	117	40	13	1
Aggravated Assault	202	150	120	2
Simple Assault	656	413	137	47
Intimidation	89	34	6	1
Kidnapping	15	12	13	0
Incest	0	0	0	0
Statutory Rape	6	2	0	0
Human Trafficking, Commercial Sex Acts	0	0	0	0
Human Trafficking, Involuntary Servitude	0	0	0	0
Robbery	18	10	7	0
Burglary/Breaking and Entering	312	61	39	8
Larceny/Theft Offenses	1,393	340	285	43
Motor Vehicle Theft	144	17	2	4
Arson	8	1	0	0
Destruction Of Property	334	74	33	12
Counterfeiting/Forgery	80	14	4	0
Fraud Offenses	440	43	4	1
Embezzlement	12	5	1	0
Extortion/Blackmail	1	0	0	0
Bribery	0	0	0	0
Stolen Property Offenses	16	10	11	1
Drug/Narcotic Violations	894	784	674	112
Drug Equipment Violations	962	858	254	29
Gambling Offenses	0	0	0	0
Pornography/Obscene Material	21	4	1	1
Prostitution Offenses	5	4	4	0
Weapons Law Violations	81	46	14	11
Animal Cruelty	0	0	0	0
Total Group "A"	5,913	2,939	1,626	273

	Arrests		
Group "B" Arrests	Adult	Juvenile	
Bad Checks	2	0	
Curfew/Loitering/Vagrancy Violations	0	3	
Disorderly Conduct	141	20	
DUI	457	6	
Drunkenness	2	0	
Family Offenses, Nonviolent	87	0	
Liquor Law Violations	30	4	
Peeping Tom	0	0	
Trespass of Real Property	25	1	
All Other Offenses	954	48	
Total Group "B"	1,698	82	

# **PARMA Police Department**

Population: 2,152 County: Canyon

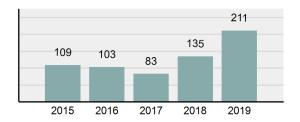
Offense Overview			
•	Offense Total	211	
•	% change from 2018	56.3%	
•	# of cleared offenses	150	
•	Percent Cleared	71.09%	
•	Group "A" Crime Rate per 100,000 population	9,804.83	
•	Summary based reporting crime rate per 100,000 populated is calculated for other state crime comparisons only.	1,858.74	

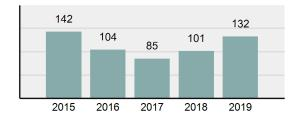
211	
56.3%	
150	
71.09%	
804.83	
858.74	
132	

#### **Arrest Overview**

•	Arrest Total	132
•	% change from 2018	30.69%
•	Adult Arrest total	122
•	Juvenile Arrest total	10
•	Arrest Rate per 100,000 population	6,133.83

## Total Offenses - 5 year trend





	Offer	nses	Arre	ests
Group "A" Offenses	# Reported	# Cleared	Adult	Juvenile
Murder	0	0	0	0
Negligent Manslaughter	0	0	0	0
Rape	0	0	0	0
Sodomy	0	0	0	0
Sexual Assault w/Obj	2	2	0	1
Fondling	0	0	0	0
Aggravated Assault	5	3	2	0
Simple Assault	16	7	5	1
Intimidation	0	0	0	0
Kidnapping	0	0	0	0
Incest	0	0	0	0
Statutory Rape	0	0	0	0
Human Trafficking, Commercial Sex Acts	0	0	0	0
Human Trafficking, Involuntary Servitude	0	0	0	0
Robbery	0	0	0	0
Burglary/Breaking and Entering	4	1	1	0
Larceny/Theft Offenses	26	5	4	1
Motor Vehicle Theft	5	2	1	1
Arson	0	0	0	0
Destruction Of Property	19	5	1	2
Counterfeiting/Forgery	0	0	0	0
Fraud Offenses	0	0	0	0
Embezzlement	0	0	0	0
Extortion/Blackmail	0	0	0	0
Bribery	0	0	0	0
Stolen Property Offenses	0	0	0	0
Drug/Narcotic Violations	63	60	66	1
Drug Equipment Violations	70	64	8	2
Gambling Offenses	0	0	0	0
Pornography/Obscene Material	0	0	0	0
Prostitution Offenses	0	0	0	0
Weapons Law Violations	0	0	0	0
Animal Cruelty	1	1	1	0
Total Group "A"	211	150	89	9

	Arrests		
Group "B" Arrests	Adult	Juvenile	
Bad Checks	0	0	
Curfew/Loitering/Vagrancy Violations	0	0	
Disorderly Conduct	5	0	
DUI	18	0	
Drunkenness	0	0	
Family Offenses, Nonviolent	2	0	
Liquor Law Violations	0	0	
Peeping Tom	0	0	
Trespass of Real Property	0	0	
All Other Offenses	8	1	
Total Group "B"	33	1	

# **WILDER Police Department**

Population: 1,827 County: Canyon

•	Offense Total	45
•	% change from 2018	12.5%
•	# of cleared offenses	0
•	Percent Cleared	0%
•	Group "A" Crime Rate per 100,000 population	2,463.05
•	Summary based reporting crime rate per 100,000 populated is calculated for other state crime comparisons only.	273.67

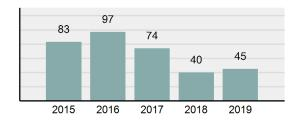
45	
.5%	
0	
0%	
3.05	
3.67	
0	
00%	
0	

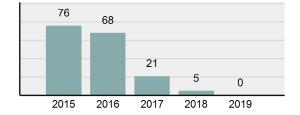
## Arrest Overview

Offense Overview

•	Arrest Total	0
•	% change from 2018	-100%
•	Adult Arrest total	0
•	Juvenile Arrest total	0
•	Arrest Rate per 100,000 population	0.00

## Total Offenses - 5 year trend





	Offer	nses	Arre	ests
Group "A" Offenses	# Reported	# Cleared	Adult	Juvenile
Murder	0	0	0	0
Negligent Manslaughter	0	0	0	0
Rape	0	0	0	0
Sodomy	0	0	0	0
Sexual Assault w/Obj	0	0	0	0
Fondling	1	0	0	0
Aggravated Assault	0	0	0	0
Simple Assault	5	0	0	0
Intimidation	0	0	0	0
Kidnapping	0	0	0	0
Incest	0	0	0	0
Statutory Rape	0	0	0	0
Human Trafficking, Commercial Sex Acts	0	0	0	0
Human Trafficking, Involuntary Servitude	0	0	0	0
Robbery	0	0	0	0
Burglary/Breaking and Entering	0	0	0	0
Larceny/Theft Offenses	2	0	0	0
Motor Vehicle Theft	3	0	0	0
Arson	0	0	0	0
Destruction Of Property	1	0	0	0
Counterfeiting/Forgery	0	0	0	0
Fraud Offenses	1	0	0	0
Embezzlement	0	0	0	0
Extortion/Blackmail	0	0	0	0
Bribery	0	0	0	0
Stolen Property Offenses	1	0	0	0
Drug/Narcotic Violations	12	0	0	0
Drug Equipment Violations	19	0	0	0
Gambling Offenses	0	0	0	0
Pornography/Obscene Material	0	0	0	0
Prostitution Offenses	0	0	0	0
Weapons Law Violations	0	0	0	0
Animal Cruelty	0	0	0	0
Total Group "A"	45	0	0	0

	Arrests		
Group "B" Arrests	Adult	Juvenile	
Bad Checks	0	0	
Curfew/Loitering/Vagrancy Violations	0	0	
Disorderly Conduct	0	0	
DUI	0	0	
Drunkenness	0	0	
Family Offenses, Nonviolent	0	0	
Liquor Law Violations	0	0	
Peeping Tom	0	0	
Trespass of Real Property	0	0	
All Other Offenses	0	0	
Total Group "B"	0	0	

# **CANYON County Sheriff's Office**

Population: 60,676 County: Canyon

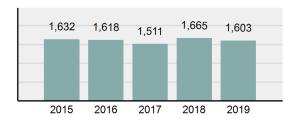
•	Offense Total	1,603
•	% change from 2018	-3.72%
•	# of cleared offenses	874
•	Percent Cleared	54.52%
•	Group "A" Crime Rate per 100,000 population	2,641.90
•	Summary based reporting crime rate per 100,000 populated is calculated for other state crime comparisons only.	929.53

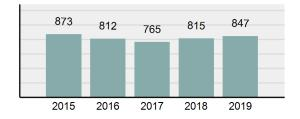
#### **Arrest Overview**

Offense Overview

•	Arrest Total	847
•	% change from 2018	3.93%
•	Adult Arrest total	782
•	Juvenile Arrest total	65
•	Arrest Rate per 100,000 population	1,395.94

## Total Offenses - 5 year trend





	Offenses		Arrests	
Group "A" Offenses	# Reported	# Cleared	Adult	Juvenile
Murder	1	1	1	0
Negligent Manslaughter	0	0	0	0
Rape	13	7	1	0
Sodomy	1	0	0	0
Sexual Assault w/Obj	14	6	2	0
Fondling	34	20	4	0
Aggravated Assault	86	76	31	1
Simple Assault	255	200	101	19
Intimidation	32	22	8	1
Kidnapping	4	2	0	0
Incest	0	0	0	0
Statutory Rape	0	0	0	0
Human Trafficking, Commercial Sex Acts	0	0	0	0
Human Trafficking, Involuntary Servitude	0	0	0	0
Robbery	3	0	0	0
Burglary/Breaking and Entering	143	25	17	1
Larceny/Theft Offenses	220	33	21	2
Motor Vehicle Theft	95	18	4	2
Arson	3	0	0	0
Destruction Of Property	149	41	14	2
Counterfeiting/Forgery	12	4	1	0
Fraud Offenses	79	4	1	0
Embezzlement	1	1	0	0
Extortion/Blackmail	1	0	0	0
Bribery	0	0	0	0
Stolen Property Offenses	7	6	3	0
Drug/Narcotic Violations	246	223	182	9
Drug Equipment Violations	185	173	44	4
Gambling Offenses	0	0	0	0
Pornography/Obscene Material	6	4	1	0
Prostitution Offenses	0	0	0	0
Weapons Law Violations	13	8	1	0
Animal Cruelty	0	0	0	0
Total Group "A"	1,603	874	437	41

	Arrests		
Group "B" Arrests	Adult	Juvenile	
Bad Checks	2	0	
Curfew/Loitering/Vagrancy Violations	0	0	
Disorderly Conduct	21	0	
DUI	194	2	
Drunkenness	1	1	
Family Offenses, Nonviolent	25	0	
Liquor Law Violations	3	0	
Peeping Tom	0	0	
Trespass of Real Property	8	0	
All Other Offenses	91	21	
Total Group "B"	345	24	

# **Canyon County Total**

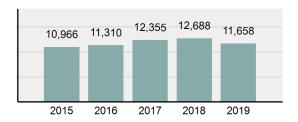
Offense Overview

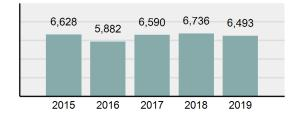
Population: 229,198 County: Canyon

•	Offense Total	11,658
•	% change from 2018	-8.12%
•	# of cleared offenses	6,095
•	Percent Cleared	52.28%
•	Group "A" Crime Rate per 100,000 population	5,086.43
•	Summary based reporting crime rate per 100,000 populated is calculated for other state crime comparisons only.	1,778.38

•	Arrest Total	6,493
•	% change from 2018	-3.61%
•	Adult Arrest total	5,937
•	Juvenile Arrest total	556
•	Arrest Rate per 100,000 population	2,832.92

## Total Offenses - 5 year trend





	Offenses		Arrests	
Group "A" Offenses	# Reported	# Cleared	Adult	Juvenile
Murder	1	1	1	0
Negligent Manslaughter	0	0	0	0
Rape	102	28	4	1
Sodomy	10	1	0	0
Sexual Assault w/Obj	44	18	6	1
Fondling	181	76	17	2
Aggravated Assault	485	371	237	4
Simple Assault	1,380	978	399	93
Intimidation	142	71	20	3
Kidnapping	25	19	17	1
Incest	0	0	0	0
Statutory Rape	6	2	0	0
Human Trafficking, Commercial Sex Acts	0	0	0	0
Human Trafficking, Involuntary Servitude	0	0	0	0
Robbery	24	12	8	0
Burglary/Breaking and Entering	626	136	110	19
Larceny/Theft Offenses	2,438	556	440	54
Motor Vehicle Theft	383	61	7	7
Arson	17	2	1	0
Destruction Of Property	991	224	59	22
Counterfeiting/Forgery	137	22	7	0
Fraud Offenses	705	64	8	1
Embezzlement	17	7	1	0
Extortion/Blackmail	3	0	0	0
Bribery	0	0	0	0
Stolen Property Offenses	63	33	21	1
Drug/Narcotic Violations	1,805	1,600	1254	136
Drug Equipment Violations	1,892	1,698	587	59
Gambling Offenses	0	0	0	0
Pornography/Obscene Material	28	9	2	2
Prostitution Offenses	13	11	12	0
Weapons Law Violations	139	94	28	12
Animal Cruelty	1	1	1	0
Total Group "A"	11,658	6,095	3,247	418

	Arrests		
Group "B" Arrests	Adult	Juvenile	
Bad Checks	4	0	
Curfew/Loitering/Vagrancy Violations	0	3	
Disorderly Conduct	304	25	
DUI	814	10	
Drunkenness	14	2	
Family Offenses, Nonviolent	195	5	
Liquor Law Violations	39	4	
Peeping Tom	0	0	
Trespass of Real Property	45	2	
All Other Offenses	1,275	87	
Total Group "B"	2,690	138	