# **Agency 2019 Crime Report**

## **SODA SPRINGS Police Department**

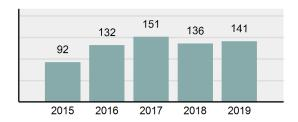
Population: 3,029 County: Caribou

•	Offense Total	141
•	% change from 2018	3.68%
•	# of cleared offenses	123
•	Percent Cleared	87.23%
•	Group "A" Crime Rate per 100,000 population	4,655.00
•	Summary based reporting crime rate per 100,000 populated is calculated for other state crime comparisons only.	957.41

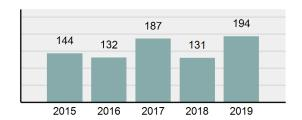
Offense Overview

•	Arrest Total	194
•	% change from 2018	48.09%
•	Adult Arrest total	172
•	Juvenile Arrest total	22
•	Arrest Rate per 100,000 population	6,404.75

### Total Offenses - 5 year trend



#### Total Arrests - 5 year trend



	Offenses		Arrests	
Group "A" Offenses	# Reported	# Cleared	Adult	Juvenile
Murder	0	0	0	0
Negligent Manslaughter	0	0	0	0
Rape	0	0	0	0
Sodomy	0	0	0	0
Sexual Assault w/Obj	1	1	1	0
Fondling	2	2	2	0
Aggravated Assault	5	5	5	0
Simple Assault	14	14	6	4
Intimidation	1	0	0	0
Kidnapping	0	0	0	0
Incest	0	0	0	0
Statutory Rape	0	0	0	0
Human Trafficking, Commercial Sex Acts	0	0	0	0
Human Trafficking, Involuntary Servitude	0	0	0	0
Robbery	1	1	1	0
Burglary/Breaking and Entering	6	4	2	0
Larceny/Theft Offenses	16	11	8	1
Motor Vehicle Theft	0	0	0	0
Arson	1	0	0	0
Destruction Of Property	15	10	3	1
Counterfeiting/Forgery	0	0	0	0
Fraud Offenses	4	1	0	0
Embezzlement	0	0	0	0
Extortion/Blackmail	0	0	0	0
Bribery	0	0	0	0
Stolen Property Offenses	1	0	1	0
Drug/Narcotic Violations	47	47	68	6
Drug Equipment Violations	24	24	0	0
Gambling Offenses	0	0	0	0
Pornography/Obscene Material	0	0	0	0
Prostitution Offenses	0	0	0	0
Weapons Law Violations	0	0	0	0
Animal Cruelty	3	3	0	0
Total Group "A"	141	123	97	12

	Arrests	
Group "B" Arrests	Adult	Juvenile
Bad Checks	0	0
Curfew/Loitering/Vagrancy Violations	0	0
Disorderly Conduct	9	0
DUI	29	1
Drunkenness	0	0
Family Offenses, Nonviolent	0	0
Liquor Law Violations	12	3
Peeping Tom	0	0
Trespass of Real Property	0	2
All Other Offenses	25	4
Total Group "B"	75	10

# **Agency 2019 Crime Report**

## **CARIBOU County Sheriff's Office**

Population: 4,073 County: Caribou

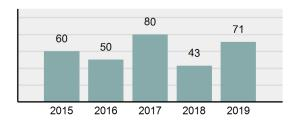
•	Offense Total	71
•	% change from 2018	65.12%
•	# of cleared offenses	42
•	Percent Cleared	59.15%
•	Group "A" Crime Rate per 100,000 population	1,743.19
•	Summary based reporting crime rate per 100,000 populated is calculated for other state crime comparisons only.	343.73

Arrest	

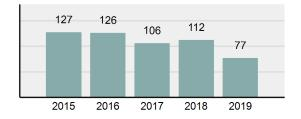
Offense Overview

•	Arrest Total	77
•	% change from 2018	-31.25%
•	Adult Arrest total	65
•	Juvenile Arrest total	12
•	Arrest Rate per 100,000 population	1,890.50

### Total Offenses - 5 year trend



#### Total Arrests - 5 year trend



	Offenses		Arrests	
Group "A" Offenses	# Reported	# Cleared	Adult	Juvenile
Murder	0	0	0	0
Negligent Manslaughter	0	0	0	0
Rape	0	0	0	0
Sodomy	0	0	0	0
Sexual Assault w/Obj	0	0	0	0
Fondling	7	5	0	2
Aggravated Assault	2	1	0	0
Simple Assault	8	8	5	3
Intimidation	0	0	0	0
Kidnapping	0	0	0	0
Incest	0	0	0	0
Statutory Rape	0	0	0	0
Human Trafficking, Commercial Sex Acts	0	0	0	0
Human Trafficking, Involuntary Servitude	0	0	0	0
Robbery	0	0	0	0
Burglary/Breaking and Entering	1	0	0	0
Larceny/Theft Offenses	8	2	1	1
Motor Vehicle Theft	3	1	0	0
Arson	0	0	0	0
Destruction Of Property	12	1	0	0
Counterfeiting/Forgery	0	0	0	0
Fraud Offenses	2	0	0	0
Embezzlement	0	0	0	0
Extortion/Blackmail	0	0	0	0
Bribery	0	0	0	0
Stolen Property Offenses	0	0	0	0
Drug/Narcotic Violations	12	10	12	0
Drug Equipment Violations	14	12	7	2
Gambling Offenses	0	0	0	0
Pornography/Obscene Material	0	0	0	0
Prostitution Offenses	0	0	0	0
Weapons Law Violations	2	2	1	0
Animal Cruelty	0	0	0	0
Total Group "A"	71	42	26	8

	Arrests	
Group "B" Arrests	Adult	Juvenile
Bad Checks	0	0
Curfew/Loitering/Vagrancy Violations	0	0
Disorderly Conduct	0	1
DUI	11	0
Drunkenness	0	0
Family Offenses, Nonviolent	0	0
Liquor Law Violations	2	0
Peeping Tom	0	0
Trespass of Real Property	0	0
All Other Offenses	26	3
Total Group "B"	39	4

# **Agency 2019 Crime Report**

## **Caribou County Total**

Offense Overview

Population: 7,102 County: Caribou

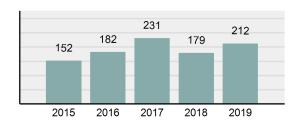
•	Offense Total	212
•	% change from 2018	18.44%
•	# of cleared offenses	165
•	Percent Cleared	77.83%
•	Group "A" Crime Rate per 100,000 population	2,985.07
•	Summary based reporting crime rate per 100,000 populated is calculated for other state crime comparisons only.	605.46

Percent Cleared	77.83%
Group "A" Crime Rate per 100,000 population	2,985.07
Summary based reporting crime rate per 100,000 populated is calculated for other state crime comparisons only.	605.46
	Group "A" Crime Rate per 100,000 population  Summary based reporting crime rate per 100,000 populated is calculated for other state crime

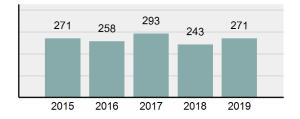
#### **Arrest Overview**

•	Arrest Total	271
•	% change from 2018	11.52%
•	Adult Arrest total	237
•	Juvenile Arrest total	34
•	Arrest Rate per 100,000 population	3,815.83

### Total Offenses - 5 year trend



#### Total Arrests - 5 year trend



	Offenses		Arrests	
Group "A" Offenses	# Reported	# Cleared	Adult	Juvenile
Murder	0	0	0	0
Negligent Manslaughter	0	0	0	0
Rape	0	0	0	0
Sodomy	0	0	0	0
Sexual Assault w/Obj	1	1	1	0
Fondling	9	7	2	2
Aggravated Assault	7	6	5	0
Simple Assault	22	22	11	7
Intimidation	1	0	0	0
Kidnapping	0	0	0	0
Incest	0	0	0	0
Statutory Rape	0	0	0	0
Human Trafficking, Commercial Sex Acts	0	0	0	0
Human Trafficking, Involuntary Servitude	0	0	0	0
Robbery	1	1	1	0
Burglary/Breaking and Entering	7	4	2	0
Larceny/Theft Offenses	24	13	9	2
Motor Vehicle Theft	3	1	0	0
Arson	1	0	0	0
Destruction Of Property	27	11	3	1
Counterfeiting/Forgery	0	0	0	0
Fraud Offenses	6	1	0	0
Embezzlement	0	0	0	0
Extortion/Blackmail	0	0	0	0
Bribery	0	0	0	0
Stolen Property Offenses	1	0	1	0
Drug/Narcotic Violations	59	57	80	6
Drug Equipment Violations	38	36	7	2
Gambling Offenses	0	0	0	0
Pornography/Obscene Material	0	0	0	0
Prostitution Offenses	0	0	0	0
Weapons Law Violations	2	2	1	0
Animal Cruelty	3	3	0	0
Total Group "A"	212	165	123	20

	Arrests	
Group "B" Arrests	Adult	Juvenile
Bad Checks	0	0
Curfew/Loitering/Vagrancy Violations	0	0
Disorderly Conduct	9	1
DUI	40	1
Drunkenness	0	0
Family Offenses, Nonviolent	0	0
Liquor Law Violations	14	3
Peeping Tom	0	0
Trespass of Real Property	0	2
All Other Offenses	51	7
Total Group "B"	114	14