Agency 2019 Crime Report

OROFINO Police Department

Offense Overview

•	Offense Total	54
•	% change from 2018	-48.08%
•	# of cleared offenses	16
•	Percent Cleared	29.63%
•	Group "A" Crime Rate per 100,000 population	1,733.55
•	Summary based reporting crime rate per 100,000 populated is calculated for other state crime comparisons only.	577.85

Arrest Overview

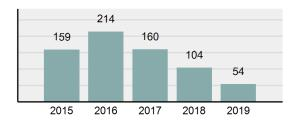
•	Arrest Total	23
•	% change from 2018	-55.77%
•	Adult Arrest total	20

3

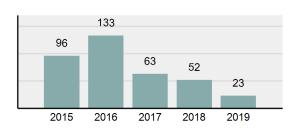
738.36

- Juvenile Arrest total •
- Arrest Rate per 100,000 population

Total Offenses - 5 year trend



Total Arrests - 5 year trend



		County:	C	learwater
	Offe		Arre	
Group "A" Offenses	# Reported	# Cleared	Adult	Juvenile
Murder			0	
Negligent Manslaughter	0	0	0	(
Rape	1	0	0	(
Sodomy	0	0	0	(
Sexual Assault w/Obj	0	0	0	(
Fondling	1	1	1	(
Aggravated Assault	4	3	2	(
Simple Assault	12	5	4	
Intimidation	4	0	0	(
Kidnapping	4	0	0	(
Incest	0	0	0	(
Statutory Rape	0	0	0	(
Human Trafficking, Commercial	0	0	0	(
Sex Acts				
Human Trafficking, Involuntary Servitude	0	0	0	
Robbery	0	0	0	(
Burglary/Breaking and Entering	2	1	0	2
Larceny/Theft Offenses	11	1	0	(
Motor Vehicle Theft	0	0	0	(
Arson	0	0	0	(
Destruction Of Property	2	0	0	(
Counterfeiting/Forgery	0	0	0	(
Fraud Offenses	0	0	0	(
Embezzlement	0	0	0	(
Extortion/Blackmail	0	0	0	(
Bribery	0	0	0	(
Stolen Property Offenses	0	0	0	
Drug/Narcotic Violations	12	5	5	(
Drug Equipment Violations	5	0	0	(
Gambling Offenses	0	0	0	(
Pornography/Obscene Material	0	0	0	(
Prostitution Offenses	0	0	0	
Weapons Law Violations	0	0	0	(
Animal Cruelty	0	0	0	(
Total Group "A"	54	16	12	;

Population:

3,115

	Arrests		
Group "B" Arrests	Adult	Juvenile	
Bad Checks	0	0	
Curfew/Loitering/Vagrancy Violations	0	0	
Disorderly Conduct	1	0	
DUI	4	0	
Drunkenness	0	0	
Family Offenses, Nonviolent	0	0	
Liquor Law Violations	0	0	
Peeping Tom	0	0	
Trespass of Real Property	0	0	
All Other Offenses	3	0	
Total Group "B"	8	0	

Г

Agency 2019 Crime Report

1,248.68

CLEARWATER County Sheriff's Office

Offense Overview

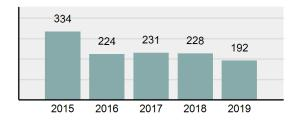
•	Offense Total	192
•	% change from 2018	-15.79%
•	# of cleared offenses	64
•	Percent Cleared	33.33%
•	Group "A" Crime Rate per 100,000 population	3,376.71
•	Summary based reporting crime rate per 100,000 populated is calculated for other state crime comparisons only.	1,231.09

Arrest Overview

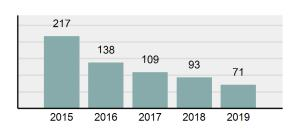
•	Arrest Total	71
•	% change from 2018	-23.66%
•	Adult Arrest total	70
•	Juvenile Arrest total	1

- Juvenile Arrest total •
- Arrest Rate per 100,000 population

Total Offenses - 5 year trend



Total Arrests - 5 year trend



	County:		Clearwater		
	Offe	nses	Arrests		
Group "A" Offenses	# Reported	# Cleared	Adult	Juvenile	
Murder	0	0	0	0	
Negligent Manslaughter	0	0	0	0	
Rape	0	0	0	0	
Sodomy	0	0	0	0	
Sexual Assault w/Obj	0	0	0	0	
Fondling	2	1	0	0	
Aggravated Assault	11	7	7	0	
Simple Assault	44	17	11	1	
Intimidation	2	0	0	0	
Kidnapping	0	0	0	0	
Incest	0	0	0	0	
Statutory Rape	1	0	0	0	
Human Trafficking, Commercial Sex Acts	0	0	0	0	
Human Trafficking, Involuntary Servitude	0	0	0	0	
Robbery	0	0	0	0	
Burglary/Breaking and Entering	18	2	3	0	
Larceny/Theft Offenses	36	5	4	0	
Motor Vehicle Theft	4	0	0	0	
Arson	1	0	0	C	
Destruction Of Property	15	3	0	C	
Counterfeiting/Forgery	1	1	1	0	
Fraud Offenses	3	0	0	0	
Embezzlement	0	0	0	0	
Extortion/Blackmail	0	0	0	0	
Bribery	0	0	0	0	
Stolen Property Offenses	1	1	0	0	
Drug/Narcotic Violations	33	19	17	0	
Drug Equipment Violations	20	8	1	0	
Gambling Offenses	0	0	0	0	
Pornography/Obscene Material	0	0	0	0	
Prostitution Offenses	0	0	0	0	
Weapons Law Violations	0	0	0	0	
Animal Cruelty	0	0	0	0	
Total Group "A"	192	64	44	1	

Population:

County:

5,686

Clearwater

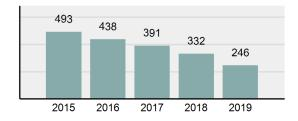
	Arrests		
Group "B" Arrests	Adult	Juvenile	
Bad Checks	0	0	
Curfew/Loitering/Vagrancy Violations	0	0	
Disorderly Conduct	2	0	
DUI	16	0	
Drunkenness	1	0	
Family Offenses, Nonviolent	0	0	
Liquor Law Violations	0	0	
Peeping Tom	0	0	
Trespass of Real Property	2	0	
All Other Offenses	5	0	
Total Group "B"	26	0	

Agency 2019 Crime Report

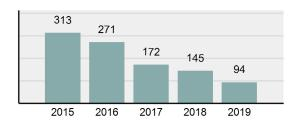
Clearwater County Total

Clearwater County Total				Population:		8,801
				County:	-	learwater
Offense Overview			Offer		Arre	
Offense Total	246		# Reported		Adult	Juvenile
• % change from 2018	-25.9%	Murder	0	0	0	0
-		Negligent Manslaughter	0	0	0	0
# of cleared offenses	80	Rape	1	0	0	0
Percent Cleared	32.52%	Sodomy	0	0	0	0
Group "A" Crime Rate per	2,795.14	Sexual Assault w/Obj	0	0	0	0
100,000 population		Fondling	3	2	1	0
Summary based reporting	999.89	Aggravated Assault	15	10	9	0
crime rate per 100,000		Simple Assault	56	22	15	2
populated is calculated for		Intimidation	6	0	0	0
other state crime comparisons only.		Kidnapping	0	0	0	0
		Incest	0	0	0	0
Arrest Overview		Statutory Rape	1	0	0	0
Arrest Overview		Human Trafficking, Commercial	0	0	0	0
Arrest Total	94	Sex Acts				
% change from 2018	-35.17%	Human Trafficking, Involuntary Servitude	0	0	0	0
Adult Arrest total	90	Robbery	0	0	0	0
Juvenile Arrest total	4	Burglary/Breaking and Entering	20	3	3	2
Arrest Rate per 100,000	1,068.06	Larceny/Theft Offenses	47	6	4	0
population	·	Motor Vehicle Theft	4	0	0	0
		Arson	1	0	0	0
		Destruction Of Property	17	3	0	0
		Counterfeiting/Forgery	1	1	1	0
		Fraud Offenses	3	0	0	0
		Embezzlement	0	0	0	0
		Extortion/Blackmail	0	0	0	0
		Bribery	0	0	0	0
		Stolen Property Offenses	1	1	0	0
T () O () F ()		Drug/Narcotic Violations	45	24	22	0

Total Offenses - 5 year trend



Total Arrests - 5 year trend



Extortion/Blackmall	L C	0		0	0
Bribery	C	0		0	0
Stolen Property Offenses	1	1		0	0
Drug/Narcotic Violations	45	24		22	0
Drug Equipment Violations	25	8		1	0
Gambling Offenses	C	0		0	0
Pornography/Obscene Material	C	0		0	0
Prostitution Offenses	C	0		0	0
Weapons Law Violations	C	0		0	0
Animal Cruelty	C	0		0	0
Total Group "A"	246	80		56	4
	Г		Arre	ests	
Group "B" Arrests	F	Adult	Arre		ivenile
Group "B" Arrests Bad Checks		Adult	Arre 0		ivenile 0
· · ·	tions	Adult			
Bad Checks	tions	Adult	0		0
Bad Checks Curfew/Loitering/Vagrancy Viola	tions	Adult	0		0
Bad Checks Curfew/Loitering/Vagrancy Viola Disorderly Conduct	tions	Adult	0 0 3		0
Bad Checks Curfew/Loitering/Vagrancy Viola Disorderly Conduct DUI	tions	Adult	0 0 3 20		0 0 0 0
Bad Checks Curfew/Loitering/Vagrancy Viola Disorderly Conduct DUI Drunkenness	tions	Adult	0 0 3 20 1		0 0 0 0
Bad Checks Curfew/Loitering/Vagrancy Viola Disorderly Conduct DUI Drunkenness Family Offenses, Nonviolent	tions	Adult	0 0 3 20 1 0		0 0 0 0

All Other Offenses

Total Group "B"