**ASHTON Police Department** 

•	Offense Total	34
•	% change from 2018	<b>-26.09%</b>
•	# of cleared offenses	16
•	Percent Cleared	47.06%
•	Group "A" Crime Rate per 100,000 population	3,231.94
•	Summary based reporting crime rate per 100,000 populated is calculated for other state crime comparisons only.	1,520.91
rest	Overview	

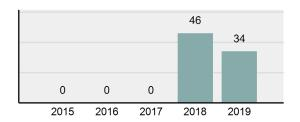
#### Arr

•	Arrest Total	16
•	% change from 2018	-40.74%
•	Adult Arrest total	12
•	Juvenile Arrest total	4

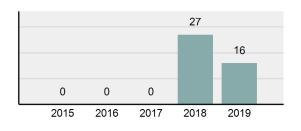
1,520.91

- Juvenile Arrest total •
- Arrest Rate per 100,000 population

## Total Offenses - 5 year trend



### Total Arrests - 5 year trend



	County: Free			Fremont
			Arrests	
Group "A" Offenses	Offenses # Reported # Cleared		Adult	Juvenile
Murder	# Reported	# Cleared	Addit 0	0
Negligent Manslaughter	0	0	0	0
Rape	1	1	1	0
Sodomy	0	0	0	0
Sexual Assault w/Obj	0	0	0	0
Fondling	0	0	0	0
Aggravated Assault	5	5	0	0
Simple Assault	4	0	0	0
Intimidation	0	0	0	0
Kidnapping	0	0	0	0
Incest	0	0	0	0
Statutory Rape	0	0	0	0
Human Trafficking, Commercial Sex Acts	0	0	0	0
Human Trafficking, Involuntary Servitude	0	0	0	0
Robbery	0	0	0	0
Burglary/Breaking and Entering	1	0	0	0
Larceny/Theft Offenses	9	3	2	0
Motor Vehicle Theft	0	0	0	0
Arson	0	0	0	0
Destruction Of Property	7	3	0	4
Counterfeiting/Forgery	0	0	0	0
Fraud Offenses	3	0	0	0
Embezzlement	1	1	0	0
Extortion/Blackmail	0	0	0	0
Bribery	0	0	0	0
Stolen Property Offenses	0	0	0	0
Drug/Narcotic Violations	2	2	2	0
Drug Equipment Violations	1	1	1	0
Gambling Offenses	0	0	0	0
Pornography/Obscene Material	0	0	0	0
Prostitution Offenses	0	0	0	0
Weapons Law Violations	0	0	0	0
Animal Cruelty	0	0	0	0
Total Group "A"	34	16	6	4

Population:

1,052

	Arrests		
Group "B" Arrests	Adult	Juvenile	
Bad Checks	0	0	
Curfew/Loitering/Vagrancy Violations	0	0	
Disorderly Conduct	0	0	
DUI	0	0	
Drunkenness	1	0	
Family Offenses, Nonviolent	0	0	
Liquor Law Violations	0	0	
Peeping Tom	0	0	
Trespass of Real Property	1	0	
All Other Offenses	4	0	
Total Group "B"	6	0	

ST. ANTHONY Police Department

### **Offense Overview**

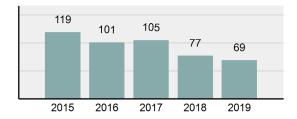
•	Offense Total	69
•	% change from 2018	-10.39%
•	# of cleared offenses	28
•	Percent Cleared	40.58%
•	Group "A" Crime Rate per 100,000 population	1,931.69
•	Summary based reporting crime rate per 100,000 populated is calculated for other state crime comparisons only.	867.86
	<u> </u>	

### **Arrest Overview**

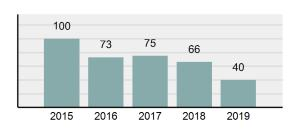
•	Arrest Total	40
•	% change from 2018	-39.39%
•	Adult Arrest total	37
•	Juvenile Arrest total	3

Arrest Rate per 100,000 1,119.82 • population

### Total Offenses - 5 year trend



#### Total Arrests - 5 year trend



	County: Fremo			Fremont
	Offenses		Arrests	
Group "A" Offenses	# Reported	# Cleared	Adult	Juvenile
Murder	0	0	0	0
Negligent Manslaughter	0	0	0	0
Rape	1	1	0	0
Sodomy	0	0	0	0
Sexual Assault w/Obj	1	0	0	0
Fondling	1	0	0	0
Aggravated Assault	3	2	2	0
Simple Assault	13	8	5	0
Intimidation	0	0	0	0
Kidnapping	0	0	0	0
Incest	0	0	0	0
Statutory Rape	0	0	0	0
Human Trafficking, Commercial Sex Acts	0	0	0	0
Human Trafficking, Involuntary Servitude	0	0	0	0
Robbery	0	0	0	0
Burglary/Breaking and Entering	4	2	2	0
Larceny/Theft Offenses	23	10	5	0
Motor Vehicle Theft	0	0	0	0
Arson	0	0	0	0
Destruction Of Property	13	1	0	1
Counterfeiting/Forgery	1	0	0	0
Fraud Offenses	3	0	0	0
Embezzlement	0	0	0	0
Extortion/Blackmail	0	0	0	0
Bribery	0	0	0	0
Stolen Property Offenses	1	1	0	0
Drug/Narcotic Violations	2	2	0	0
Drug Equipment Violations	3	1	1	0
Gambling Offenses	0	0	0	0
Pornography/Obscene Material	0	0	0	0
Prostitution Offenses	0	0	0	0
Weapons Law Violations	0	0	0	0
Animal Cruelty	0	0	0	0
Total Group "A"	69	28	15	1

Population:

3,572

	Arrests		
Group "B" Arrests	Adult	Juvenile	
Bad Checks	0	0	
Curfew/Loitering/Vagrancy Violations	0	0	
Disorderly Conduct	0	0	
DUI	3	0	
Drunkenness	2	0	
Family Offenses, Nonviolent	0	0	
Liquor Law Violations	3	0	
Peeping Tom	0	0	
Trespass of Real Property	2	0	
All Other Offenses	12	2	
Total Group "B"	22	2	

Г

# FREMONT County Sheriff's Office

#### **Offense Overview**

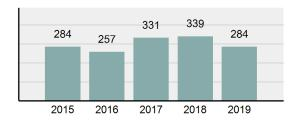
•	Offense Total	284
•	% change from 2018	-16.22%
•	# of cleared offenses	208
•	Percent Cleared	73.24%
•	Group "A" Crime Rate per 100,000 population	3,303.86
•	Summary based reporting crime rate per 100,000 populated is calculated for other state crime comparisons only.	570.03

#### **Arrest Overview**

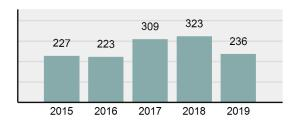
•	Arrest Total	236
•	% change from 2018	-26.93%
•	Adult Arrest total	209
•	Juvenile Arrest total	27

Arrest Rate per 100,000 2,745.46 • population

### Total Offenses - 5 year trend



Total Arrests - 5 year trend



	County:		Fremont	
	Offenses		Arrests	
Group "A" Offenses	# Reported	# Cleared	Adult	Juvenile
Murder	0	0	0	0
Negligent Manslaughter	0	0	0	0
Rape	1	0	0	0
Sodomy	0	0	0	0
Sexual Assault w/Obj	1	1	0	1
Fondling	14	14	3	3
Aggravated Assault	1	1	1	0
Simple Assault	55	52	21	2
Intimidation	0	0	0	0
Kidnapping	0	0	0	0
Incest	0	0	0	0
Statutory Rape	0	0	0	0
Human Trafficking, Commercial Sex Acts	0	0	0	0
Human Trafficking, Involuntary Servitude	0	0	0	0
Robbery	0	0	0	0
Burglary/Breaking and Entering	6	2	0	1
Larceny/Theft Offenses	37	14	3	3
Motor Vehicle Theft	4	1	0	0
Arson	0	0	0	0
Destruction Of Property	26	8	1	2
Counterfeiting/Forgery	1	0	0	0
Fraud Offenses	15	2	1	0
Embezzlement	0	0	0	0
Extortion/Blackmail	0	0	0	0
Bribery	0	0	0	0
Stolen Property Offenses	1	1	0	0
Drug/Narcotic Violations	60	56	56	3
Drug Equipment Violations	59	53	15	3
Gambling Offenses	0	0	0	0
Pornography/Obscene Material	0	0	0	0
Prostitution Offenses	0	0	0	0
Weapons Law Violations	3	3	1	2
Animal Cruelty	0	0	0	0
Total Group "A"	284	208	102	20

Population:

8,596

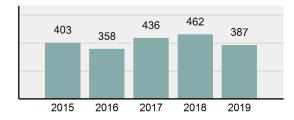
	Arrests		
Group "B" Arrests	Adult	Juvenile	
Bad Checks	0	0	
Curfew/Loitering/Vagrancy Violations	0	0	
Disorderly Conduct	0	0	
DUI	36	0	
Drunkenness	2	0	
Family Offenses, Nonviolent	0	0	
Liquor Law Violations	7	0	
Peeping Tom	9	0	
Trespass of Real Property	3	5	
All Other Offenses	50	2	
Total Group "B"	107	7	

Г

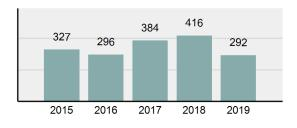
# Fremont County Total

Fremont County Total			(	County:		Frer
Offense Overview			Offe	nses	Arre	ests
	387	Group "A" Offenses	# Reported	# Cleared	Adult	Juv
Offense Total		Murder	0	0	0	
% change from 2018	-16.23%	Negligent Manslaughter	0	0	0	
# of cleared offenses	252	Rape	3	2	1	
Percent Cleared	65.12%	Sodomy	0	0	0	
Group "A" Crime Rate per	2,927.38	Sexual Assault w/Obj	2	1	0	
100,000 population		Fondling	15	14	3	
Summary based reporting	726.17	Aggravated Assault	9	8	3	
crime rate per 100,000		Simple Assault	72	60	26	
populated is calculated for other state crime		Intimidation	0	0	0	
comparisons only.		Kidnapping	0	0	0	
		Incest	0	0	0	
Arrest Overview	Statutory Rape	0	0	0		
Arrest Total	292	Human Trafficking, Commercial Sex Acts	0	0	0	
% change from 2018	<b>-29.</b> 81%	Human Trafficking, Involuntary Servitude	0	0	0	
Adult Arrest total	258	Robbery	0	0	0	
Juvenile Arrest total	34	Burglary/Breaking and Entering	11	4	2	
Arrest Rate per 100,000	2,208.77	Larceny/Theft Offenses	69	27	10	
population		Motor Vehicle Theft	4	1	0	
		Arson	0	0	0	
		Destruction Of Property	46	12	1	

## Total Offenses - 5 year trend



Total Arrests - 5 year trend



Arrests				
Total Group "A"	387	252	123	25
Animal Cruelty	0	0	0	0
Weapons Law Violations	3	3	1	2
Prostitution Offenses	0	0	0	0
Pornography/Obscene Material	0	0	0	0
Gambling Offenses	0	0	0	0
Drug Equipment Violations	63	55	17	3
Drug/Narcotic Violations	64	60	58	3
Stolen Property Offenses	2	2	0	0
Bribery	0	0	0	0
Extortion/Blackmail	0	0	0	0
Embezzlement	1	1	0	0
Fraud Offenses	21	2	1	0
Counterfeiting/Forgery	2	0	0	0
Destruction Of Property	46	12	1	7
Arson	0	0	0	0
Motor Vehicle Theft	4	1	0	0
Larceny/Theft Offenses	69	27	10	3
Burglary/Breaking and Entering	11	4	2	1
Servitude Robbery	0	0	0	0
Sex Acts Human Trafficking, Involuntary	0	0	0	0
Human Trafficking, Commercial	0	0	0	0
Statutory Rape	0	0	0	0
Kidnapping Incest	0	0	0	0
	0	0	0	0
Simple Assault	72	60	26	2
Aggravated Assault	9	8	3	0
Fondling	15	14	3	3
Sexual Assault w/Obj	2	1	0	1
Sodomy	0	0	0	0
. up o	, s	-	·	Ŭ

Population:

13,220

Fremont

Juvenile

0

0

0

	Arrests		
Group "B" Arrests	Adult	Juvenile	
Bad Checks	0	0	
Curfew/Loitering/Vagrancy Violations	0	0	
Disorderly Conduct	0	0	
DUI	39	0	
Drunkenness	5	0	
Family Offenses, Nonviolent	0	0	
Liquor Law Violations	10	0	
Peeping Tom	9	0	
Trespass of Real Property	6	5	
All Other Offenses	66	4	
Total Group "B"	135	9	